FC 4-740-02N 1 April 2014

FACILITIES CRITERIA (FC)

NAVY AND MARINE CORPS FITNESS CENTERS



APPROVED FOR PUBLIC RELEASE; DISTRIBUTION UNLIMITED

FACILITIES CRITERIA

NAVY AND MARINE CORPS FITNESS CENTERS

Any copyrighted material included in this FC is identified at its point of use. Use of the copyrighted material apart from this FC must have the permission of the copyright holder.

U.S. ARMY CORPS OF ENGINEERS

NAVAL FACILITIES ENGINEERING COMMAND (Preparing Activity)

AIR FORCE CIVIL ENGINEER CENTER

Record of Changes (changes are indicated by \1\... /1/)

Change No.	Date	Location

This FC supersedes FC 4-740-02N, dated 1 May 2013.

FOREWORD

Facilities Criteria (FC) provide functional requirements (i.e., defined by users and operational needs of a particular facility type) for specific DoD Component(s), and are intended for use with unified technical requirements published in DoD Unified Facilities Criteria (UFC). FC are applicable only to the DoD Component(s) indicated in the title, and do not represent unified DoD requirements. Differences in functional requirements between DoD Components may exist due to differences in policies and operational needs.

All construction outside of the United States is also governed by Status of Forces Agreements (SOFA), Host Nation Funded Construction Agreements (HNFA), and in some instances, Bilateral Infrastructure Agreements (BIA.) Therefore, the acquisition team must ensure compliance with the most stringent of the UFC (replace w/ FC), the SOFA, the HNFA, and the BIA, as applicable.

Because FC are coordinated with unified DoD technical requirements, they form an element of the DoD UFC system applicable to specific facility types. The UFC system is prescribed by MIL-STD 3007 and provides planning, design, construction, sustainment, restoration, and modernization criteria, and applicable to the Military Departments, Defense Agencies, and the DoD Field Activities. The UFC System also includes technical requirements and functional requirements for specific facility types, both published as UFC documents and FC documents.

FC are living documents and will be periodically reviewed, updated, and made available to users as part of the Services' responsibility for providing criteria for military construction. Headquarters, U.S. Army Corps of Engineers (HQUSACE), Naval Facilities Engineering Command (NAVFAC), and the Air Force Civil Engineer Center (AFCEC) are responsible for administration of the UFC system. Defense agencies should contact the preparing service for document interpretation and improvements. Technical content is the responsibility of the cognizant DoD working group. Recommended changes with supporting rationale should be sent to the respective service proponent office by the following electronic form: <u>Criteria Change Request</u>. The form is also accessible from the Internet site listed below.

FC are effective upon issuance and are distributed only in electronic media from the following source:

Whole Building Design Guide web site <u>http://dod.wbdg.org/</u>.

Refer to UFC 1-200-01, *General Building Requirements*, for implementation of new issuances on projects.

AUTHORIZED BY:

JE 2 M

JOSEPH E. GOTT, P.E. Chief Engineer Naval Facilities Engineering Command

FACILITIES CRITERIA (FC) NEW SUMMARY SHEET

Document: FC 4-740-02N, Navy and Marine Corps Fitness Centers dated 1 March 2014

Superseding: UFC 4-740-02N, Navy and Marine Corps Fitness Centers dated 1 May 2013.

Description of Changes: This FC incorporates revisions to building requirements from Navy and Marine Corps Fitness Centers program management and technical personnel. Revisions were made to ensure efficient operation of fitness centers, as well as efficiency and durability of building systems and features. Criteria references were also updated to the latest versions.

Reasons for Document: This FC contains the criteria for determining the appropriate size of a Fitness Center based on base population. It also provides non-Government standard resources that provide guidance in the design of Fitness Centers.

This document also contains requirements for Fitness Center facilities that are specifically designated as austere by CNIC. The requirements are located in Appendix E of this document.

Impact: Cost impacts are negligible.

Non-unification Issues: The following are issues that remain non-unified and the reasoning for each:

Navy and **Marine Corps** (MC) have differing fitness programs and fitness metrics. There are differences noted in this document that are attributed to the fitness program specifics. Most of the programmatic differences are indicated in the text of this document or on the Functional Program Tables. These differences are a part of either the **Navy** or **Marine Corps** fitness program and listed as optional or not required by other Service. Where **Navy** or **Marine Corps** dictate program differences, it is indicated within this document.

TABLE OF CONTENTS

CHAPTER 1		1
1-1	SCOPE OF DOCUMENT	1
1-2	APPLICABILITY	1
1-3	SERVICE CONTACTS.	1
1-3.1	Navy Involvement and Contacts.	1
1-3.2	Marine Corps Involvement and Contacts.	1
1-4	USERS OF FACILITY.	2
1-5	RELATED DOCUMENTS.	
1-6	GENERAL BUILDING REQUIREMENTS.	2
1-7	AUSTERE FITNESS CENTERS.	2
1-8	REFERENCES.	
1-9	GLOSSARY	
CHAPTER 2	2 PLANNING AND LAYOUT	5
2-1	SCOPE OF FACILITY.	
2-2	PROGRAM AREAS	5
2-2.1	Fitness Program, Administrative Areas, and Building Support	5
2-2.2	Health Promotion Areas	9
2-3	SIZE DETERMINANTS.	
2-3.1	Navy	10
2-3.2	Marine Corps	10
2-4	SPACE PROGRAM	
2-4.1	Space Tabulation	11
2-4.2	Interactive Planning Spreadsheet.	
2-5	LOCATION DETERMINANTS	
2-5.1	Access	
2-5.2	Related Facilities.	
2-5.3	Cost.	
2-5.4	Expansion	
2-6	LAYOUT AND ADJACENCIES	
2-6.1	Basic Facility	
2-6.2	Facility to Accommodate a Pool	
2-7	SPACE ASSESSMENT.	

2-8	ALTERATIONS TO EXISTING FACILITIES.	15
2-8.1	Regulatory Authorities	15
2-8.2	Other Considerations	
CHAPTER	R 3 GENERAL DESIGN CRITERIA	17
3-1	GENERAL	17
3-1.1	Authorized Building Program.	
3-1.2	Accessibility	
3-2	SUSTAINABILITY.	
3-3	STRUCTURE	
3-4	ARCHITECTURE.	
3-4.1	Entrances/Exits	
3-4.2	Interior Design	
3-4.3	Acoustics.	
3-5	SERVICES	
3-5.1	Plumbing	
3-5.2	Heating, Ventilating, and Air Conditioning (HVAC)	
3-5.3	Fire Protection and Life Safety	
3-5.4	Electrical	21
3-6	FURNISHINGS AND EQUIPMENT.	
3-7	SITE DESIGN AND ORGANIZATION	
3-7.1	Landscaping	
3-7.2	Parking and Access Drives.	
3-7.3	Service Drive.	
CHAPTER	R 4 SPECIFIC DESIGN CRITERIA	25
4-1	INTRODUCTION	25
4-2	HEALTH PROMOTION SPACES.	76
CHAPTER	R 5 ACTIVITY FIELDS	81
5-1	INTRODUCTION AND PLANNING ISSUES	
5-1.1	Related Activity Areas	81
5-1.2	Shared Efficiencies	81
5-2	PROGRAM AREAS	81
5-3	SPACE PROGRAM	83
5-4	LOCATION DETERMINANTS	

5-5	LAYOUT AND ADJACENCIES	
5-5.1	Support Building	
5-5.2	Multipurpose Field and Site.	85
5-5.3	Space Assessment	85
5-6	GENERAL DESIGN CRITERIA	85
5-6.1	Accessibility	
5-6.2	Exterior Lighting	
5-7	SITE DESIGN.	
5-8	SPECIFIC DESIGN CRITERIA	
	X A REFERENCES	
APPEND	X B SPACE PROGRAM	
B-1		· · · · · · · · · · · · · · · · · · ·
B-2		
APPEND	X C HITT CENTER	
C-1	HITT CENTER LAYOUT.	
C-2		
APPEND	X D GLOSSARY	
APPEND	X E AUSTERE FITNESS CENTERS	
E-1	PURPOSE	
E-2	DEFINITION AND SCOPE.	
E-3	APPLICABILITY	
E-4	MODIFICATIONS.	

FIGURES

MODIFICATIONS.	121
FIGURES	
Basic Facility Functional Relationship Diagram	14
Facility to Accommodate a Pool Functional Relationship Diagram	15
Activity Field Space Program	83
Support Building Functional Relationship Diagram	84
Multipurpose Field and Site Functional Relationship Diagram	85
Space Program Standards	106
Sample Interactive Worksheet for a Navy Fitness Center	108
2 Sample Interactive Worksheet for a Marine Corps Fitness Center	113
	FIGURES Basic Facility Functional Relationship Diagram Facility to Accommodate a Pool Functional Relationship Diagram Activity Field Space Program Support Building Functional Relationship Diagram Multipurpose Field and Site Functional Relationship Diagram Space Program Standards Sample Interactive Worksheet for a Navy Fitness Center

TABLES

Table 2-1 Functional Program Areas	
Table 2-2 Health Promotion Areas – Marine Corps Only	10
Table 4-1 Entry/Lobby and Waiting/Display	
Table 4-2 Control Counter/Equipment Issue/Storage	27
Table 4-3 Retail/Vending/Food and Beverage Sales.	
Table 4-4 Public Toilets	
Table 4-5 Janitor's Closet	
Table 4-6 Administrative Offices	32
Table 4-7 Classroom	33
Table 4-8 Copy/Work/Break Room	34
Table 4-9 Gymnasium/Basketball/Volleyball Courts	
Table 4-10 Gymnasium Storage/Support	
Table 4-11 Unit PT/Group Exercise Room	39
Table 4-12 Fitness Area	
Table 4-13 Fitness Assessment Room	44
Table 4-14 Rock Climbing	45
Table 4-15 Racquetball Courts	
Table 4-16 Men's and Women's Lockers/Dressing	49
Table 4-17 Men's and Women's Toilets	51
Table 4-18 Men's and Women's Showers	53
Table 4-19 Sauna	
Table 4-20 Convertible Locker Space	
Table 4-21 Laundry.	
Table 4-22 Receiving and Equipment Repair/Storage.	
Table 4-23 Indoor Track	
Table 4-24 Massage Room	63
Table 4-25 Family Changing Room/Family Locker Room	64
Table 4-26 Parent/Child Area	
Table 4-27 Functional Fitness	
Table 4-28 Auxiliary Gymnasium	
Table 4-29 High Intensity Tactical Training (HITT) Center	
Table 4-30 Indoor Cycling	
Table 4-31 Health Promotion Demonstration Kitchen	
Table 4-32 Health Promotion Administrative Area	
Table 4-33 Health Promotion Classroom/Training Room	
Table 4-34 Health Promotion Resource Room/Computer Lab	
Table 4-35 Health Promotion Storage/Support	
Table 5-1 Multipurpose Field Functional Program Areas	
Table 5-2 Concessions	
Table 5-3 Covered Public Space	
Table 5-4 Men's and Women's Toilets	
Table 5-5 Maintenance Bay	
Table 5-6 Announcer's Booth/Press Box	
Table 5-7 Dry Goods and Sports Activity Storage	
Table 5-8 Multi-purpose Field and Track	
Table 5-9 Softball Field	

FC 4-740-02N 1 April 2014

able E-1 Austere Functional Program Areas1	28
able E-2 Austere Interior Finishes1	31
able E-3 Austere Entry1	34
able E-4 Austere Control Counter/Equipment Issue/Storage1	35
able E-5 Austere Public Toilets1	37
able E-6 Austere Janitor's Closet1	38
able E-7 Austere Administrative Office1	39
able E-8 Austere Classrooms1	40
able E-9 Austere Copy/Work Room1	41
able E-10 Austere Gymnasium/Basketball/Volleyball Courts	
able E-11 Austere Gymnasium Storage/Support1	44
able E-12 Austere Unit PT/Group Exercise Room1	45
able E-13 Austere Fitness Area 1	47
able E-14 Austere Men's and Women's Lockers/Dressing	49
able E-15 Austere Men's and Women's Toilets	
able E-16 Austere Men's and Women's Showers1	52
able E-17 Austere Laundry1	53

This Page Intentionally Left Blank

CHAPTER 1 INTRODUCTION

1-1 SCOPE OF DOCUMENT.

This FC provides minimum requirements for evaluating, planning, programming, and designing Navy and MC Fitness Centers. The information in this FC applies to the design of all new construction projects, to include additions, alterations, and renovation projects in the continental United States (CONUS) and outside the continental United States (OCONUS). It also applies to the procurement of design-build services for the above-noted projects. This FC is not intended as a substitution for thorough review by individual Program Managers and Operations Staff.

1-2 APPLICABILITY.

This FC applies to all military service elements and contractors involved in the planning, design, and construction of Navy and Marine Corps Fitness Centers.

Programmatic differences are indicated throughout this FC document that are a part of either the Navy or Marine Corps fitness program and listed as optional or not required by the other Service. Comply with the Agency requirements that apply to the project.

1-3 SERVICE CONTACTS.

Prior to project development, confirm the acquisition methodology and coordinate the design team composition and facility requirements with the following Service contacts.

1-3.1 Navy Involvement and Contacts.

The Program Managers and Headquarters contacts listed below must be involved in the DD 1391 development process. The Navy will designate a design team member to be involved with the building plans prior to final approval and must be included in all design phase meetings and the initial construction meeting. Navy Fitness Center contacts are as follows

- CNIC Fitness, Sports and Deployed Forces Support (N921), Washington, DC
- CNIC (N944), Fleet & Family Readiness, Millington, TN

1-3.2 Marine Corps Involvement and Contacts.

Semper Fit Directors must provide HQMC Semper Fit with copies of DD 1391 facility plans for a complete review of the project scope and building plans of all projects prior to final approval and must be included in the initial construction meeting and phase meetings at 10%, 30%, 65%, and 95% completion. Marine Corps contacts are as follows:

• HQMC, Semper Fit and Exchange Services Division, Quantico, VA.

1-4 USERS OF FACILITY.

The facility users are as follows:

- Active duty military, retired military personnel and their family members; and
- DoD civilians and others as authorized.

1-5 RELATED DOCUMENTS.

The Department of Defense (DoD) Memorandum dated 25 January 1999 requires the use of The American College of Sports Medicine's *Health/Fitness Facility Standards and Guidelines* for fitness and sports standards.

Also refer to the following related documents:

Navy:

- UFC 2-000-05N (P-80), Facility Planning Criteria for Navy/Marine Corps Shore Installations.
- Navy Fitness Program, Standards and Metrics.

Marine Corps:

- UFC 2-000-05N (P-80), Facility Planning Criteria for Navy/Marine Corps Shore Installations.
- MCO 1700.29, Semper Fit Fitness and Health Promotion Policy.

1-6 GENERAL BUILDING REQUIREMENTS.

Comply with UFC 1-200-01, *General Building Requirements*. UFC 1-200-01 provides applicability of model building codes and government unique criteria for typical design disciplines and building systems, as well as for accessibility, antiterrorism, security, high performance and sustainability requirements, and safety. Use this FC in addition to UFC 1-200-01 and the UFCs and government criteria referenced therein.

1-7 AUSTERE FITNESS CENTERS.

Appendix E of this FC contains requirements for Fitness Centers that are specifically designated as "austere". Austere construction is intended for facilities in locations determined by CNIC and approved by OPNAV to be eligible for austere construction. The austere standards are intended to be applied flexibly and in varying degrees to all facilities at locations designated as austere. Flexibility is allowed to ensure the criteria are appropriate for individual austere locations.

1-8 REFERENCES.

Appendix A contains a list of references used in this document. The publication date of the code or standard is not included in this document. In general, the latest available issuance of the reference is used.

1-9 GLOSSARY.

Appendix D contains acronyms and abbreviations.

This Page Intentionally Left Blank

CHAPTER 2 PLANNING AND LAYOUT

2-1 SCOPE OF FACILITY.

The Fitness Center comprises the fitness program spaces, the administrative area, and building support.

Within the fitness programs there are core functional program areas and optional functional program areas. All functional program areas are described in Tables 2-1 and in the paragraph below entitled "Program Areas". All of these spaces are described in greater detail in Chapters 2 and 4. Additionally, due to the numerous possible variations of Fitness Center programs, an interactive space programming tool has been developed to help users calculate a baseline space program for a new Fitness Center. This tool is described in Chapter 2, "Space Program".

A Fitness Center may be combined with a natatorium or outdoor athletic fields; however, the natatorium and fields have different Category Codes and may be programmed separately or as part of a Fitness Center Complex. Chapter 5 of this document includes requirements for Multipurpose Fields and Softball Fields. Requirements for natatoriums and other types of athletic fields are not included in this document.

2-2 PROGRAM AREAS.

2-2.1 Fitness Program, Administrative Areas, and Building Support.

Table 2-1 lists the core and optional areas for the fitness program, administrative areas, and building support. These are the traditional functions of a Fitness Center. They provide facilities and support services to meet the general fitness, skill development, training, and sports needs of all authorized users. This table identifies functional areas; when programming a facility consider other areas such as circulation/corridors, exterior wall cavities, and Mechanical/Electrical/Communication rooms to determine gross areas of the building – see UFC 3-101-01, *Architecture*, for methods to calculate gross building area. Service specific spaces are identified with an asterisk " * ".

Functional Program Area	Description/ Requirements
Lobby/Reception	
Entry lobby and waiting/display	Entry space in front of control counter and/or vestibule. Combined with a waiting area with seating and display space. Space includes a public telephone.
Control counter/equipment issue storage	Sign-in and small gear issue. Provides visual control via line of sight (LOS) to, at minimum, the entry, free weights, and locker room entrance. Visual control over other key areas must be accommodated via LOS or CCTV. Provides area to hold gear for issue (i.e., towels, balls, and racquets).
Retail/vending/food & beverage sales	 Food and beverage sales may be combined with gear issue (refrigerator); may be self-serve (vending). Option for a retail area for clothes, sports equipment. Option for an expanded, separate juice counter in lobby space. May be contract space.
Public restrooms	Restrooms used primarily by visitors, spectators, and persons not using the locker and shower rooms. Sizing is tied to gym capacity.
Janitor's closet	Space used by custodial staff, with mop sink and storage space.
Administrative	
Director's office	Private office.
Program managers' offices	Private offices for Marine Corps or workstations for Navy .
Administrative/Support Staff	Workstations.
Classroom	Space used for conducting training and large meetings. Classroom sized for 25 persons (750 SF [69.7 SM]) for small facilities, 50 persons (1,500 SF [139.4 SM]) for medium and large, and 75 persons (2,250 SF [209 SM]) for extra large and jumbo facilities.
Copy/work/break room	Copier, layout space, storage, small staff break area.
Gymnasium	
Basketball/volleyball court(s)	NCAA-size court(s).
Spectator seating	Minimum of 200 seats, more as required and with additional courts.
Storage/support	Storage area with access to both the gym and to the outside if adjacent intramural fields are present.

Table 2-1 Functional Program Areas

Group exercise room	One large subdivideable room with partitions (for classes and/or unit/command fitness training).
Storage/support	Storage area with access to Unit PT/group exercise room.
Fitness Spaces	
Stretching/warm-up/cool-down	
Free/plate-loaded weights	Usually one open space; may use floor finishes to
Selectorized (machine) weights	 separate subspaces; may use alcoves; may use balconies/mezzanines.
Cardiovascular (cardio) equipment	baiconies/mezzanines.
Fitness program manager's office	Private office adjacent to fitness assessment roor and fitness spaces. May include fitness testing equipment. Marine Corps requires fitness testing equipment.
Fitness assessment room	Private office with desk, computer, and chairs for staff to meet with customer adjacent to fitness spaces. Includes fitness testing equipment.
Indoor Track	Optional. Navy and Marine Corps determine permissibility by center size and climate.
Structured Activities	
Structured activity space	Can be used as needed, i.e., for climbing wall, indoor cycling, volleyball, martial arts/boxing, other structured activity, or rolled into other functional areas as needed. Marine Corps only spaces include Auxiliary Gym and High Intensity Tactical Training (HITT).
Racquetball courts	Designed and specified to meet U.S. Racquetball Association Rules.
Spectator area/officiating	Optional for Marine Corps . Not supported by Navy , unless identified as regional facility by CNIC.
Functional Fitness	 Functional fitness implies performing exercise in an optimal way, to achieve certain goals that allow improved performance of regular activities outside the gym. Typical equipment in the Functional Fitness area includes A-frames used for various exercises with bands (similar to TRX Suspension Trainer), individual weight stations, and various kettle balls and other equipment. For Navy, this space may be included as part of the programmed space allotted for "Structured Activities". The Marine Corps' Functional Fitness
Auxiliary Gym*	 space is the HITT Center as defined below. Marine Corps only space. This space is used for sports competitions such as basketball, volleyball wrestling, and indoor soccer. The auxiliary gymnasium can also support instructional functions, informal, intramural, group exercise/fitness functions, and community events. Preferably the Auxiliary gymnasium will be adjacent to the Main gymnasium, and if not adjacent, must be near.

High Intensity Tactical Training (HITT) Center*	Marine Corps only space. This is typically one large open space room that is non-partitionable and is used for implementation of the HITT program. Activities/classes such as aerobics, martial arts, yoga, etc. should not be used in this space.
Indoor Cycling	Classroom to accommodate indoor cycling classes, which includes an instructor on a bike and participants on bikes as well. These bikes are different from the stationary bikes utilized in the cardio area. This space may be included as part of the programmed space allotted for "Structured Activities"
Locker Rooms	
Men's Locker Room	
Locker/dressing area	
Toilet area	Concrete male/female featilities Frack leaders
Shower/drying area	Separate male/female facilities. Each locker room is divided into the three sub areas indicated.
Women's Locker Room	
Locker/dressing area	
Toilet area	
Shower/drying area	
Sauna*	Optional for Marine Corps . Not supported by Navy Separate male/female facilities.
Convertible locker space*	Optional for Marine Corps only in Large or Extra Large Facilities. Not supported by Navy . This is locker/changing space that can be used for additional male or female space to accommodate tournaments and/or changing demographics. It is a separate room between the male and female locker rooms with double-locked doors into each.
Support Areas	
Laundry	For towels and uniforms.
Receiving and equipment repair/Storage	Receiving, storage, and repair. Area to hold (if necessary), assemble, and repair equipment. Also store overflow from the equipment issue (i.e., seasonal items).
Additional programmatic storage	Optional storage for additional, optional program equipment (i.e., boxing ring). May be combined with receiving/equipment repair. Additional storage must be justified to Service Contacts shown in Chapter 1 of this document.
Other Program Areas	
Massage room	Optional room for massage.
Family changing room	Required for Navy if co-located with a pool/natatorium. Optional for Marine Corps . Single-person locker room with shower, lavatory, and toilet—family member accompanies child. Adjacent to locker area, and provide direct access to the pool.

Parent child area	Navy required: Provides a separate room for parents to watch their children while exercising— includes adult fitness equipment on one side and a separate child play area on the other. The two sides are divided by a 30-in (750-mm-) high clear wall with a central entry/exit point. Marine Corps Optional: Provides an unstaffed child care room with play area for the children and a seating/lounge area for the adults. Adult supervision is required in this area. Does not include fitness equipment.
Related Program/Facility Areas	
Pool	Note that pools and natatoriums are a different category code. If a pool/natatorium is desired, it will affect the adjacencies and traffic flow within the building. See Figure 2-3 for these adjacencies. For space and technical criteria for pools/natatoriums, refer to UFC 2-000-05N (P-80), <i>Facility Planning Criteria for Navy/Marine Corps Shore Installations CCN 740-53 and 750-30.</i>
Physical therapy/rehabilitation training	Optional. Note that these functions are a different category code. This space is only supported in special circumstances. Coordinate with the contacts provided in Chapter 1, "Service Contacts".
Multipurpose Field	See Chapter 5 for details. Fields may be programmed with or separate from a Fitness Center on a case-by-case basis; also refer to UFC 4-750-02N, <i>Design: Outdoor Sports</i> and Recreational Facilities for other criteria.
Outdoor Track	See Chapter 5 for details. Tracks may be programmed with or separate from a Fitness Center on a case-by-case basis; also refer to UFC 4-750-02N, <i>Design: Outdoor Sports</i> <i>and Recreational Facilities</i> for other criteria.
Softball Field *Service-specific area	See Chapter 5 for details. Fields may be programmed with or separate from a Fitness Center on a case-by-case basis.

*Service-specific area

2-2.2 Health Promotion Areas.

The Health Promotion spaces described in Table 2-2 are required by the **Marine Corps**. The **Navy** does not provide the Health Promotion spaces within a Fitness Center.

Functional Program Area	Description/Service Requirements
Program managers' offices	Marine Corps required.
Support staff workstations	Marine Corps optional.
Classroom/training room	Marine Corps required. These rooms may be shared with the fitness center. Requires access from fitness center in this case.
Resource room/computer lab	Marine Corps required.
Storage/support	Tied to classrooms and demonstration kitchen.
Demonstration kitchen	Marine Corps required in at least one facility on an installation.

Table 2-2 Health Promotion Areas – Marine Corps Only

2-3 SIZE DETERMINANTS.

Fitness Center size is generally driven by the Installation population. However, the population and sizing factors vary between the Navy and MC.

2-3.1 Navy.

For a definition of groups to be included in the Navy "population", refer to UFC 2-000-05N (P-80), *Facility Planning Criteria for Navy/Marine Corps Shore Installations*. This FC and the associated space program spreadsheet (see Chapter 2, "Space Program") have been designed to work with the Navy population and size criteria. In the event of a conflict between this FC and UFC 2-000-05N (P-80), use the criteria in this FC for the purposes of facility design development of Navy projects.

The Navy uses six size classifications:

- Extra small, for populations less than 500;
- Small, for populations between 501 and 3,000;
- Medium, for populations between 3,001 and 7,000;
- Large, for populations between 7,001 and 14,000;
- Extra large, for populations between 14,001 and 30,000; and
- Jumbo, for populations over 30,000.

2-3.2 Marine Corps.

For Marine Corps population and Fitness Center size criteria, refer to UFC 2-000-05N (P-80), *Facility Planning Criteria for Navy/Marine Corps Shore Installations.* This FC and the associated space program spreadsheet (see Chapter 2, "Space Program") have been designed to work with the Marine Corps population and size criteria. In the event of a conflict between this FC and UFC 2-000-05N (P-80), use the criteria in this FC for the purposes of facility design development of Marine Corps projects.

The Marine Corps uses six size classifications:

- Extra small, for populations less than 500;
- Small, for populations between 501 and 3,000;
- Medium, for populations between 3,001 and 7,000;
- Large, for populations between 7,001 and 14,000; and
- Extra large, for populations between 14,001 and 30,000.
- Jumbo, for populations over 30,000.

The Marine Corps also uses actual Installation population figures and a specific formula for sizing the fitness spaces on Installations with populations greater than 3,000: Peak load = 3.5% of installation population; fitness area = 45.32 ft.² (4.2 m²) times peak load. For the purposes of this formula, the fitness areas include only the free weight, selectorized equipment, and cardiovascular equipment areas and do not include space for stretching/warm-up/cool-down and the fitness assessment office.

2-4 SPACE PROGRAM.

2-4.1 Space Tabulation.

The tabulation of areas for the majority of spaces within a Fitness Center follows the "Building Area Calculations" Section of UFC 3-101-01, *Architecture*. Functional balconies within Fitness Centers used for fitness must be programmed as full scope in the area calculation. For indoor elevated jogging tracks, Navy and Marine Corps programs these at full square footage.

Space requirements for the optional multipurpose field and supporting facilities can be found in Chapter 5.

2-4.2 Interactive Planning Spreadsheet.

The space program for new Fitness Centers is developed through the use of an interactive spreadsheet. It is completed by first entering the appropriate Service and then selecting the appropriate size basis for the facility. These selections generate the default space program, which is broken down into the spaces listed in Table 2-1. In some cases, there are options to modify the default numbers or to add optional spaces. This spreadsheet is available as a downloadable Microsoft[®] Excel[®] file from the Whole Building Design Guide (WBDG) Website under the DoD page, Unified Facilities Spreadsheets: http://www.wbdg.org/references/pa_dod_sps.php

Samples of completed interactive spreadsheets for Navy and Marine Corps are included in Appendix B. The data upon which the interactive spreadsheet is based is also provided in Appendix B. Do not use Appendix B to develop the space program—use only the interactive spreadsheet.

The space program developed through the use of the interactive spreadsheet serves as a baseline for the Fitness Center planning team. The final space program for a new Fitness Center will need to be carefully determined by Installation representatives working with the Service contacts identified in Chapter 1, "Service Contacts", utilizing the criteria in this FC. The space assessment and its related Basic Facility Requirement (BFR) calculation serves as the basis for the validated DD1391 which defines the total authorized space allowances for each project.

2-5 LOCATION DETERMINANTS.

Determine the most appropriate and cost-effective location for a Fitness Center based on the following factors. Ensure the availability and capacity of required utilities and the compatibility of the mass/scale of the facility relative to adjacent structures.

2-5.1 Access.

Locate the Fitness Center to be visible and easily accessible to other facilities utilized by the target audience, such as barracks/dormitories, MWR/NEX/MCCS/Services facilities, and dining facilities. To accommodate patron access, consider the relationships to existing vehicular and pedestrian circulation patterns, bike trails, and bus stops. Provide adequate parking as close to the facility as possible within antiterrorism (AT) requirements.

2-5.2 Related Facilities.

Locate the facility near other high-visibility areas and related functions such as outdoor running tracks, sports fields, open park space, swimming pools, outdoor recreation centers, military recreation centers, etc.

2-5.3 Cost.

Design these facilities with the objective of achieving the lowest life cycle cost over a 45-year period. To do so, the project's design program must adequately define the scope and performance requirements and match those needs against a budget. Conversely, the budget must adequately support an appropriate and high-quality program and the performance requirements outlined and identified in this FC. Also consider possible future additions when selecting the site to ensure cost-effective expansion possibilities.

2-5.4 Expansion.

Consider possible future additions when selecting the site to ensure cost-effective expansion possibilities. Future projects may include: additional fitness center spaces, adjacent aquatics/swimming pool, adjacent outdoor sports fields and courts, and new/emerging program requirements.

2-6 LAYOUT AND ADJACENCIES.

The appropriate adjacencies are illustrated in Figures 2-1 and 2-2. These diagrams do not convey a building shape. Actual building shape will vary with available site, topography, vehicular access, site restrictions, utility access, etc. Required adjacencies may be accommodated vertically. These two figures illustrate a facility with the gymnasium near the front entrance. This configuration allows the gymnasium to be used for events while the rest of the facility is closed off. However, also consider the massing of the facility when determining the location of the gymnasium.

2-6.1 Basic Facility.

The diagram in Figure 2-1 indicates acceptable relative adjacencies of the major functional spaces for a basic facility.

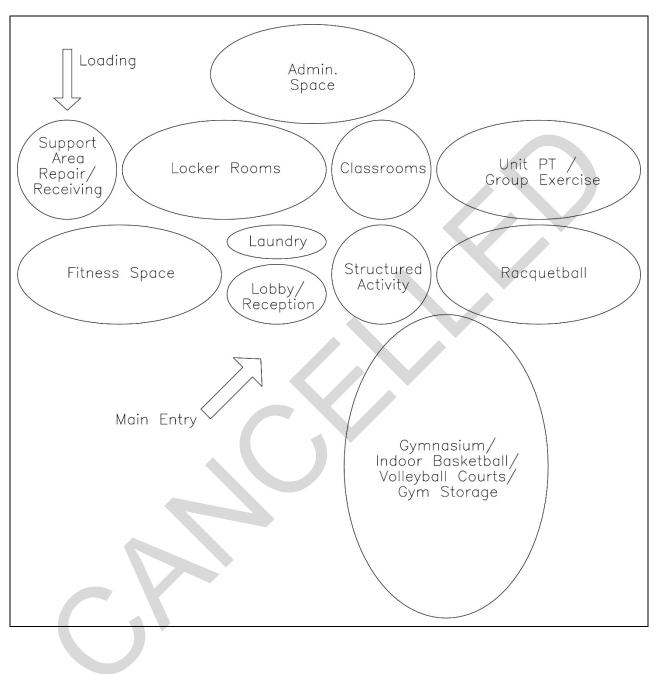


Figure 2-1 Basic Facility Functional Relationship Diagram

2-6.2 Facility to Accommodate a Pool.

The diagram in Figure 2-2 indicates acceptable relative adjacencies of the major functional spaces for a facility that includes or is adjacent to a pool.

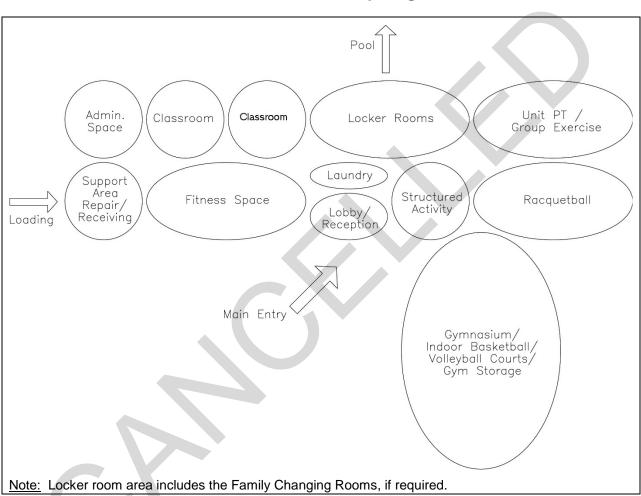


Figure 2-2 Facility to Accommodate a Pool Functional Relationship Diagram

2-7 SPACE ASSESSMENT.

See the "Functional Data Sheets" in Chapter 4 for additional information on the space types and their relationships to each other.

2-8 ALTERATIONS TO EXISTING FACILITIES.

2-8.1 Regulatory Authorities.

For alteration projects, the Authorities are contained in the most current version of OPNAVINST 11010.20G, *Facilities Projects Manuals*, and NAVFACINST 11010.45,

Regional Planning Instruction: Regional Shore Infrastructure Planning. Prior to planning alterations to an existing facility to convert it to a Fitness Center, the activity must consult the Service contacts listed in Chapter 1.

2-8.2 Other Considerations.

Ensure the site of the existing facility can accommodate the Fitness Center's needs. Consider only permanent facilities for conversion to a Fitness Center. Exceptions may be made for other buildings that are in excellent condition, subject to the location determinants in the Section entitled "Location Determinants".

Assess existing buildings being considered for conversion, alteration, or addition as to whether they can support all the core and optional spaces and dimensional requirements of the proposed building program. For example, ensure the building can accommodate an appropriately sized gymnasium. Ensure it can accommodate the locker rooms. Verify that the floor-to-ceiling heights are appropriate. All technical, code, accessibility, and ATFP requirements must be met as noted in Chapter 3.

CHAPTER 3 GENERAL DESIGN CRITERIA

3-1 GENERAL.

Comply with UFC 1-200-01, *General Building Requirements*, that provides applicability of model building codes and government-unique criteria for typical design disciplines and building systems, as well as for accessibility, antiterrorism, security, high performance and sustainability requirements, and safety. Use this FC in addition to UFC 1-200-01 and the UFCs and government criteria referenced therein.

3-1.1 Authorized Building Program.

A DD1391 funding document is developed for all new construction projects which establishes the project requirements and authorized building size. The designer can use the functional diagrams contained herein to create the logical flow and individual space allocations for approved functions within the facility, however the design may not exceed the square footage allowances of the DD1391 or add functions in the facility if the functions are not authorized in the validated DD1391.

3-1.2 Accessibility.

Refer to UFC 1-200-01, *General Building Requirements* and comply with stated and cross referenced requirements for accessibility. For facilities programmed for wheelchair competition activities, provisions must be allowed for up to 40 in. (1000 mm) wide wheelchairs for access thru main entrance, to gymnasium and to restrooms.

3-2 SUSTAINABILITY.

Navy requirements for Sustainability apply to construction, redesign renovation and modernization projects. Refer to UFC 1-200-02, *High Performance and Sustainable Building Requirements*. The Chief Engineer of NAVFAC has waived Green Building Registration and Certification requirements for projects designated austere (CONUS and OCONUS). However, requirements for the "Guiding Principles for Federal Leadership in High Performance and Sustainable Buildings (HPSB) remain. Use UFC 1-200-02 for criteria associated with HPSB.

3-3 STRUCTURE.

In addition to the criteria established in UFC 1-200-01, *General Building Requirements*, the following requirements are specific to Fitness Centers.

Provide clear spans as required for the activity areas and gymnasium.

3-4 ARCHITECTURE.

Refer to UFC 1-200-01, *General Building Requirements* and comply with stated and cross referenced requirements for Architecture. Fitness areas are to be open as much as possible with maximum utilization of natural light and views. Larger spaces will be

provided to allow for flexibility in addressing future fitness trends. Also comply with the following Fitness Center specific requirements.

3-4.1 Entrances/Exits.

Design the facility to require access at one main entry point sized in accordance with egress requirements of NFPA 101, *Life Safety Code*. To determine the occupant load of the gymnasium, use "Assembly Use - Without Fixed Seating" from NFPA 101. If the main entrance is not sized to accommodate the occupant load of a special event (e.g., Change of Command, award ceremonies), a separate gymnasium special event entrance with a paved path to the parking area is required.

The main facility entrance to the lobby serves as a welcome and transition point provide a covered entry. In cold climates, provide a canopy (or a recess) at required egress doors to ensure that doors can open completely without obstruction from snow and ice. All other exterior doors must have a local, key-controlled alarm that sounds at the door and the control desk when the door is opened. Indicate this alarm with signage on the door.

3-4.1.1. Exterior Doors and Windows.

Provide doors and windows to allow natural light into and views in and out of the facility. Mitigate glare and direct sunlight in activity spaces such as the gymnasium and fitness spaces.

3-4.1.2. Exterior Finishes.

The exterior color, texture and design must be consistent with the programs offered, building type and the local environment in accordance with Installation design standards. The design must communicate a sense of activity and fun while complying with Installation design guides/standards.

3-4.1.3. Exterior Signage.

Equip the main entrance with an attractive, clearly visible sign that provides the program hours of operation. Ensure that signage complies with Installation requirements. Sign placement and type are site-specific, but signs must be strategically located, adequately lit, and of sufficient size to permit proper viewing by individuals approaching the facility.

3-4.1.4. Exterior Walls and Mold.

Follow UFC 3-101-01, *Architecture*, during design to help prevent the development of mold in exterior walls.

3-4.2 Interior Design.

Refer to UFC 1-200-01, *General Building Requirements,* and comply with stated and cross referenced requirements for Interior Design. Provide premium high-end finishes that are durable, hygienic, long-lasting, easily maintainable, and consistent with the

programs offered and the theme of the facility. The following key public spaces offer the greatest opportunity to establish a creative and interesting interior design approach:

- Entry lobby and waiting/display
- Control counter
- Unit PT/group exercise
- Fitness spaces
- Structured activities
- Locker rooms and public toilets

3-4.2.1 Interior Construction.

Interior construction must be extremely durable. Hollow core wood doors are not allowed. All interior glass must be tempered safety glass and mirrors must be made of break-resistant materials.

Counters, casework, and cabinets must be of high-quality and durable construction. Specify Architectural Woodwork Institute (AWI) Premium or Custom for construction and finishes per *AWI Quality Standards Illustrated*, Current Edition. Casework and cabinet doors and drawer faces must be provided as veneer panel core. Doors, drawers, and casework faces must be plastic laminate at a minimum. Countertops must be solid surface/solid composite plastics only. Specify .75 inch (20-mm) minimum thickness for plywood, plywood backing, and solid wood panels.

Identify the functions requiring counters/casework in each space within the Fitness Center and design these to accommodate these functions. Consult with the Facility Manager and the HQ Program Managers for specific program requirements.

3-4.2.2 Finishes.

Finishes must take into account the intended uses, be appropriately durable, and be low maintenance. Finishes must have good acoustical, noise reducing characteristics. They must meet the requirements listed in NFPA 101, *Life Safety Code.*

Vinyl composition tile (VCT) is generally not allowed unless specifically noted for a given space. For information on finishes in specific areas, see the "Functional Data Sheets" in Chapter 4.

3-4.2.3 Building Signage.

Develop a comprehensive signage package (both interior and exterior) that addresses way-finding and definition of all spaces within the facility. Signage should reflect and complement the environment through colors, images and materials used. Building signage must provide clear directional and informational assistance to all functional areas. Mechanical, electrical and/or utility room doors must have identifying signage to match other building signage.

3-4.3 Acoustics.

In general, since much of the facility comprises high-activity, high-noise functions, the design must seek to separate or acoustically protect the smaller, quieter functions rather than the noisier functions. For the purposes of this FC, the following spaces are considered to be "noisy":

- Mechanical and laundry rooms
- Selectorized weight area(s)
- Free/plate-loaded weight area(s)
- Cardiovascular equipment area(s)
- Gymnasium
- Unit PT/group exercise room
- Racquetball courts and some other structured activity spaces

At a minimum, provide the required sound transmission coefficient (STC) ratings identified in Chapter 4, "Functional Data Sheets", for individual spaces. Where not indicated in the Chapter 4 FDS's for a particular room, use the "Suggested Design Values" STC ratings in UFC 3-101-01, *Architecture*.

3-5 SERVICES.

3-5.1 Plumbing.

Design domestic hot and cold water, sanitary and storm drainage, propane, fuel oil, or natural gas systems to meet the requirements of UFC 3-420-01, *Plumbing Systems* and local Installation standards. Electric water coolers throughout facility must have drinking capability and feature for filling water bottles.

In multi-story facilities locate toilets on each floor appropriately sized for participant load. Maintain a minimum of 60% of fixture counts in main locker rooms.

Locate floor drains outside the normal travel paths. In toilets, locate floor drains under the partitions where possible.

3-5.2 Heating, Ventilating, and Air Conditioning (HVAC).

Refer to UFC 1-200-01, *General Building Requirements* and comply with stated and cross referenced requirements for HVAC. Also comply with UFC 3-401-01, *Mechanical Engineering* and UFC 3-410-01, *Heating, Ventilation, and Air Conditioning Systems.*

Design ventilation systems in accordance with ANSI/ASHRAE 62.1, *Ventilation for Acceptable Indoor Air Quality*. Design system to provide 76 degrees F (24 degrees C) at 55 degrees F (13 degrees C) dew point at 1% occurrence dry bulb and mean coincident wet bulb, and 2% humidity ratio design conditions. Use winter conditions of 99% occurrence and mean coincident wet bulb. Ensure all internal latent loads are considered.

Do not locate HVAC equipment above areas with wood floors, either on roof or within the overhead space, due to the risk of a leak causing water damage.

3-5.3 Fire Protection and Life Safety.

Refer to UFC 1-200-01, *General Building Requirements* and comply with stated and cross referenced requirements for fire protection, life safety and mass notification systems. Also comply with UFC 3-600-01, *Fire Protection Engineering for Facilities*.

3-5.4 Electrical.

Refer to UFC 1-200-01, *General Building Requirements* and comply with stated and cross referenced requirements for Electrical systems. Also comply with the following Fitness Center-specific requirements.

3-5.4.1 Lighting.

Lighting must be in accordance with UFC 3-530-01, *Design: Interior and Exterior Lighting and Controls*. Exceptions and additions are identified in the Chapter 4 "Functional Data Sheets" (FDSs). If UFC 3-530-01 and Chapter 4 FDS's do not provide a lighting level for a particular space, use IESNA requirements for lighting levels.

3-5.4.2 Standby Power Connection.

Provide facility service entrance with the capability to temporarily connect a portable generator, via an external connection point.

Systems utilizing portable generators must comply with NFPA 70, *National Electric Code*, Article 702, Optional Standby Systems. Coordinate with activity representatives to develop a written, manual load-shedding procedure for the facility. Document size of generator required to support design conditions. Place signage at connection point designating proper generator size. Loads to be supported by the emergency generator include the following, as a minimum:

- Facility lighting.
- Electric water heaters.
- Gymnasium power.
- Gymnasium HVAC system when a separate system is primarily serving the gymnasium.
- Toilet and shower exhaust within locker rooms.
- Public toilet exhaust

Provide a hard surface area adjacent to the building service entrance sized to accommodate the largest portable generator dimension and weight available.

3-5.4.3 Telecommunication Systems.

See Chapter 4, "Functional Data Sheets", for outlet locations.

3-5.4.4 CATV.

See Chapter 4, "Functional Data Sheets", for outlet locations.

3-5.4.5 Electronic Security Systems (ESS).

Design the ESS in accordance with UFC 4-021-02, *Electronic Security Systems*. See Chapter 4, "Functional Data Sheets", for locations and additional criteria.

3-5.4.5.1 CCTV.

Provide the infrastructure for a CCTV system for security.

The contacts provided in Chapter 1, "Service Contacts", will determine if design and construction funds will be provided for a complete and usable CCTV system.

3-5.4.6 Intercommunication Systems.

See Chapter 4, "Functional Data Sheets", for locations and additional criteria.

3-5.4.7 Receptacles.

Provide recessed floor outlets for cardiovascular equipment. See Chapter 4, "Functional Data Sheets", for locations and additional criteria.

3-6 FURNISHINGS AND EQUIPMENT.

Furnishings, Fixtures & Equipment (FF&E) items are listed for specific spaces in the Chapter 4 Functional Data Sheets. Fitness Equipment includes all government-furnished, government-installed fitness equipment including cardiovascular, strength training, and functional training items. These items are funded using same source as FF&E but will be procured and installation coordinated by non-appropriated funds (NAF) via fitness program management office. Navy fitness equipment requirements are included in *Navy Fitness Program, Standards and Metrics;* Marine Corps fitness equipment requirements are included in MCO 1700.29, *Semper Fit Fitness and Health Promotion Policy.* These lists can also be provided by the Fitness program office identified in Chapter 1.

3-7 SITE DESIGN AND ORGANIZATION.

Where possible, use outdoor spaces as transition spaces and for extended fitness uses, such as areas for runners and bicyclists. The site design must feel safe for all

authorized users. If located nearby, provide access paths to related functions such as outdoor running tracks, sports fields, open park space, or other outdoor activity areas.

3-7.1 Landscaping.

Refer to UFC 3-201-02, *Landscape Architecture* and comply with stated and cross referenced requirements for landscaping. Also comply with local installation landscape standards. Provide an irrigation system as required.

3-7.2 Parking and Access Drives.

Provide adequate parking for both staff and patrons with the appropriate access drives. At least one of each site arrival points must be connected by an accessible route to an accessible building entrance. Consider location of bicycle racks near the facility entrance in a secure location. Comply with UFC 3-201-01, *Civil Engineering*. The total number of parking spaces to be constructed for a Fitness Center is based on a parking analysis of site conditions that considers factors such as available parking in the vicinity, access to public or government-furnished transportation, and location with respect to troop housing. Baseline parking space allocations for programming purposes is 1 parking space per 250 sq. ft. (23 sq. m) of facility. Actual parking space quantity may vary based on results of parking analysis.

3-7.3 Service Drive.

Verify the size of required service vehicles prior to planning and designing the service access areas. Provide a back-up spur for dead-end and service drives which exceed 100 ft. (30 m) in length. Provide access to the serviced areas: the receiving and equipment repair area, garbage dumpster/storage (indoor or outdoor), mechanical room, and service entry, if one is designated. Provide a service vehicle apron and consolidate service access when possible. Screen or separate the service area from public use or traffic areas with attractive walls, fences, depressions, berms, and landscaping. Ensure proper drainage if depressions are used. Do not cross outdoor activity areas with service access.

This Page Intentionally Left Blank

CHAPTER 4 SPECIFIC DESIGN CRITERIA

4-1 INTRODUCTION.

This chapter identifies the specific design needs for each functional area outlined in the space program. Tables 4-1 through 4-30 provide this data in a standard Functional Data Sheet format.

Programmatic differences are indicated on the Functional Program Tables that are a part of either the Navy or Marine Corps fitness program and listed as optional or not required by the other Service. Comply with the Agency requirements that apply to the project.

The interior construction specialties, equipment and furnishings criteria provided in these tables are broken down as follows:

- Casework/Built-in Equipment. This includes anything physically attached or plumbed to the building such as counters, cabinets, casework, toilet accessories, window treatments, laundry machines, and retractable overhead screens.
- Furnishings, Fixtures, and Equipment (FF&E). This includes contractorfurnished, contractor-installed loose items such as desks, tables, chairs, and bookshelves.
- User-provided FF&E. This includes all government-furnished, government-installed items, which are typically limited to office equipment such as computers, printers, copiers, flat-screen monitors (if mounted, TV mount would be built-in) and projectors (if mounted, projector mount would be built-in).
- Fitness Equipment. This includes all government-furnished, governmentinstalled fitness equipment including cardiovascular, strength training, and functional training items. These items are funded using same source as FF&E but will be procured and installation coordinated by nonappropriated funds (NAF) via fitness program management office.

Table 4-1 Entry/Lobby and Waiting/Display

_ <u> </u>	
Description/ Usage	The lobby serves as the primary entrance to the facility for patrons, visitors, and spectators. The lobby must be open and friendly in design and serve to introduce the rest of the facility. Immediately adjacent to the lobby is the waiting/display area which provides an area for customers to relax and for the facility to display trophies, as well as, information regarding special activities and program offerings.
Ceiling Ht.	10 ft. (3.05 m) minimum. Consider visual introduction to adjacent fitness spaces, including upper floors.
Finishes	Walls. Provide a low-maintenance, durable finish with enhanced aesthetics. Utilize a durable and scrubbable eggshell or satin finish, whichever has higher gloss, for painted surfaces. Exposed unfinished or painted CMU block is not allowed in this area.
	Floor. Provide a low-maintenance, durable, moisture and slip-resistant finish suitable for this high traffic area. Acceptable finishes include terrazzo, porcelain tile, stone, stained concrete, or other hard surface. Use of VCT is not allowed in this area. Provide a recessed walk-off mat/area at the entrance door. Provide a base that matches the flooring.
	Ceiling. Provide a decorative ceiling. Consider exposed, painted structure with appropriate acoustical consideration such as, but not limited to, acoustical clouds, acoustical wall panels, and/or acoustical decking.
Plumbing	Provide electric water cooler(s) in proximity of Public Toilets.
HVAC	Provide a system per Chapter 3, "HVAC".
Fire Protection	Provide system per Chapter 3, "Fire Protection and Life Safety".
Power	Provide outlets per Chapter 3, "Electrical".
Lighting	Provide system per Chapter 3, "Electrical". Consider decorative and task lighting. Provide accent lighting at signage/wayfinding devices.
Communication	 CCTV. Provide at least one outlet, or as needed to cover the entrance and lobby. CATV/Internal Video. Provide a CATV outlet. PA/Audio. Provide a speaker. Telephone. Provide one line. Data. Provide an outlet in the waiting/display area. Security. None required.
Acoustics	No special provisions required.
Casework/ Built-in Equipment	Provide display cases and tack surfaces in this space.
Furnishings Fixtures & Equip. (FF&E)	Waiting/display area must include durable, easy to clean, and moisture-resistant furniture: tables, chairs, magazine and brochure rack, wall art, trophy case (if not built-in), and a wall clock. Provide a means to display Installation and staff information.
User-provided Equipment	Provide CCTV cameras per the outlet count. Consider providing a self-use blood-pressure monitor, a computer with Internet connectivity, and a public phone.
Special Req.	Provide an airlock at the main entrance. Exterior doors must have continuous or heavy-duty hinges. Provide a grated snow-trap for northern tier bases. Signage.
Occupancy	Staff. Customers.
Min. net m ² (ft ²)	

Table 4-2 Control Counter/Equipment Issue/Storage.

Description/ Usage	The control counter is often referred to as the front desk or reception desk. It's the focal point of information exchange within the building and is the check-in location for patrons. Patrons must not be able to access other facility spaces without passing the control desk and checking in. Do not use check-in/counting methods that restrict rapid access/egress to/from the facility, such as a turnstile. Equipment such as towels, balls, and racquetball racquets will be issued from the control desk. It must provide for direct supervision of the facility and greeting, informing, and directing patrons to their particular activity area. Additionally, the control desk serves as the focal point for safety and emergency situations. The staff access to the counter must permit access to the free weight and treadmill areas for emergency response.
	counter. Also see Table 4-3.
Ceiling Ht.	9 ft. (2.74 m) minimum.
Finishes	 Walls. Utilize a durable and scrubbable eggshell or satin finish, whichever has higher gloss, for painted surfaces. Consider accent wall materials and colors around desk for visual interest. Floor. Provide a low-maintenance, durable, moisture and slip-resistant finish suitable for this high traffic area. Provide stone, terrazzo, porcelain tile, stained concrete, or other hard tile. Carpet tile may be used for flooring behind the counter only. Provide a base that matches the flooring or a resilient base where carpet and concrete is used.
	Ceiling. Consider using the ceiling to define and separate this area from the Lobby and create visual interest, i.e., a dropped gypsum board soffit over the control desk and gypsum board false beams.
Plumbing	None required.
HVAC	Provide a system per Chapter 3, "HVAC". Provide an emergency shut-off control per AT requirements.
Fire Protection	Provide system per Chapter 3, "Fire Protection and Life Safety".
Power	Provide power for all equipment per Chapter 3, "Electrical". Perform a power requirement survey as this area's power requirements are extremely site- and locale-specific.
Lighting	Provide system per Chapter 3, "Electrical". Provide 30 ft. candles (300 Lux) of general ambient lighting. Provide fixed 50 ft. candles (500 Lux) task lighting at the control counter; decorative fixtures are preferred. In addition, provide accent lighting for emphasis around the counter area.
Communication	 CCTV. All monitors must be viewable from this area. CATV/Internal Video. None required. PA/Audio. Provide PA and audio system controls at the control counter for room-by-room and "all call" communication. Provide intercom capability as directed by installation. Provide a speaker. Telephone. Provide one line per two points of sale (POS). Provide at least two additional general purpose phone lines. In facilities that include a multipurpose field, provide a means for communication between the field kiosk and the control desk. Data. Data outlets must be provided for every piece of equipment identified as requiring data, plus a 25% spare capacity for flexibility. Pieces of equipment include, but are not limited to, POS, computers, copier/printer/fax, and ID check system. Security. Provide a duress alarm with controls next to the POS units.
Acoustics	Provide sound absorbing finish materials to reduce reverberations in area.

Table 4-2 Control Counter/Equipment Issue/Storage.

Casework/ Built-in Equipment	Provide a 24-in (600-mm-) deep counter with built-in base cabinets. Provide file drawers and storage drawers with a minimum of two lockable drawers for each POS. The counter must be dual height for standing transactions, seated office functions, and ABA customer service. Note that ABA-height counter must have knee-hole space on both sides of the counter. The counter must be a durable solid surface material such as granite, concrete, or solid surfacing material—laminate is not permitted. Provide a towel return drop opening in the counter top with space for a laundry cart below, if required by operations. Modesty panels and apron must be of durable materials. Consider supports such as steel angle braces for counters with knee-hole space. Consider providing wall cabinets. Storage must accommodate towels, small athletic equipment such as balls and racquets, and food and beverage/vending supplies (if provided at the control counter). Consider if clean towels will be provided by a service or if they will be in laundry carts and provide storage space accordingly. Provide PA controls.
	Consider providing an automatic external defibrillator (AED).
Furnishings Fixtures & Equip. (FF&E)	Chairs and stools. See Chapter 5 for additional details.
User-provided Equipment	POS units, desktop computer for administrative functions, CCTV monitors, and printers.
Special Req.	Attendants at the control desk must have direct line-of-sight visual control over the following, at minimum: the entry, free weight area, treadmill section of the cardiovascular area, and locker room entrance. Visual control over other key areas must be accommodated via LOS and/or CCTV and are identified in the individual functional data sheets Consider providing a gate between the desk and surrounding area. Gate must allow for direct egress in case of an emergency. Consider providing a coiling door or grille at the counter to serve as a security screen. When provided, gate or coiling door must have locking capability.
Occupancy	Staff.
	Customers.
Min. net m ² (ft ²)	
C	

Table 4-3 Retail/Vending/Food and Beverage Sales.

Description/	As noted in Table 4-2, the retail/vending functions may be accommodated at the control
Usage	counter. This table describes the optional food and beverage sales or expanded retail
	functions that will be provided in a separate area that is highly visible and accessible to
	patrons to encourage business. Vending can also be provided at a self-service standalone
	space with vending machines. The vending area, if a standalone space, must be identifiable,
	visually screened but not totally enclosed, and visually accessible from the control desk.
Ceiling Ht.	9 ft. (2.74 m) minimum or matched with the lobby.
Finishes	Walls. Ceramic wall tile or other hard surfaces approved for food and beverage areas to a
	minimum of 4 ft. (1.22 m) above finished floor. Utilize a durable and scrubbable eggshell or satin finish, whichever has higher gloss, for painted surfaces.
	Floor. Provide hard-surface flooring matching lobby or corridor such as seamless vinyl, hard tile or other durable material.
	Ceiling. ACT or painted gypsum board.
Plumbing	Two-compartment stainless steel countertop sink with hot and cold water supply and a clean- out. Provide floor drain. If an icemaker is desired, provide a water connection.
HVAC	Provide a system per Chapter 3, "HVAC".
Fire Protection	Provide system per Chapter 3, "Fire Protection and Life Safety".
Power	Provide dedicated outlets for the vending machines and countertop height outlets for
	microwave and other equipment as required per Chapter 3, "Electrical".
Lighting	Provide system per Chapter 3, "Electrical". Provide 40 ft. candles (400 Lux) of general
99	ambient lighting. Provide 50 ft. candles (500 Lux) on food displays and at food preparation
	areas. Consider accent fixtures and lighting to provide special ambience.
Communication	CCTV. Provide sufficient quantity to allow adequate coverage.
	CATV/Internal Video. Provide an outlet at food and beverage area, if applicable.
	PA/Audio. Provide a speaker and intercom connection.
	Telephone. Provide one line per two points of sale (POS). Provide at least one additional
	general purpose phone line.
	Data. Provide one outlet per POS. Provide additional outlets, as needed, for associated
	hardware.
	Security. Consider providing duress alarm control next to the POS units.
Acoustics	If possible, do not locate this area near noisy spaces as defined in Chapter 3, "Acoustics". However, this space is typically open to the fitness area and lobby spaces.
Casework/	Countertop with base and wall cabinets at the front opening. Behind the service corridor,
Built-in	provide base and wall cabinets. Sink-area countertop must be solid-surface.
Equipment	Drink rail. Dishwasher, refrigerated display cases, Consider an ice maker.
	Provide a lighted menu board (unless concessionaire operated). Option for under cabinet
	microwave.
Furnishings	Food and beverage/expanded retail: refrigerator, freezer, and other small appliances as
Fixtures &	required. In lieu of under cabinet microwave, option for counter microwave.
Equip. (FF&E)	Bistro-style tables and chairs.
User-provided	Provide CCTV cameras per the outlet count.
Equipment	Vending machines.
	POS unit(s).
Special Req.	Provide a means to secure the food and beverage sales/retail area. Consider providing a built-in safe per local policy.
Occupancy	Staff.
	Customers.
Min. net m ² (ft ²)	

Table 4-4 Public Toilets

Description/ Usage	These toilet rooms are used primarily by visitors, spectators, and persons not using the locker and shower rooms. They must be adjacent to the lobby and gymnasium. Provide unisex or separate male and female restrooms depending on the total number of patrons to be accommodated in the bleachers.
Min. Ceiling Ht.	9 ft. (2.74 m) minimum.
Finishes	Walls. Semi-gloss enamel painted mold-resistant gypsum wallboard with a ceramic tile wainscot. Prefer full height ceramic tile walls with integral patterns, especially on wet walls. Use a dark-colored epoxy grout.
	Floor. Non-slip porcelain tile with dark-colored epoxy grout. Slope tile to drain.
Dhumhimm	Ceiling. Semi-gloss enamel or epoxy painted mold-resistant gypsum wall board.
Plumbing	Provide water closets, floor- mounted urinals, and lavatories based on the applicable code for the calculated occupancy of the gymnasium. Provide wash-out stall urinals, recess-mounted so that top of lip is level with adjacent finished floor. Provide flush-valve wall-mounted water closets. Provide a floor drain.
HVAC	Provide a system per Chapter 3, "HVAC". Provide exhaust in accordance with ANSI/ASHRAE 62.1 requirements.
Fire Protection	Provide system per Chapter 3, "Fire Protection and Life Safety".
Power	Provide outlets per Chapter 3, "Electrical".
Lighting	Provide system per Chapter 3, "Electrical".
Communication	CCTV. None required.
	CATV/Internal Video. None required.
	PA/Audio. Provide a speaker.
	Telephone. None required.
	Data. None required.
	Security. None required.
Acoustics	No special provisions required.
Casework/ Built-in Equipment	Solid-surface countertop with either undermount or integral sink. Consider use of holes in lavatory countertop for waste disposal – coordinate location of paper towel dispenser. For single-occupancy toilets, wall-hung lavatories without countertop are allowed. Solid plastic (HDPE) toilet and urinal partitions. Consider permanent ceramic-tile- finished partitions. Toilet accessories: toilet paper dispensers, paper towel dispenser, trash receptacle, robe hooks, grab bars, sanitary napkin disposal (female water closet stalls), seat cover dispensers, and soap dispensers. Mirror. Fold-down diaper changing tables/stations.
Furnishings Fixtures & Equip. (FF&E)	
User-provided Equipment	
Special Req.	
Occupancy	Staff.
2 4.2	Customers.
Min. net m ² (ft ²)	

Table 4-5 Janitor's Closet

December (1)	
Description/ Usage	This space is for use of custodial staff and includes mop sink and storage space for cleaning equipment and supplies.
Min. Ceiling Ht.	9 ft. (2.74 m) minimum.
Finishes	 Walls. Semi-gloss enamel painted mold-resistant gypsum wallboard with a ceramic tile wainscot. Provide full height ceramic tile walls on wet walls. Use a dark-colored epoxy grout. Floor. Non-slip porcelain tile with dark-colored epoxy grout. Slope tile to drain. Sealed concrete is also acceptable. Ceiling. Not required, but where provided must be moisture-resistant and cleanable.
Plumbing	Provide a floor drain. Provide a mop sink with hot and cold water, and keyed hose bibb.
HVAC	Provide a system per Chapter 3, "HVAC".
Fire Protection	Provide system per Chapter 3, "Fire Protection and Life Safety".
Power	Provide outlets per Chapter 3, "Electrical".
Lighting	Provide system per Chapter 3, "Electrical".
Communication	CCTV. None required. CATV/Internal Video. None required. PA/Audio. None required. Telephone. None required. Data. None required. Security. None required.
Acoustics	No special provisions required.
Casework/ Built-in Equipment	Provide shelving.
Furnishings Fixtures & Equip. (FF&E)	If required by installation, provide lockable cabinets for cleaning supplies.
User-provided Equipment	
Special Req.	Locate in proximity of other areas with plumbing. Include a lockable door (which can be opened from the inside). Provide exhaust ventilation directly to the outside.
Occupancy	Staff. Customers.
Min. net m ² (ft ²)	

Table 4-6 Administrative Offices

Description/ Usage	The administrative offices consist of a mix of private and open office space. The quantity and type of offices are facility specific. Generally speaking, the following office spaces are provided: Director's office, Program Managers' office(s), and support staff workstations.
	The offices must be free from frequent distraction, have a professional appearance, and provide a sense of work place.
Ceiling Ht.	9 ft. (2.74 m) minimum.
Finishes	 Walls. Utilize a durable and scrubbable eggshell or satin finish, whichever has higher gloss, for painted gypsum wall board or wall covering. Floor. Carpet tile with resilient base. Ceiling. ACT.
Plumbing	None required.
HVAC	Provide a system per Chapter 3, "HVAC".
Fire Protection	Provide system per Chapter 3, "Fire Protection and Life Safety".
Power	Provide outlets per Chapter 3, "Electrical". Ensure an adequate number of circuits to power all equipment.
Lighting	Provide system per Chapter 3, "Electrical".
Communication	 CCTV. Provide monitoring capability in the Director's Office when directed by the installation. CATV/Internal Video: One outlet required for Director's Office. PA/Audio: Provide a speaker. Provide controls in the Director's office with room-by-room and "all call" communication. Provide intercom capability as directed by installation. Telephone. Provide one line per staff plus one additional line for fax and copier. Data. Provide one outlet per staff plus one outlet for each printer, copier, scanner, etc. Security. None required.
Acoustics	Provide partition construction with a minimum STC rating of 45 per Chapter 3, "Acoustics". If possible, do not locate these offices near noisy spaces as defined in Chapter 3, "Acoustics".
Casework/ Built-in Equipment	Provide dry-erase boards in select offices.
Furnishings Fixtures & Equipment (FF&E)	Private Offices—provide furniture for 120 ft. ² (11 m ²) and 100 ft. ² (9.3 m ²) office: desk, credenza, filing cabinet, desk chair, and two side chairs. Workstations—provide furniture for 64 ft. ² (6 m ²) workstation: desk chair and side chair for open offices. Workstation systems furniture must provide task lighting and adequate space for filing and overhead storage.
User-provided Equipment	Computers and other office equipment.
Special Requirements	For the director's office, provide an interior window with blinds to accommodate visual supervision over the fitness area and the control counter, where possible. Where possible, locate offices on exterior wall and provide windows for natural light admission. Provide shades or blinds at exterior windows for light control. Provide side lites next to the office doors for supervision and security.
Occupancy Min. net m ² (ft ²)	Staff. Customers.

Table 4-7 Classroom

	Customers.
Occupancy	Staff.
	For medium-size facilities and larger, provide a moveable partition to divide the large classroom into two spaces. Provide two separate entrances.
Requirements	Provide a lockable storage closet with built-in shelves for training materials and noor space for AV cart. Provide a vision panel, minimum 5 sq. ft. (0.46 sq. m.), in the door. Consider use of side lites.
Equipment Special	Projector and printer. Provide a lockable storage closet with built-in shelves for training materials and floor
User-provided	Provide CCTV cameras per the outlet count.
Furnishings Fixtures & Equipment (FF&E)	Provide tables, chairs, and an AV cart. Consider providing TV and media player.
Equipment	Bulletin board with tack surface and dry-erase board.
Casework/ Built-in	Provide an electrically operated recessed projection screen and a built-in ceiling multimedia projector mount.
Acoustics	Provide partition construction with a minimum STC rating of 49 per Chapter 3, "Acoustics". If possible, do not locate this room near noisy spaces as defined in Chapter 3, "Acoustics".
	 PA/Audio. Provide a speaker. Telephone. Provide one line. Data. Provide a minimum of two outlets. Consider providing additional outlets for training purposes. Security. None required.
Communication	CCTV. Provide outlets as required for coverage. CATV/Internal Video. Provide one outlet.
Lighting	Provide per Chapter 3, "Electrical" and include multiple light levels with controls for viewing multimedia presentations.
Power	Provide outlets per Chapter 3, "Electrical" and additional outlets necessary to operate portable and dedicated equipment.
Fire Protection	Provide system per Chapter 3, "Fire Protection and Life Safety".
HVAC	Provide a system per Chapter 3, "HVAC".
Plumbing	No special provisions required.
	gloss, for painted gypsum wallboard or wall covering. Floor. Carpet tile is preferred. Other acceptable materials include stone, terrazzo, porcelain tile, stained concrete, or other hard tile. VCT is not allowed. Ceiling. ACT.
Ceiling Ht. Finishes	9 ft. (2.74 m) minimum.Walls. Utilize a durable and scrubbable eggshell or satin finish, whichever has higher
Usage	accessible from Admin areas and public circulation spaces. Classroom sized for 25 persons at 750 SF (69.7 SM) for small facilities, 50 persons at 1,500 SF (139.4 SM) for medium and large, and 75 persons at 2,250 SF (209.0 SM) for extra large and jumbo facilities.
Description/	This space is used for conducting training and large meetings. This space must be

Description/ Usage	This space is used as a staff workroom for copying, meetings, breaks, and lunches.
Ceiling Ht.	9 ft. (2.74 m) minimum.
Finishes	 Walls. Utilize a durable and scrubbable eggshell or satin finish, whichever has higher gloss, for painted gypsum wall board or wall covering. Floor. Provide hard-surface flooring matching corridor such as seamless vinyl, hard tile or other durable material. Ceiling. ACT.
Plumbing	Provide a sink with hot and cold water. Consider a water connection for refrigerator ice maker.
HVAC	Provide a system per Chapter 3, "HVAC".
Fire Protection	Provide system per Chapter 3, "Fire Protection and Life Safety".
Power	Provide outlets per Chapter 3, "Electrical". Provide one additional outlet at counter height for convenience. Provide additional outlets necessary to operate dedicated equipment.
Lighting	Provide system per Chapter 3, "Electrical".
Communication	CCTV. None required. CATV/Internal Video. Consider providing one outlet. PA/Audio. Provide a speaker. Telephone. Provide one line. Data. Provide outlets as required for equipment. Security. None required.
Acoustics	No special provisions required.
Casework/ Built-in Equipment	Provide two separate solid-surface countertops: one for food/break functions and one for administrative functions. See Chapter 3, "Interior Construction", for length criteria. Provide lockable wall and base cabinets. Bulletin board with tack surface and dry-erase board.
Furnishings Fixtures & Equipment (FF&E)	Table, chairs, microwave, coffee machine, and refrigerator.
User-provided Equipment	Copier, fax machine, printers, and other office equipment as required. Consider providing a laminating machine.
Special Requirements	Provide a vision panel, minimum 5 sq. ft. (0.46 sq. m), in the door.
Occupancy	Staff. Customers.
Min. net m ² (ft ²)	

Table 4-8 Copy/Work/Break Room

Table 4-9 Gymnasium/Basketball/Volleyball Courts

Description/	This space is used for team activities and sports competitions such as basketball and
Usage	volleyball. Multiple court gymnasiums with divider curtains can accommodate simultaneous activities. The gymnasium can also support instructional functions, informal, intramural, and extramural sports as well as community events. Court size must meet NCAA standards.
Ceiling Ht.	28 ft. (8.53 m) clear height to lowest overhead element.
Finishes	Walls. Provide durable wall system up to 12 ft. (3.66 m) height, such as concrete masonry units (CMU) with heavy-duty epoxy. Above 12 ft. (3.66 m), use semi-gloss enamel and consider acoustic panels.
	Floor. Maple athletic flooring, 25/32" (19.8 mm) thick. Synthetic multipurpose, resilient, athletic flooring may be allowed when requested by the Installation and approved by the contacts identified in Chapter 1, "Service Contacts". Flooring must meet "DIN" standards for the specified function per ACSM's <i>Health and Fitness Facility Standards and Guidelines</i> ; however, where primary space use is basketball, minimum ball rebound must be 93%.
	Ceiling. Exposed, painted structure. Provide acoustical banners, baffles, panels or similar treatment.
Plumbing	No plumbing fixtures in the gymnasium. Ensure access to nearby electric water coolers.
HVAC	Provide a system per Chapter 3, "HVAC". For ventilation rates, use rates for "Gym, stadium (play area)" from ANSI/ASHRAE 62.1. Use demand controlled ventilation or heat/enthalpy recovery when cost effective. Temperature operating range is 68 degrees F (20 degrees C) minimum, 78 degrees F (26 degrees C) maximum. Provide durable air grill covers and do not place air grills in line with basketball nets. Locate ductwork to avoid trapping balls.
Fire Protection	Provide system per Chapter 3, "Fire Protection and Life Safety". Provide protection for sprinkler heads, exit signs, manual pull stations, and other exposed components; minimize equipment that protrudes into activity space or safety zones near activity spaces, or install component equipment minimum 8 ft. (2.44 m) above finished floor (AFF) for safety considerations.
Power	Provide outlets per Chapter 3, "Electrical". Provide power for the scoreboard; shot clocks; and a high, wall-mounted clock. Provide power requirements for other functions such as retractable backboards, divider curtain, and stage sound and lighting. Provide recessed floor outlets to power portable equipment used to officiate games. Locate power outlets along sidelines at center court.
Lighting	Provide system per Chapter 3, "Electrical". Metal halide or fluorescent high bay with high output lamps. Provide lighting levels for basketball in accordance with IESNA Class III adjustable up to Class II. If the program dictates televised events, provide appropriate IESNA lighting Class of play levels for that specific sport. Provide perimeter compact fluorescents multi-level switched for non-sport activities. Provide keyed light switches. Provide fixtures with wire cages or appropriate shatterproof luminaire. Do not locate fixtures directly above basketball backboards. Do not install high-pressure sodium lighting.
Communication	 CCTV. Provide at least one outlet in each divided space. CATV/Internal Video. None required, unless specified by installation. PA/Audio. Provide speakers with proper spacing. Telephone. Provide one line with internal two-way communication. Data. Provide data outlets in recessed floor boxes routed to scoreboard, centered under the anticipated scoring table location, but outside the court boundaries. Security. None required.

Table 4-9 Gymnasium/Basketball/Volleyball Courts

Acoustics	For single court modules, reverberation time must equal 1.0 second. For two-court or larger modules, reverberation time must equal 1.8-2.0 seconds. Provide additional acoustical control with sound baffles, banners, and acoustical materials. Provide noise attenuation measures to mitigate acoustical problems resulting from mechanical systems, plumbing systems, and vibration transmitted through the facility structure.
Casework/ Built-in Equipment	 Provide retractable basketball nets/backboards at two per half court or six per full court. Tournament courts only require 2 goals. Breakaway rims must be installed on all goals. Provide volleyball built-in flush floor insert sleeves in each court. Consider floor inserts for gymnastics standards. Motor-operated, vertical-acting (roll-up), divider curtain with manual override. Ensure the motor is easily accessible for maintenance. Provide an electronic scoreboard that is visible to officials, players and spectators. Provide control for scoreboard and divider curtain on side of room opposite of bleachers. Bleachers. Use manually-operated, telescoping bleachers to maximize the flexibility of the space and to allow sideline space for gymnasium events. Provide for accessible seating. Provide game lines on flooring for full- and half-court basketball and volleyball. Provide 6-ft (1.83 m) high attached safety padding with bottom edge on top of floor base on all walls that can be impacted by a player. Provide one pair of 30-second timing clocks for the main court.
Furnishings Fixtures & Equip. (FF&E)	Provide volleyball stanchions, net, standard protective pads, net antenna, and elevated judge's stands. Provide wrestling mat, exercise mat, protective floor coverings with portable rolling stand, seating, scoring table, and chairs.
User-provided Equipment	CCTV cameras per the outlet count.

Table 4-9	Gymnasium/Basketball/Volleyball Courts
-----------	--

Special Req.	 Court size must meet NCAA standards – see Appendix A of this document for a link to an NCAA[®] Basketball Court Diagram. Interior entrance doors into the gym must have vision panels, minimum 5 sq. ft.
	(0.46 sq. m.) each, and ensure visual access from the control counter to the gym entrance. Where line of sight is not possible, CCTV monitoring of gym entrance must be provided.
	• Provide minimum 10 ft. (3.05 m) of unobstructed floor space as a safety zone between the outer edge of the playing area and any feature or obstruction. Provide minimum 12 ft. (3.7 m) side to side and 18 ft. (5.5 m) end to end of unobstructed floor space as a safety zone between the outer edge of the playing area and any adjacent court playing area.
	• Consider moisture control and prevention of condensation on floor surface. Consider under-floor ventilation requirements, under-slab vapor barrier, estimated dew point occurrence, local water table, and local soil conditions.
	 Provide exterior double doors with removable latch post for equipment access. Provide natural light. Skylights are not permitted above wood floors. Mitigate glare on the play and spectator areas. Any glass panels must be a minimum of 18 ft. (5.49 m) above finished floor and 0.5 in. (13 mm) thick, tempered, laminated safety glass.
	• Do not locate windows, doors, or other obstructions within 7 ft. (2.13 m) of all backboard centerlines.
	• Ensure no glazing or lighting can create glare or distraction on the play areas. Also consider cross-court play. Do not use window treatments to mitigate glare.
Occupancy	Staff.
	Customers.
	Participants.
	Spectators.
Min. net m ² (ft ²)	

-

Table 4-10 Gymnasium Storage/Support	Table 4-10	Gymnasium	Storage/Support
--------------------------------------	------------	-----------	-----------------

Description/ Usage	This room accommodates the storage of equipment and supplies, e.g., roll-away basketball goals, volleyball standards, gymnasium floor protective covering, and telescopic platform for maintenance/repair, needed for program support. Coordinate with overhead storage. See equipment requirements listed in Table 4-9.
Ceiling Ht.	10 ft. (3.05 m) minimum.
Finishes	 Walls. Utilize a durable and scrubbable eggshell or satin finish, whichever has higher gloss, for painted CMU or painted gypsum wall board. Floor. Sealed concrete.
Diama Linea	Ceiling. None required.
Plumbing	None required.
HVAC	Provide a system per Chapter 3, "HVAC". In addition, provide 65 degrees F (18 degrees C) minimum, 85 degrees F (29 degrees C) maximum.
Fire Protection	Provide system per Chapter 3, "Fire Protection and Life Safety".
Power	Provide outlets per Chapter 3, "Electrical".
Lighting	Provide system per Chapter 3, "Electrical". Provide 20 ft. candles (200 Lux). Provide fixtures with wire cages or appropriate shatterproof luminaire.
	CATV/Internal Video. None required. PA/Audio. None required. Telephone. None required. Data. None required.
•	Security. None required.
Acoustics	No special provisions required.
Casework/ Built-in Equipment	
Furnishings Fixtures & Equip. (FF&E)	Shelving and storage cabinets.
User-provided Equipment	
Special Req.	The room must be at least 8 ft. (2.44 m) wide and be accessible interior through lockable double doors with kick-plates. Exterior access may also be required when needed for installation program requirements. Consider a coiling roll-up door for the exterior access. Height of doors must be adequate for access of facility maintenance equipment such as scissor lifts. Provide ramp at exterior door to facilitate equipment issue/delivery, if necessary. In addition to the gym storage room, a separate storage area accessible from the exterior may be provided for exterior sports and athletic equipment, e.g., bleachers and soccer goals.
Occupancy	Staff. Customers.

- · · ·	
Description/ Usage	This is typically one large room that is partitionable and can be used for large unit physical training or for multiple smaller classes that require only minimal equipment. Activities/classes include aerobics, martial arts, yoga, etc.
Ceiling Ht.	10 ft. (3.05 m) minimum clear to lowest overhead feature. Provide a 12 ft. (3.66 m) minimum clear height ceiling for facilities with large martial arts programs.
Finishes	Walls. Utilize a durable and scrubbable eggshell or satin finish, whichever has higher gloss, for painted CMU. Painted, double-layer high impact gypsum board on studs is also acceptable. Floor. Maple athletic flooring. Synthetic multipurpose, resilient, athletic flooring may
	be allowed when requested by the Installation and approved by the contacts identified in Chapter 1, "Service Contacts". Flooring must meet "DIN" standards for the specified function per ACSM's <i>Health and Fitness Facility Standards and Guidelines.</i>
	Ceiling. Exposed structure with acoustical spray paint or ACT. If ACT, provide non-sag tiles.
Plumbing	None required. Provide access to electric water coolers.
HVAC	Provide a system per Chapter 3, "HVAC". For ventilation rates, use rates for "Health club/aerobics room" from ANSI/ASHRAE 62.1. Use demand controlled ventilation or heat/enthalpy recovery when cost effective. Temperature operating range is 68 degrees F (20 degrees C) minimum, 74 degrees F (23 degrees C) maximum. Provide high-volume, low-speed (HVLS) ceiling fans, with wall-mounted controls. If space is primarily used for martial arts or other activities that might interfere with the ceiling fans, the fans are not required.
Fire Protection	Provide system per Chapter 3, "Fire Protection and Life Safety".
Power	Provide outlets per Chapter 3, "Electrical". Provide power at TV mounting locations and for sound system.
Lighting	Provide system per Chapter 3, "Electrical". Provide 30 ft. candles (300 Lux) minimum at the floor. To address safety concerns, coordinate lighting design with equipment layout and ensure that equipment users, particularly those using horizontal benches, are not exposed to glare of direct/down lighting. Provide protection for all fixtures when appropriate for specific activity. Provide multi-level switching.
Communication	 CCTV. Provide at least one outlet in each divided space. CATV/Internal Video. Provide outlets for monitors coordinated with their location. PA/Audio. Provide speakers with proper spacing. Telephone. Provide one line with internal two-way communication. Data. Provide data outlets in the walls or in recessed floor boxes. Security. None required.
Acoustics	Reverberation time must equal 1.0 second. Provide noise attenuation measures to mitigate acoustical problems resulting from mechanical systems, plumbing systems, and vibration transmitted through the facilities structure. Provide partition construction with a minimum STC rating of 50 per Chapter 3, "Acoustics".

Table 4-11 Unit PT/Group Exercise Room

Casework/ Built-in Equipment	Provide one acoustical operable partition with minimum STC rating of 45. Partition must be recessed into an alcove.
Equipment	Provide 6 ft. (1.83 m) tall mirrors on at least two walls at a minimum of 18 in. (450 mm) above the floor.
	If required, provide infrastructure and speakers for sound system for each divided space.
	Provide wall- or ceiling-mounted TV brackets in each divided space.
	Provide personal effects storage, such as cubbies, for customers in the room. Consider providing an AED.
Furnishings Fixtures & Equip. (FF&E)	TVs. Provide other fitness equipment as needed: indoor cycling equipment, stair steps, exercise balls, small dumbbells, etc. If required, provide sound system with MP3 and auxiliary input capability.
User-provided Equipment	CCTV cameras per the outlet count.
Special Req.	 Provide vision panel in the door, minimum 5 sq. ft (0.46 sq. m), and consider side lites. Design the rooms to be rectangular to allow for flexibility in use. Provide a method of fastening padding on walls for use during combative sports. Provide acoustical separation from the rest of the facility. Provide natural light where appropriate based on activities in the space—provide glare and heat-gain protection if exterior glazing is provided. Provide some visual connection to the rest of the facility—consider providing interior windows to other exercise modules/circulation areas. If windows are provided, provide blinds. Accommodate queuing of customers in the area immediately outside the entrance. Provide secure storage room with a direct adjacency to store items such as mats, stair steps, wall padding, and other fitness equipment. Storage rooms must either have double doors without astragal or designed as flow-through storage rooms.
Occupancy	Staff. Customers.
Min. net m ² (ft ²)	
C	

Table 4-12 Fitness Area

Description/ Usage	This area is typically the focal point of the facility. The area is divided into four sections: stretching/warm-up/cool-down, free/plate-loaded weights, selectorized (machine) equipment, and cardiovascular equipment. The stretching/warm-up/cool-down area is open space within the larger room. It can also serve as transition areas between the other sections. The cardiovascular equipment area can be located in one or multiple areas throughout the facility. The criteria in this table will apply regardless of equipment location. Fitness Area is adjacent to the equipment repair/receiving area. The free/plate-loaded weights area includes dumbbells, plate racks and plate-loaded equipment, and benches. The selectorized (machine) equipment consists of pin-selected weight equipment. The cardiovascular equipment consists of items such as treadmills, stationary bikes, stair climbers, etc.
Ceiling Ht.	12 ft. (3.66 m) minimum to the lowest element. 14 ft. (4.27 m) is preferred.
Finishes	 Walls. Utilize a durable and scrubbable eggshell or satin finish, whichever has higher gloss, for painted CMU. Provide high-impact wall guards up to 18 in. (450 mm) above finished floor in the free weight area. Floor. Use permanently adhered resilient athletic flooring consisting of dual duometer
	layers of natural and synthetic rubbers, calendared and vulcanized together. The top layer is a non-porous, slip resistant, textured surface; the bottom layer is a cushioned performance layer. In the stretching/warm-up/cool-down spaces, use ¼ in. (6 mm) thickness; in Cardio, Selectorized machine weights, and Free Weight Areas use 3/8 in. (9-10 mm) thickness. Do not use interlocking flooring tiles or movable furnishings such as mats.
	Consider providing a low-profile raised floor in the selectorized and cardiovascular equipment areas to provide flexibility for routing power and data cables for fitness equipment.
	Ceiling. Exposed, painted structure. Consider providing ACT or other acoustical banners and treatments.
Plumbing	Provide a minimum of two electric water coolers.
HVAC	Provide a system per Chapter 3, "HVAC". For ventilation rates, use rates for "Health club/weight rooms" from ANSI/ASHRAE 62.1. Use demand controlled ventilation or heat/enthalpy recovery when cost effective. Temperature operating range is 68 degrees F (20 degrees C) minimum, 74 degrees F (23 degrees C) maximum. Provide high-volume, low-speed (HVLS) ceiling fans, with wall-mounted controls.
Fire Protection	Provide system per Chapter 3, "Fire Protection and Life Safety".
C	

Table 4-12 Fitness Area

Power	Provide outlets per Chapter 3, "Electrical".
	Free weight area: Provide outlets for wall- or ceiling-mounted television monitors.
	Selectorized equipment area: If a fitness tracking system will be provided,
	coordinate equipment outlets with the specific equipment selected. Provide flush-floor
	outlets for commercial-grade equipment in a grid pattern sized appropriately for
	equipment spacing and to accommodate fitness tracking systems. Consider providing
	a raised floor system for power distribution; this is particularly useful in conversion
	projects. See Special Requirements for additional raised floor criteria. Provide outlets
	for wall- or ceiling-mounted television monitors.
	Cardiovascular equipment area: Coordinate equipment outlets with the specific
	equipment selected. Provide flush-floor outlets for commercial-grade equipment in a grid pattern sized appropriately for equipment spacing and to accommodate fitness
	tracking systems. Consider providing a raised floor system for power distribution; this
	is particularly useful in conversion projects. See Special Requirements for additional
	raised floor criteria. Provide dedicated circuits for all treadmills. Coordinate television
	monitor outlet locations with CATV outlet locations and the equipment selected: If
	cardiovascular equipment incorporates monitors, ensure outlets are located
	appropriately, and provide outlets for wall- or ceiling-mounted television monitors as
	necessary to ensure adequate viewing angles for all equipment.
Lighting	Provide system per Chapter 3, "Electrical". Provide 30 ft. candles (300 Lux) uniform
	lighting. To address safety concerns, coordinate lighting design with equipment layout
	and ensure that equipment users, particularly those using horizontal benches, are not
	exposed to glare of direct/down lighting.
Communication	CCTV. Provide outlets as needed for coverage.
	CATV/Internal Video. Provide outlets for wall or ceiling mounted television monitors
	throughout the fitness area. Mount at proper viewing height for cardiovascular
	exercise machines in that area, height as selected by Fitness Area Designer. The quantity and location of the CATV outlets must be determined by the sports fitness
	facility designer and the Installation fitness program manager and must be coordinated
	with the equipment layout. The goal must be to enhance the experience and
	enjoyment of working out in the fitness areas and to have a sufficient number of CATV
	monitors available for comfortable viewing by all users of the fitness area. Consider
	FM sound broadcast of video monitors.
	PA/Audio. Provide PA speakers as needed. Provide a separate audio system with
	speakers as needed for full coverage. Consider separate volume control and separate
	channels for individual activity areas.
	Telephone. None required.
	Data. Provide data outlets in recessed floor boxes in the cardiovascular and
	selectorized equipment areas and entertainment systems. Data to equipment for
	fitness tracking is optional.
	Security. None required.
Acoustics	Reverberation time must equal 1.0-1.3 seconds. Provide noise attenuation measures
	to mitigate acoustical problems resulting from mechanical systems, plumbing systems, and vibration transmitted through the facilities structure.
Casework/	Provide 6 ft. (1.83 m) tall mirrors on at least two walls at a minimum of 18 in. (450 mm)
Built-in	above the floor. One of the two walls must be in the free weight area.
Equipment	Provide 1 ft. 6 in. by 1 ft. 6 in. by 15 in. (0.46 m by 0.46 m by 0.38 m) deep open
-40.6.00	cubbies – quantity to be 50% of number of pieces of fitness equipment.
	Provide wall-mounted bulletin boards.

Table 4-12 Fitness Area

Furnishings Fixtures & Equip. (FF&E)	Fitness equipment must be commercial grade. Equipment lists for each area (cardiovascular, free weights, and selectorized) are provided in the Service documents listed in Chapter 3, "Furnishings and Equipment". Address accessibility issues in equipment selection.
	Provide a free-standing heavy punching bag and a speed bag if a boxing program is included.
	Exercise mats, wall clocks, and trash containers.
	Provide self-serve equipment cleaning supply stations throughout that include disinfectant spray bottles and disposable or reusable towels (may be user provided). Provide AEDs in accordance with Service guidance.
User-provided Equipment	CCTV cameras per the outlet count.
Special Req.	If this space is provided on the second floor, ensure that the elevator is specified to accommodate the fitness equipment.
	The foundation/floor in this space must be designed to accommodate all live and dead loads associated with the equipment.
	Provide storage either within the room or with a direct adjacency to store items such as mats, spare equipment, punching bags, and other sports equipment.
	Provide natural light through the use of windows and/or overhead skylights. Mitigate glare.
	Provide attractive, color coordinated décor that projects a friendly environment. Avoid bland treatments such as a black floor and tan walls. Color selection must coordinate with equipment selected for the space.
	Consider providing a help desk within this space in larger facilities. If provided, locate it within the space in areas not well served by the control counter.
	If provided, the raised floor provides flexibility for routing power and data cables for fitness equipment. Typically, this will be a low-profile access floor.
	If doors are provided, include vision panels, minimum 5 sq. ft. (0.46 sq. m) each, and consider side lites.
Occupancy	Staff. Customers.
Min. net m ² (ft ²)	

Table 4-13	Fitness	Assessment Room
------------	---------	-----------------

Usage customer's fitness level. It is inside or directly adjacent to the fitness spaces and the program manager's office and must include typical office furnishings and fitness testing equipment. Ceiling Ht. 9 ft. (2.74 m) minimum. Finishes Walls. Utilize a durable and scrubbable eggshell or satin finish, whichever has higher gloss, for painted gypsum wall board or wall covering. Fior. Carpet tile with resilient base. Ceiling. ACT. Plumbing None required. HVAC Provide a system per Chapter 3, "HVAC". Include room thermostat that can be adjustable by occupants within the range of 68-78 degrees F (20-25.6 degrees C). Fire Protection Provide system per Chapter 3, "Fire Protection and Life Safety". Power Provide outlets per Chapter 3, "Electrical". Provide a minimum of one quad outlet on at least three walls. Gang outlets with data and telephone. Provide additional dedicated outlets to accommodate the fitness equipment. Lighting Provide system per Chapter 3, "Electrical". Provide 50 ft. candles (500 Lux) of general ambient lighting. Communication CATV. None required. CATVInternal Video: None required. PA/Audio: Provide a speaker. Value: Provide a construction with a minimum STC rating of 45 per Chapter 3, "Acoustics". Casework/ Built-in Built-in Provide a ded, credenza, filing cabinet, desk chair, and two side chairs. Partitions and dividers. <th>Decorintian/</th> <th>This room provides a space for staff to most with sustamers and such state the</th>	Decorintian/	This room provides a space for staff to most with sustamers and such state the
Finishes Walls. Utilize a durable and scrubbable eggshell or satin finish, whichever has higher gloss, for painted gypsum wall board or wall covering. Floor. Carpet tile with resilient base. Ceiling. ACT. Plumbing None required. HVAC Provide a system per Chapter 3, "HVAC". Include room thermostat that can be adjustable by occupants within the range of 68-78 degrees F (20-25.6 degrees C). Fire Protection Provide system per Chapter 3, "Fire Protection and Life Safety". Power Provide outlets per Chapter 3, "Electrical". Provide a minimum of one quad outlet on at least three walls. Gang outlets with data and telephone. Provide additional dedicated outlets to accommodate the fitness equipment. Lighting Provide system per Chapter 3, "Electrical". Provide 50 ft. candles (500 Lux) of general ambient lighting. Communication CCTV. None required. CATV/Internal Video: None required. PA/Audio: Provide a speaker. Data. Provide a least one outlet at the desk area and one outlet at the fitness equipment area. Provide a computer system with internet connectivity at each data outlet location. Security. None required. Acoustics Provide partition construction with a minimum STC rating of 45 per Chapter 3, "Acoustics". Casework/ Built-in Equipment Equip. (FF&E) Fitness testing equipment such as a treadmill or cycle with built-in monitoring sensors/devices.	Description/ Usage	program manager's office and must include typical office furnishings and fitness testing
gloss, for painted gypsum wall board or wall covering. Floor. Carpet tile with resilient base. Ceiling. ACT. Plumbing None required. HVAC Provide a system per Chapter 3, "HVAC". Include room thermostat that can be adjustable by occupants within the range of 68-78 degrees F (2025.6 degrees C). Fire Protection Provide outlets per Chapter 3, "Fire Protection and Life Safety". Power Provide outlets per Chapter 3, "Electrical". Provide a minimum of one quad outlet on at least three walls. Gang outlets with data and telephone. Provide additional dedicated outlets to accommodate the fitness equipment. Lighting Provide system per Chapter 3, "Electrical". Provide 50 ft. candles (500 Lux) of general ambient lighting. Communication CCTV. None required. CATV/Internal Video: None required. PA/Audio: Provide a speaker. Telephone. Provide a computer system with internet connectivity at each data outlet location. Security. None required. Acoustics Provide partition construction with a minimum STC rating of 45 per Chapter 3, "Acoustics". Casework/ Built-in Equipment Furnishings Pfice furniture: desk, credenza, filing cabinet, desk chair, and two side chairs. Privide a key locked door. Provide side lites with blinds next to the door for supervision and security. <	Ceiling Ht.	9 ft. (2.74 m) minimum.
HVAC Provide a system per Chapter 3, "HVAC". Include room thermostat that can be adjustable by occupants within the range of 68-78 degrees F (20-25.6 degrees C). Fire Protection Provide system per Chapter 3, "Fire Protection and Life Safety". Power Provide outlets per Chapter 3, "Electrical". Provide a minimum of one quad outlet on at least three walls. Gang outlets with data and telephone. Provide additional dedicated outlets to accommodate the fitness equipment. Lighting Provide system per Chapter 3, "Electrical". Provide 50 ft. candles (500 Lux) of general ambient lighting. Communication CCTV. None required. PA/Audio: Provide a speaker. Telephone. Provide a computer system with internet connectivity at each data outlet location. Security. None required. Acoustics Provide partition construction with a minimum STC rating of 45 per Chapter 3, "Acoustics". Casework/ Built-in Equipment Equip. (FF&E) Fitness testing equipment such as a treadmill or cycle with built-in monitoring sensors/devices. Scale. User-provided User-provided Computers, printer, and other office equipment as needed. Equipment Provide a key locked door. Provide side lites with blinds next to the door for supervision and security. If this space is provided on the second floor, ensure that the elevator is specified to accommodate the fitness e	Finishes	gloss, for painted gypsum wall board or wall covering. Floor. Carpet tile with resilient base.
adjustable by occupants within the range of 68-78 degrees F (20-25.6 degrees C). Fire Protection Provide system per Chapter 3, "Fire Protection and Life Safety". Power Provide outlets per Chapter 3, "Electrical". Provide a minimum of one quad outlet on at least three walls. Gang outlets with data and telephone. Provide additional dedicated outlets to accommodate the fitness equipment. Lighting Provide system per Chapter 3, "Electrical". Provide 50 ft. candles (500 Lux) of general ambient lighting. Communication CTV. None required. CATV/Internal Video: None required. PA/Audio: Provide a speaker. Telephone. Provide a speaker. Telephone. Provide a least one outlet at the desk area and one outlet at the fitness equipment area. Provide a computer system with internet connectivity at each data outlet location. Security. None required. Casework/ Built-in Equipment Office furniture: desk, credenza, filing cabinet, desk chair, and two side chairs. Partitions and dividers. Fitness testing equipment such as a treadmill or cycle with built-in monitoring sensors/devices. Scale. User-provided Computers, printer, and other office equipment as needed. Equipment Special Req. Provide a key locked door. Provide side lites with blinds next to the door for supervision and security. If this space is provided on the second floor, ensure that the elevator is specified to accommodate the fitness equipment. Occupancy Staff. Customers.	Plumbing	None required.
Power Provide outlets per Chapter 3, "Electrical". Provide a minimum of one quad outlet on at least three walls. Gang outlets with data and telephone. Provide additional dedicated outlets to accommodate the fitness equipment. Lighting Provide system per Chapter 3, "Electrical". Provide 50 ft. candles (500 Lux) of general ambient lighting. Communication CCTV. None required. CATV/Internal Video: None required. PA/Audio: Provide a speaker. Telephone. Provide one line. Data. Provide at least one outlet at the desk area and one outlet at the fitness equipment area. Provide a computer system with internet connectivity at each data outlet location. Security. None required. Acoustics Provide partition construction with a minimum STC rating of 45 per Chapter 3, "Acoustics". Equipment Office furniture: desk, credenza, filing cabinet, desk chair, and two side chairs. Partitions and dividers. Partitions and dividers. Equip. (FF&E) Fitness testing equipment such as a treadmill or cycle with built-in monitoring sensors/devices. Scale. User-provided Equipment Computers, printer, and other office equipment as needed. Equipsion and security. If this space is provided on the second floor, ensure that the elevator is specified to accommodate the fitness equipment. Occupancy Staff. Customers.	HVAC	
least three walls. Gang outlets with data and telephone. Provide additional dedicated outlets to accommodate the fitness equipment. Lighting Provide system per Chapter 3, "Electrical". Provide 50 ft. candles (500 Lux) of general ambient lighting. Communication CCTV. None required. CATV/Internal Video: None required. PA/Audio: Provide a speaker. Telephone. Provide a teast one outlet at the desk area and one outlet at the fitness equipment area. Provide a computer system with internet connectivity at each data outlet location. Security. None required. Acoustics Provide partition construction with a minimum STC rating of 45 per Chapter 3, "Acoustics". Casework/ Built-in Equipment Furnishings Office furniture: desk, credenza, filing cabinet, desk chair, and two side chairs. Fixtures & Partitions and dividers. Furnishings Fitness testing equipment such as a treadmill or cycle with built-in monitoring sensors/devices. Scale. Computers, printer, and other office equipment as needed. Equipment Provide a key locked door. Provide side lites with blinds next to the door for supervision and security. If this space is provided on the second floor, ensure that the elevator is specified to accommodate the fitness equipment. Occupancy Staff.	Fire Protection	Provide system per Chapter 3, "Fire Protection and Life Safety".
ambient lighting. Communication CCTV. None required. CATV/Internal Video: None required. PA/Audio: Provide a speaker. Telephone. Provide one line. Data. Provide at least one outlet at the desk area and one outlet at the fitness equipment area. Provide a computer system with internet connectivity at each data outlet location. Security. None required. Acoustics Provide partition construction with a minimum STC rating of 45 per Chapter 3, "Acoustics". Casework/ Built-in Equipment Office furniture: desk, credenza, filing cabinet, desk chair, and two side chairs. Partitions and dividers. Furnishings Office furniture: desk, credenza, filing cabinet, desk chair, and two side chairs. Partitions and dividers. Equip. (FF&E) Fitness testing equipment such as a treadmill or cycle with built-in monitoring sensors/devices. Scale. User-provided Equipment Computers, printer, and other office equipment as needed. Special Req. Provide a key locked door. Provide side lites with blinds next to the door for supervision and security. If this space is provided on the second floor, ensure that the elevator is specified to accommodate the fitness equipment. Occupancy Staff. Customers.	Power	least three walls. Gang outlets with data and telephone. Provide additional dedicated
CATV/Internal Video: None required. PA/Audio: Provide a speaker. Telephone. Provide one line. Data. Provide at least one outlet at the desk area and one outlet at the fitness equipment area. Provide a computer system with internet connectivity at each data outlet location. Security. None required. Acoustics Provide partition construction with a minimum STC rating of 45 per Chapter 3, "Acoustics". Casework/ Built-in Equipment Office furniture: desk, credenza, filing cabinet, desk chair, and two side chairs. Fixtures & Partitions and dividers. Partitions and dividers. Equip. (FF&E) Fitness testing equipment such as a treadmill or cycle with built-in monitoring sensors/devices. Scale. User-provided Equipment Computers, printer, and other office equipment as needed. Equipment Provide a key locked door. Provide side lites with blinds next to the door for supervision and security. If this space is provided on the second floor, ensure that the elevator is specified to accommodate the fitness equipment. Occupancy Staff. Customers.	Lighting	
Acoustics Provide partition construction with a minimum STC rating of 45 per Chapter 3, "Acoustics". Casework/ Built-in Equipment Office furniture: desk, credenza, filing cabinet, desk chair, and two side chairs. Partitions and dividers. Furnishings Fixtures & Equip. (FF&E) Office furniture: desk, credenza, filing cabinet, desk chair, and two side chairs. Partitions and dividers. Equip. (FF&E) Fitness testing equipment such as a treadmill or cycle with built-in monitoring sensors/devices. Scale. User-provided Equipment Computers, printer, and other office equipment as needed. Special Req. Provide a key locked door. Provide side lites with blinds next to the door for supervision and security. If this space is provided on the second floor, ensure that the elevator is specified to accommodate the fitness equipment. Occupancy Staff. Customers.	Communication	 CATV/Internal Video: None required. PA/Audio: Provide a speaker. Telephone. Provide one line. Data. Provide at least one outlet at the desk area and one outlet at the fitness equipment area. Provide a computer system with internet connectivity at each data outlet location.
Built-in Equipment Furnishings Office furniture: desk, credenza, filing cabinet, desk chair, and two side chairs. Fixtures & Partitions and dividers. Equip. (FF&E) Fitness testing equipment such as a treadmill or cycle with built-in monitoring sensors/devices. Scale. Scale. User-provided Computers, printer, and other office equipment as needed. Equipment Provide a key locked door. Provide side lites with blinds next to the door for supervision and security. If this space is provided on the second floor, ensure that the elevator is specified to accommodate the fitness equipment. Occupancy Staff. Customers.	Acoustics	Provide partition construction with a minimum STC rating of 45 per Chapter 3,
Furnishings Fixtures & Equip. (FF&E) Office furniture: desk, credenza, filing cabinet, desk chair, and two side chairs. Partitions and dividers. Fitness testing equipment such as a treadmill or cycle with built-in monitoring sensors/devices. Scale. User-provided Equipment Computers, printer, and other office equipment as needed. Special Req. Provide a key locked door. Provide side lites with blinds next to the door for supervision and security. If this space is provided on the second floor, ensure that the elevator is specified to accommodate the fitness equipment. Occupancy Staff. Customers.	Casework/ Built-in Equipment	
Equipment Special Req. Provide a key locked door. Provide side lites with blinds next to the door for supervision and security. If this space is provided on the second floor, ensure that the elevator is specified to accommodate the fitness equipment. Occupancy Staff. Customers.	Furnishings Fixtures & Equip. (FF&E)	Partitions and dividers. Fitness testing equipment such as a treadmill or cycle with built-in monitoring sensors/devices.
supervision and security. If this space is provided on the second floor, ensure that the elevator is specified to accommodate the fitness equipment. Occupancy Staff. Customers.	User-provided Equipment	Computers, printer, and other office equipment as needed.
Occupancy Staff. Customers.	Special Req.	supervision and security. If this space is provided on the second floor, ensure that the elevator is specified to
	Occupancy	Staff.
	Min. net m ² (ft ²)	

Table 4-14 Rock Climbing

Description/ Usage	A rock climbing wall is an optional addition, usually to the fitness equipment area or combined with other structured activities. The main uses of climbing walls are threefold: offering instructional programs for new climbers, fitness training or recreation for intermediate through advanced climbers, and climbing competitions. Locate the wall within the facility so that it is a highly visible feature or centerpiece and also serves an advertising function. Ensure direct visual control from the control counter. For renovation projects, if Rock climbing area is not visible from the control counter this space must be included in a lockable room.
Ceiling Ht.	For renovations, accommodate a 20 ft. (6.1 m) minimum-height climbing wall and the specific requirements of the equipment selected. For new projects, accommodate a 25 ft. (7.6 m) minimum-height climbing wall.
Finishes	 Walls. CMU. Basic wall features can include arêtes, dihedrals, overhanging routes, flakes, chimneys, buttresses, and roof. Consider not only the width and height of climbing walls, but also the available depth to create interesting features. Floor. The flooring beneath the climbing wall must be Seamless Rubber Surfacing. 1. Description: Cushioned seamless floor system comprised of a cushioned impact course and colored cap surface, composed of peroxide-cured EPDM and recycled select rubber bonded by a specially formulated polyurethane binder. Completed system must comply with applicable Consumer Product Safety Commission (CPSC) criteria for playground surfacing and the following: a) Tested for shock attenuation under ASTM F1292 and Head Injury Criterion (HIC). b) Tested for slip resistance under ASTM E303. c) Tested for fire resistance under ASTM E44. d) Complies with ABA for wheelchair access. 2. Thickness: Poured-in-place, final thickness of 3.75 in. (93.8 mm). 3. Color: As selected by Architect from manufacturer's full range of standard colors. 4. Primer: As recommended by the manufacturer. 5. Line Marker: Two-component polyurethane as recommended by the manufacturer for demarcation of specific areas or other lines or lanes. 6. Thinner: As recommended by the manufacturer. 7. Acceptable Manufacturers and Products: a) No Fault Industries 'Saf Oek" b) Vitricon 'Vitriturf' c) Approved substitute 8. Installation: a) Areas of Installation: Climbing Wall Landing Surface. b) Proceed only when ambient and surface temperatures are within range recommended by the manufacturer, and substrate condition has been approved by the Installer
	Ceiling. None required.
Plumbing	None required.
HVAC	Provide a system per Chapter 3, "HVAC". For ventilation rates, use rates for "Gym, stadium (play area)" from ANSI/ASHRAE 62.1. Use demand controlled ventilation or heat/enthalpy recovery when cost effective. Temperature operating range is 68 degrees F (20 degrees C) minimum, 78 degrees F (26 degrees C) maximum.
Fire Protection	Provide system per Chapter 3, "Fire Protection and Life Safety".
Power	Provide outlets per Chapter 3, "Electrical".

Table 4-14 Rock Climbing

Lighting Provide system per Chapter 3, "Electrical". Provide 50 ft. candles (500 Lux) with uniform vertical illuminance on climbing surfaces. Metal halide, or high bay high output fluorescent lights are recommended. Coordinate the location of lights with the design of the climbing wall. Lighting must not impair the wall user, e.g., down-lighting fixtures must not be installed directly above the climbing wall. Communication CCTV. If direct line of sight (LOS) is not possible from the control desk, provide an outlet (also see Special Requirements). CATV/Internal Video. None required. PA/Audio. Provide a speaker. Telephone. If direct line of sight (LOS) is not possible from the control desk, provide an emergency callvlarm that sounds at the control counter. Data. None required. Security. None required. Consider manufactured climbing walls. Select the provider based both on service and product features. Accommodate any specific power requirements. Provide a wall-mounted bulletin board in a visible, adjacent area on which appropriate information and materials are posted, e.g., safety and injury guidelines, climbing tips, target heart zone information, and instructions for measuring heart rate. Furnishings CCTV cameras per the outlet count. Equipment Climbing wall, whether custom designed or manufactured, must exhibit a natural rock appearance. Component manufactured limbing competitions. This feature will also allow for climbing wall, whether custom designed or manufactured, must exhibit a natural rock appearance. Component manufactured bolds that mount to the climbing wall surface must be adjustable to accommod		
outlet (also see Special Řequirements). CATV/Internal Video. None required. PA/Audio. Provide a speaker. Telephone. If direct line of sight (LOS) is not possible from the control desk, provide an emergency call/alarm that sounds at the control counter. Data. None required. Acoustics No special provisions required. Casework/ Built-in Equip. Built-in Equip. Consider manufactured climbing walls. Select the provider based both on service and product features. Accommodate any specific power requirements. Provide a wall-mounted bulletin board in a visible, adjacent area on which appropriate information and materials are posted, e.g., safety and injury guidelines, climbing tips, target heart zone information, and instructions for measuring heart rate. Furnishings CCTV cameras per the outlet count. Equip. (FF&E) CLTV cameras per the outlet count. Special Req. Climbing wall, whether custom designed or manufactured, must exhibit a natural rock appearance. Component manufactured holds that mount to the climbing wall surface must be adjustable to accommodate climbing competitions. This feature will also allow for climbing vall during periods of non-use. Safety: If a manufactured climbing wall is used, comply with the manufacturer's guidelines, climbing Wall Association and Association for Challenge Course Technology. Ensure all anchors and other safety devices are installed for safe use. Occupancy Staff. Customers.		uniform vertical illuminance on climbing surfaces. Metal halide, or high bay high output fluorescent lights are recommended. Coordinate the location of lights with the design of the climbing wall. Lighting must not impair the wall user, e.g., down-lighting fixtures
Casework/ Built-in Equip.Consider manufactured climbing walls. Select the provider based both on service and product features. Accommodate any specific power requirements. Provide a wall-mounted bulletin board in a visible, adjacent area on which appropriate information and materials are posted, e.g., safety and injury guidelines, climbing tips, target heart zone information, and instructions for measuring heart rate.Furnishings Fixtures & Equip. (FF&E)CCTV cameras per the outlet count.User-provided EquipmentCCTV cameras per the outlet count.Special Req.Climbing wall, whether custom designed or manufactured, must exhibit a natural rock appearance. Component manufactured holds that mount to the climbing wall surface must be adjustable to accommodate climbing competitions. This feature will also allow for climbing route variations and various types of holds. Provide a separate teaching station. If direct line of sight from the control counter is not possible, provide a means to secure the climbing wall during periods of non-use. Safety: If a manufactured climbing wall is used, comply with the manufacturer's guidelines and safety requirements. Also refer to the following industry groups for more information on safety requirements: Climbing Wall Association and Association for Challenge Course Technology. Ensure all anchors and other safety devices are installed for safe use.OccupancyStaff. Customers.		outlet (also see Special Requirements). CATV/Internal Video. None required. PA/Audio. Provide a speaker. Telephone. If direct line of sight (LOS) is not possible from the control desk, provide an emergency call/alarm that sounds at the control counter. Data. None required.
Built-in Equip.product features. Accommodate any specific power requirements. Provide a wall-mounted bulletin board in a visible, adjacent area on which appropriate information and materials are posted, e.g., safety and injury guidelines, climbing tips, target heart zone information, and instructions for measuring heart rate.Furnishings Fixtures & Equip. (FF&E)CCTV cameras per the outlet count.User-provided EquipmentCCTV cameras per the outlet count.Special Req.Climbing wall, whether custom designed or manufactured, must exhibit a natural rock appearance. Component manufactured holds that mount to the climbing wall surface must be adjustable to accommodate climbing competitions. This feature will also allow for climbing route variations and various types of holds. Provide a separate teaching station. If direct line of sight from the control counter is not possible, provide a means to secure the climbing wall during periods of non-use. Safety: If a manufactured climbing wall is used, comply with the manufacturer's guidelines and safety requirements. Also refer to the following industry groups for more information on safety requirements: Climbing Wall Association and Association 	Acoustics	No special provisions required.
Fixtures & Equip. (FF&E)User-provided EquipmentCCTV cameras per the outlet count.Special Req.Climbing wall, whether custom designed or manufactured, must exhibit a natural rock appearance. Component manufactured holds that mount to the climbing wall surface must be adjustable to accommodate climbing competitions. This feature will also allow for climbing route variations and various types of holds. Provide a separate teaching station. If direct line of sight from the control counter is not possible, provide a means to secure the climbing wall during periods of non-use. Safety: If a manufactured climbing wall is used, comply with the manufacturer's guidelines and safety requirements. Also refer to the following industry groups for more information on safety requirements: Climbing Wall Association and Association for Challenge Course Technology. Ensure all anchors and other safety devices are installed for safe use.OccupancyStaff. Customers.		product features. Accommodate any specific power requirements. Provide a wall-mounted bulletin board in a visible, adjacent area on which appropriate information and materials are posted, e.g., safety and injury guidelines, climbing tips,
EquipmentSpecial Req.Climbing wall, whether custom designed or manufactured, must exhibit a natural rock appearance. Component manufactured holds that mount to the climbing wall surface must be adjustable to accommodate climbing competitions. This feature will also allow for climbing route variations and various types of holds. Provide a separate teaching station. If direct line of sight from the control counter is not possible, provide a means to secure the climbing wall during periods of non-use. 	Fixtures &	
appearance. Component manufactured holds that mount to the climbing wall surface must be adjustable to accommodate climbing competitions. This feature will also allow for climbing route variations and various types of holds.Provide a separate teaching station.If direct line of sight from the control counter is not possible, provide a means to secure the climbing wall during periods of non-use.Safety: If a manufactured climbing wall is used, comply with the manufacturer's guidelines and safety requirements. Also refer to the following industry groups for more information on safety requirements: Climbing Wall Association and Association for Challenge Course Technology. Ensure all anchors and other safety devices are installed for safe use.OccupancyStaff. Customers.		CCTV cameras per the outlet count.
Customers.	Special Req.	 appearance. Component manufactured holds that mount to the climbing wall surface must be adjustable to accommodate climbing competitions. This feature will also allow for climbing route variations and various types of holds. Provide a separate teaching station. If direct line of sight from the control counter is not possible, provide a means to secure the climbing wall during periods of non-use. Safety: If a manufactured climbing wall is used, comply with the manufacturer's guidelines and safety requirements. Also refer to the following industry groups for more information on safety requirements: Climbing Wall Association and Association for Challenge Course Technology. Ensure all anchors and other safety devices are
Min. net m ² (ft ²)	Occupancy	
	Min. net m ² (ft ²)	

Table 4-15 Racquetball Courts

Description/	Racquetball courts generally consist of one or more enclosed courts within a larger
Usage	space that allows circulation, waiting, and spectator viewing. Courts are sized and specified specifically for the game of racquetball (see Special Requirements).
Ceiling Ht.	20 ft. (6.1 m) exactly.
Finishes	 Walls. Pre-manufactured racquetball court side and front walls must be 0.5-in- (13-mm-) thick, balanced, high density dry panel systems with minimum 50 pound density weight panels over 0.5 in. (13 mm) sound cushion layer. Unless building layout precludes the option, provide a shatterproof, tempered glass back wall/door for viewing and officiating. Minimum calculated wall reflectance must be 0.65. See "Acoustics" section of table for additional wall information. Floor. Maple athletic flooring. Flooring must meet "DIN" standards for the specified function per ACSM's <i>Health and Fitness Facility Standards and Guidelines.</i> Ceiling. Pre-manufactured racquetball court ceiling, 0.5-in (13-mm-) thick high density resin core panels.
Plumbing	None Required. Consider access to electric water coolers and toilets.
HVAC	Provide a system per Chapter 3, "HVAC". In addition, provide Summer: 74 degrees F (23 degrees C) at less than 50% RH, and Winter: 68 degrees F (20 degrees C) at less than 60% RH. Ventilating ducts must be installed flush with the ceiling or wall surfaces. Supply and return vents must be located in the rear one-third of the ceiling and/or the upper one-third of the back wall.
Fire Protection	Provide system per Chapter 3, "Fire Protection and Life Safety". Any fire suppression or detection equipment must be protected and flush with the wall or ceiling surface.
Power	None required in courts. Provide convenience outlets per code in the waiting/viewing area.
Lighting	Provide lighting levels for racquetball in accordance with IESNA Class III adjustable up to Class II. Use translucent, impact resistant, nonbreakable, flush mounted protective covers specifically designed for racquetball courts. Light must be evenly distributed throughout the court. Use metal halide fixtures or fixture designed for use with this activity. When court is inside facility and unoccupied, utilize multi-level controls to maintain minimum light level of 50% when fixtures are warming up. For courts with glass walls, the lighting level must be the same on both sides of the glass wall. This reduces glare and allows players to follow the ball as it plays off the glass wall.
Communication	CCTV. Provide at least one outlet in the waiting/viewing area to look into the court. CATV/Internal Video. None required.
	 PA/Audio. Provide a speaker in each court (upper end of back wall preferred) and in the waiting/viewing area. Telephone. None required. Data. None required. Security. None required.
Acoustics	Racquetball separation wall assembly must provide STC 60 rating. To achieve this STC rating and control impact noise, separating wall can either include independent steel frames separated by a 1 in. (25 mm) clear space or can incorporate CMU block wall with steel frames directly attached.
Casework/ Built-in Equipment	Provide mounting sockets and netting for wally ball games on 50% of the courts or per local demand. Provide recessed storage boxes in one sidewall of each court.
Furnishings Fixtures & Equip. (FF&E)	If a waiting/viewing area is included, provide seating for spectators.

User-provided Equipment	CCTV cameras per the outlet count.
Special Req.	Court striping and dimensions must comply with U.S.A. Racquetball Association (USRA) rules. Wall, floor, and ceiling materials and construction must comply with USRA Standard Specifications for Racquetball Court Construction.
	Because of the special air conditioning requirements used for Racquetball courts, design exterior exposed Racquetball courts walls to eliminate wet walls and mildew in accordance with paragraph entitled "Exterior Walls and Mold" of this FC document.
Occupancy	Staff.
	Customers.
	Participants.
	Spectators.
Min. net m ² (ft ²)	

Table 4-16	Men's and W	/omen's Lockers/Dressi	ng
------------	-------------	------------------------	----

D 1 41 4	
Description/ Usage	Separate men's and women's locker/dressing rooms will be used by those participating in fitness/sports activities for changing, dressing, and securing personal effects. It is open and directly adjacent to the toilet/shower facilities. As such, moisture and humidity must be addressed in the locker/dressing rooms.
Ceiling Ht.	10 ft. (3.05 m) minimum except where furred down.
Finishes	Walls. Epoxy or semi-gloss enamel painted CMU or mold-resistant gypsum wallboard.
	Floor. Non-slip porcelain tile with dark-colored epoxy grout. Slope tile to drain
	Ceiling. High humidity-rated, vinyl-faced ACT with a corrosion-resistant supporting grid, or mold-resistant gypsum wallboard with a veneer plaster (level 5) finish and semi-gloss paint.
Plumbing	Provide and locate floor drains as required to ensure proper drainage and no standing water on the floor (this is particularly important in facilities that include a pool). Consider providing an electric water cooler.
HVAC	Provide a HVAC system per Chapter 3, "HVAC" requirements. In addition, provide 70 degrees F (21 degrees C) minimum, 78 degrees F (26 degrees C) maximum. Provide for air flow from the dry side of this space (opposite the adjacent toilet/shower wet side) to the exhaust intakes in the wet area. Provide exhaust in accordance with ANSI/ASHRAE 62.1 requirements for "Locker Rooms". Use heat/enthalpy recovery when cost effective. Provide multi-speed ceiling fans with wall-mounted controls. Make-up air through lockers is combination of ventilation requirements for showers and toilets.
Fire Protection	Provide system per Chapter 3, "Fire Protection and Life Safety".
Power	Provide outlets per Chapter 3, "Electrical". Provide counter-height outlets at the vanity area. Provide power to the hair dryers identified in the built-in equipment. Provide outlets where televisions are required – provide at height of TV.
Lighting	Provide system per Chapter 3, "Electrical". Lighting fixtures must have translucent, damp location, nonbreakable, protective covers. Minimize shadowing at face of lockers.
Communication	 CCTV. None required. CATV/Internal Video. Consider providing CATV outlets for wall or ceiling mounts. PA/Audio. Provide PA speakers as needed for full coverage. Consider providing speakers for the separate audio system. Provide an emergency call/alarm. Telephone. None required. Data. None required. Security. None required.

Table 4-16 Men's and Women's Lockers/Dressing

Casework/ Built-in Equipment	Provide solid plastic (HDPE) lockers and benches. Lockers must be a minimum of 15- in. wide by 24-in. deep (375 mm by 600 mm) with integral minimum 16-in. (400-mm) wide benches (usually part of the locker system). 5% of lockers must be accessible. Accessible benches are required to be adjacent to accessible lockers. Benches must have a minimum of 20 in. (500 mm) to maximum 24 in. (600 mm) in depth; 42 in. (1050 mm) minimum in length; seat height of 17-19 in. (425-475 mm) above the floor.
	Typically provide a mix of full- and half-sized Z-shaped lockers; most facilities provide 2 half-height lockers and 1 full-height locker in every 2 spaces. However, consider the location's climate when determining the ratio of half- to full-sized lockers: Colder climates will require a higher percentage (or 100%) of full-sized lockers to accommodate bulkier cold weather gear. Provide shelves and hooks for coats and hats inside lockers. Steel lockers are not permitted.
	Mount lockers at a level above the floor to ensure operating hardware is easily reachable. Provide a vanity area with a counter and mirror. Provide wall-mounted hair dryers adjacent to this area. Provide one hair dryer for every three shower heads for men and one hair dryer for every two shower heads for women. Provide a full-height wall mirror.
Furnishings Fixtures & Equip. (FF&E)	Provide a scale and a wall clock. Consider providing televisions.
User-provided Equipment	Consider providing a blood pressure monitor.
Special Req.	Provide dropped gypsum board soffits over lockers, or utilize sloped-top lockers to preclude the tops of the lockers being used for storage.
Occupancy	Staff. Customers.
Min. net m ² (ft ²)	



Description/	Separate men's and women's toilet facilities are open and directly adjacent to the
Usage Ceiling Ht.	corresponding gender's locker/dressing and shower areas. 9 ft. (2.74 m) minimum.
Finishes	 Walls. Full height ceramic tile with dark-colored epoxy grout on cementitious backer units at wet walls and ceramic tile wainscots at fixture areas. Epoxy or semi-gloss painted, mold-resistant gypsum wallboard elsewhere. Floor. Non-slip porcelain tile with dark-colored epoxy grout. Slope tile to drain. Ceiling. Vinyl-faced ACT or mold-resistant gypsum wallboard with a veneer plaster (level 5) finish and semi-gloss paint.
Plumbing	Provide lavatories, urinals and water closets in quantities as appropriate for participant count and features included (Indoor Track, multiple basketball courts, etc). Provide wash-out stall urinals, recess-mounted so that top of lip is level with adjacent finished floor. Provide flush-valve wall-mounted water closets. Provide proper drainage (i.e., floor drains and/or perimeter trench drains).
HVAC	Provide system per Chapter 3, "HVAC". In addition, provide 70 degrees F (21 degrees C) minimum, 78 degrees F (26 degrees C) maximum. Provide for air flow from the dry side (adjacent locker/dressing area) to the exhaust intakes in the wet (toilet/shower) area. Provide exhaust in accordance with ANSI/ASHRAE 62.1 requirements for "Toilets-Public".
Fire Protection	Provide system per Chapter 3, "Fire Protection and Life Safety".
Power	Provide outlets per Chapter 3, "Electrical" Provide GFCI outlets at lavatory at counter height.
Lighting	Provide system per Chapter 3, "Electrical". Lighting fixtures must have translucent, damp location, nonbreakable, protective covers with shatterproof lens. Provide lighting directly over lavatories and grooming counters and minimize reflection glare in the mirrors in the overall lighting design.
Communication	 CCTV. None required. CATV/Internal Video. None required. PA/Audio. Provide a speaker. Provide an emergency call/alarm. Telephone. None required. Data. None required. Security. None required.
Acoustics	No special provisions required.
Casework/ Built-in Equipment	Solid-surface countertop supported at both ends and with the front edge supported by galvanized angle reinforcing. Consider use of holes in lavatory countertop for waste disposal – coordinate location of paper towel dispenser. The sink may be either undermount or integral with the counter. Solid plastic (HDPE) toilet and urinal partitions secured at floor and ceiling. Toilet accessories: toilet paper dispensers, paper towel dispenser, trash receptacle, robe and towel hooks, grab bars, feminine hygiene receptacles in women's water closets, seat cover dispensers, and soap dispensers at lavatories. Provide wall-mounted shelves and full-width mirror at the lavatories.
Furnishings Fixtures & Equip. (FF&E)	
User-provided Equipment	

Table 4-17 Men's and Women's Toilets

Special Req.	Design entrances to prevent direct views into this area. Consider providing natural light via frosted skylights or translucent wall building materials.
Occupancy	Staff.
	Customers.
Min. net m ² (ft ²)	

Table 4-18 Men's and Women's Showers

Description/ Usage	These separate male and female areas are directly adjacent to (and may be open to) the corresponding gender's locker/dressing and toilet areas and include private shower and adjacent drying stalls. If the facility includes a pool, the pool entry/exit must be adjacent to this area. Other adjacent functions may include sauna and/or steam room. Shower compartment construction options include constructed separation walls, field-assembled pre-manufactured shower partitions and pre-manufactured solid surface shower compartments. Shower counts are based on 1 per 15 male participants, and 1 per 15 female participants.
Ceiling Ht.	9 ft. (2.74 m) minimum.
Finishes	 Walls. Full height ceramic tile with dark-colored epoxy grout on cementitious backer units. Floor. Non-slip porcelain tile with dark-colored epoxy grout. Slope tile to drain. Ceiling. Mold-resistant gypsum wallboard with a veneer plaster (level 5) finish and epoxy paint.
Plumbing	Provide minimum 42-in- (1050-mm-) wide private shower/drying stalls for men and women. Provide a minimum of one floor drain at each shower stall and additional drains as needed to ensure proper drainage.
HVAC	Provide a system per Chapter 3, "HVAC". In addition, provide 70 degrees F (21 degrees C) minimum, 78 degrees F (26 degrees C) maximum. Provide for air flow from the dry side (adjacent locker/dressing area) to the exhaust intakes in the wet (shower) area. If constructed separation walls are used from floor to ceiling, locate stainless steel exhaust outlets in the ceiling of each space. Locate exhaust outlets in high and low locations within the room but outside of shower area – pull 2/3 of air from high location and 1/3 from low location. Provide minimum exhaust in accordance with ANSI/ASHRAE 62.1 requirements for "Locker/dressing rooms".
Fire Protection	Provide system per Chapter 3, "Fire Protection and Life Safety".
Power	Provide outlets per Chapter 3, "Electrical".
Lighting	Provide system per Chapter 3, "Electrical". Provide 10 ft. candles (100 Lux) of general ambient lighting. Provide recessed fixtures with sealed lenses, rated for wet applications.
Communication	 CCTV. None required. CATV/Internal Video. None required. PA/Audio. Provide a speaker. Provide an emergency call/alarm. Telephone. None required. Data. None required. Security. None required.
Acoustics	No special provisions required.
Casework/ Built-in Equipment	Solid plastic (HDPE) shower partitions secured at floor, wall and ceiling. Consider permanent walls between showers; see Finishes for wall finish. Provide fixed solid plastic benches at drying areas at least 16 in. (400 mm) wide. Provide hooks or towel pins on wall in drying area. If the facility includes a pool, provide swim mats or tiles that are textured, anti-slip, self- draining and raise the walking surface above standing water. Also provide a swim-suit spin-dry unit.
Furnishings Fixtures & Equip. (FF&E)	
User-provided Equipment	

FC 4-740-02N 1 April 2014

Special Req.	Design the space such as to not allow direct views from the public areas into the shower room areas. Consider providing natural light via frosted skylights or translucent wall building materials.
Occupancy	Staff.
	Customers.
Min. net m ² (ft ²)	

Table 4-19 Sauna

Description/	This space is not supported by the Navy . The optional sauna for Marine Corps
Usage	should have an adjacent cool down space and direct access to the shower and locker
g-	spaces. It provides a very hot, dry environment for therapy and relaxation. Provide
	separate male and female rooms as part of or adjacent to male and female toilet and
	shower facilities.
	Consider providing a prefabricated, packaged unit.
Ceiling Ht.	6-1/2 to 7 ft. (1.98 to 2.13 m).
Finishes	Walls. Redwood or cedar panels.
	Floor. Sealed concrete with removable redwood tile "mats."
	Ceiling. Redwood or cedar panels.
Plumbing	Provide a floor drain.
HVAC	Provide a separate dry heat system with individual temperature controls and a timer to
	achieve 170 to 180 degrees F (77 to 82 degrees C) with 5% relative humidity. Provide
	secure controls. Provide passive ventilation to achieve four air changes/hour.
Fire Protection	Provide system per Chapter 3, "Fire Protection and Life Safety".
Power	Provide a dedicated circuit for the heat source.
Lighting	Provide 10 ft. candles (100 Lux) of general ambient lighting. Lighting fixtures must be
	rated for wet applications with ambient temperature rating of at least 180 degrees F
	(82 degrees C)
Communication	CCTV. None required.
	CATV/Internal Video. None required.
	PA/Audio. Provide a speaker. Provide an emergency call/alarm mounted within 36 in.
	(900 mm) of finished floor that sounds at the control counter until reset by the respondent.
	Telephone. None required.
	Data. None required.
	Security. None required.
Acoustics	No special provisions required.
Casework/	Provide solid board cedar or redwood benches. One bench must meet ABA
Built-in	requirements. Provide a wall-mounted room temperature and humidity gauge. Provide
Equipment	hooks.
Furnishings	Provide a water tub and ladle for wet sauna. Provide a wall-mounted clock in this area
Fixtures &	that is visible from the sauna room.
Equip. (FF&E)	
User-provided	
Equipment	
Special Req.	Provide an insulated door with a vision panel and seals to maintain temperature.
	Minimize exposed metal hardware. Ensure no exposed metal fasteners on the benches.
	Use plastic or wood interior door handle. An adjacent cool-down space can serve the sauna and steam room (if provided).
	Include a wall-mounted, solid-composite bench and wall-mounted clothing/towel
	hooks.
Occupancy	Staff.
	Customers.
Min. net m ² (ft ²)	

Table 4-20 Convertible Locker Space

Description/ Usage	The Navy does not support this space. The Marine Corps will only consider this option for Large or Extra Large facilities. This optional area provides locker/dressing space that can be converted to male or female space, as needed, to accommodate tournaments and/or changing demographics. It is a separate room between the male and female locker rooms with double-locked doors into each. The criteria generally follow that in Table 4-16 for the locker/dressing area. This is not additional locker space and will need to be deducted from the overall calculated locker space for the facility.
Ceiling Ht.	10 ft. (3.05 m) minimum except where furred down.
Finishes	Walls. Epoxy or semi-gloss enamel painted CMU or mold-resistant gypsum wallboard.Floor. Non-slip porcelain tile with dark-colored epoxy grout. Slope tile to drain
	Ceiling. High humidity-rated, vinyl-faced ACT with a corrosion-resistant supporting grid, or mold-resistant gypsum wallboard with a veneer plaster (level 5) finish and semi-gloss paint.
Plumbing	Provide floor drains. Consider providing an electric water cooler.
HVAC	Provide a HVAC system per Chapter 3, "HVAC" requirements, and connected to the lighting controls, thereby linking system operation to the lights being on, i.e. the space is occupied, or the lights being off, i.e. the space is unoccupied. The system is to provide normal HVAC operations when lights are on and space is occupied. When lights are off and space is unoccupied system must maintain an "unoccupied exhaust rate" of .06 cfm/sq. ft. (0.0183 m ³ /min./m ²). In addition, system is to provide 70 degrees F (21 degrees C) minimum, 78 degrees F (26 degrees C) maximum. Use heat/enthalpy recovery when cost effective. Provide multi-speed ceiling fans with wall-mounted controls.
Fire Protection	Provide system per Chapter 3, "Fire Protection and Life Safety".
Power	Provide outlets per Chapter 3, "Electrical". Provide counter-height outlets at the vanity area.
Lighting	Provide system per Chapter 3, "Electrical". Lighting fixtures must have translucent, damp location, nonbreakable, protective covers. Minimize shadowing at face of lockers.
Communication	 CCTV. None required. CATV/Internal Video. Consider providing an outlet. PA/Audio. Provide a speaker. Provide an emergency call/alarm. Telephone. Provide one line. Data. Consider providing outlets to support personal fitness tracking devices. Security. None required.
Acoustics	No special provisions required.

Table 4-20 Convertible Locker Space

Casework/ Built-in Equipment	Provide solid plastic (HDPE) lockers and benches. Lockers must be a minimum of 15- in. wide by 24-in. (375 mm by 600 mm) deep with integral minimum 16-in. (400-mm) wide benches (usually part of the locker system). These lockers are daily use only (not rented). Typically provide a mix of full- and half-sized Z-shaped lockers. However, consider the location's climate when determining the ratio of half- to full-sized lockers: Colder climates will require a higher percentage (or 100%) of full-sized lockers to accommodate bulkier cold weather gear. Steel lockers are not permitted. Mount lockers at a level above the floor to ensure operating hardware is easily reachable. Provide a vanity area with a counter and mirror. Provide wall-mounted hair dryers adjacent to this area. Provide one hair dryer for every two shower heads. Provide shelves and hooks for coats and hats. Provide a full-height wall mirror. Consider providing ceiling fans.
Furnishings Fixtures & Equip. (FF&E)	
User-provided Equipment	
Special Req.	The doors into the male and female locker/dressing area must be keyed from both sides. Provide dropped gypsum board soffits over lockers or prefabricated metal top closure to preclude the tops of the lockers being used for storage.
Occupancy	Staff. Customers.
Min. net m ² (ft ²)	

57

Table 4-21 Laundry.

Description/ Usage	The laundry accommodates cleaning and drying of towels and uniforms. Some Installations contract out towel laundry; however, there is still a requirement to provide laundry for uniforms. Locate laundry adjacent to the control counter. It is preferred that the location be on an outside wall.
Ceiling Ht.	9 ft. (2.74 m) minimum.
Finishes	 Walls. Utilize a durable and scrubbable eggshell or satin finish, whichever has higher gloss, for painted CMU or mold-resistant gypsum wallboard. Consider the impacts from carts and the movement of equipment—provide durable finishes, rub rails, and metal/high-impact plastic corner guards. Floor. Sealed concrete, porcelain tile or seamless vinyl. Ceiling. None, vinyl-faced ACT, or epoxy painted mold-resistant gypsum wallboard.
Plumbing	Provide hot and cold water and drain connections to each washer (or washer extractor) and one laundry sink. Provide connections to an ice machine. Provide floor drain at ice machine and at central location in front of washing machines. Coordinate ice machine floor drain location with equipment. Provide utility sink.
HVAC	Provide a system per Chapter 3, "HVAC". Provide ventilation in accordance with ANSI/ASHRAE 62.1 requirements for "Laundry Rooms, Central". Provide separate vents to the outside for the dryers (or tumblers).
Fire Protection	Provide system per Chapter 3, "Fire Protection and Life Safety". Note requirement for one-hour rated construction and 45-minute-rated door with self-closer.
Power	Provide outlets per Chapter 3, "Electrical". Provide a dedicated circuit for each washer (or washer extractor) and for each dryer (or dryer tumbler). If hard-wired (non-plug connected), provide wall-mounted safety disconnect switch within sight of the equipment it controls.
Lighting	Provide system per Chapter 3, "Electrical". Provide 50 ft. candles (500 Lux) of general ambient lighting.
Communication	CCTV. None required. CATV/Internal Video. None required. PA/Audio. Provide one speaker. Telephone. None required. Data. None required. Security. None required.
Acoustics	Provide partition construction with a minimum STC rating of 52 per Chapter 3, Acoustics.
Casework/ Built-in Equipment	Large, high capacity commercial washers and dryers. Provide 1 washer and 2 dryers for Extra Small and Small facilities, 2 washers and 4 dryers for Medium facilities, 3 washers and 6 dryers for Large facilities, and 4 washers and 8 dryers for Extra Large facilities, and 5 washers and 10 dryers for Jumbo facilities. Provide a stainless steel or solid surface built-in table for folding laundry and shelves for clean towel storage. Provide push-button operated ice machine. Provide wall-mounted hanging racks if facility accommodates a large uniform inventory.
Furnishings Fixtures & Equip. (FF&E) User-provided	Provide storage shelves for laundry supplies. Laundry carts.
Equipment	

Table 4-21 Laundry.

Special Req.	 Provide easy access to rear of dryers (or tumblers) to allow maintenance and cleaning of vents (see HVAC). Provide space for storage of laundry carts. Coordinate door openings and dimensions with room layout and equipment sizes, e.g., laundry carts, washers/extractors, dryers/tumblers, and ice machines. Provide acoustical measures to control the noise/vibration of the washers/extractors and dryers/tumblers. The laundry room must not be visible from the lobby area.
Occupancy	Staff.
Min. net m ² (ft ²)	

Table 4-22 Receiving and Equipment Repair/Storage.

Description/ Usage	Provides an area to store, assemble, and repair fitness equipment. It will also be used to store overflow from the control counter/equipment issue storage, such as large or seasonal items. This area is adjacent to the fitness areas.
	There is an option for additional storage for optional programmatic items (such as a boxing ring). If required, this space will usually be part of/adjacent to the receiving and equipment repair area.
Ceiling Ht.	10 ft. (3.05 m) minimum.
Finishes	Walls. Durable materials such as CMU with heavy-duty epoxy paint.
	Floor. Sealed concrete.
	Ceiling. None. Paint the exposed structure.
Plumbing	Provide a work sink with hot and cold water connections and a floor drain.
HVAC	Provide a system per Chapter 3, "HVAC".
Fire Protection	Provide system per Chapter 3, "Fire Protection and Life Safety".
Power	Provide outlets per Chapter 3, "Electrical". Provide additional outlets at the work bench.
Lighting	Provide system per Chapter 3, "Electrical". Provide 30 ft. candles (300 Lux) of general ambient lighting. Provide 50 ft. candles (500 Lux) task lighting at the work bench.
Communication	 CCTV. Provide one outlet. CATV/Internal Video. None required. PA/Audio. Provide a speaker. Telephone. Provide one line with internal two-way communication. Data. Provide one outlet. Security. Provide a door alarm and exterior door bell.
Acoustics	No special provisions required.
Casework/ Built-in Equipment	
Furnishings Fixtures & Equip. (FF&E)	Provide adequate shelving, bins, and open end cubicles for storage of athletic equipment for both in and out of season supplies. Provide workbenches and lockable tool and parts storage cabinet.
User-provided Equipment	CCTV cameras per the outlet count. A computer may be required for maintenance use.
Special Req.	Provide a pair of locking exterior double doors, 4 ft. (1.2 m) wide by 8 ft. (2.4 m) tall each, with flush sills, to facilitate movement of equipment. Consider an electric roll-up door with an exterior transition ramp or a loading dock and associated roadway. Provide an interior pair of locking double doors, 4 ft. (1.2 m) wide by 8 ft. (2.4 m) tall each, to facilitate movement of equipment. Do not combine this space with mechanical or electrical rooms.
Occupancy	Staff. Customers.
Min. net m ² (ft ²)	

Table 4-23 Indoor Track

Description/	The indoor track provides space for running, jogging, and walking. It is usually co-
Usage	located with the gymnasium (see Table 4-9) either surrounding the court safety zone or
	suspended above the gym area or other high-bay space.
	Indoor track requirements:
	Navy. The indoor track is an option depending upon local climate and facility size.
	When provided, Navy indoor tracks must be suspended tracks.
	Marine Corps. The indoor track is an option.
Ceiling Ht.	10 ft. (3.05 m) minimum. If suspended in a high-bay area, the underside of the track structure must be 14 ft. (4.27 m) minimum above the finished floor.
Finishes	Walls. CMU with semi-gloss enamel paint.
	Floor. Resilient, cushioned running surface, such as rubber or urethane.
	Ceiling. Exposed, painted structure.
Plumbing	Provide an electric water cooler in the entrance lobby to the track.
HVAC	The HVAC criteria must match the criteria for the space in which the track is located.
Fire Protection	Provide system per Chapter 3, "Fire Protection and Life Safety".
Power	Provide outlets per Chapter 3, "Electrical". Provide power to a wall-mounted clock and electric water cooler. If cardio fitness equipment is provided, coordinate power
	requirements.
Lighting	The lighting criteria must match the criteria for the space in which the track is located. When located within the gymnasium surrounding the court safety zone, provide lighting levels and controls matching the court it surrounds. When suspended above the gymnasium, provide lighting control with horizontal illuminance: 30 ft. candles (300 lux), $CV = 0.30$ or less (Emax/Emin= 4:1 or less).
Communication	CCTV. Provide outlets for adequate coverage.
	CATV/Internal Video. None required.
	PA/Audio. Provide a speaker.
	Telephone. Provide a telephone line or other emergency call system within or
	adjacent to the running track area.
	Data. None required. Security. None required.
Accuration	
Acoustics	The acoustical criteria must match the criteria for the space in which the track is located.
Casework/	Provide signage to indicate running directions (directions alternate day-to-day).
Built-in	Provide personal effects storage, such as cubbies, for customer use.
Equipment	Bulletin board and digital clock.
Furnishings	Provide storage for towels and personal items.
Fixtures & Equip. (FF&E)	Consider providing cardio fitness equipment, such as treadmills or stair climbers, in unused corners.
User-provided Equipment	CCTV cameras per the outlet count.

Table 4-23 Indoor Track

Special Req.	 The metric unit equivalent for the track distance must be an accurate soft conversion because runners will time themselves based on number of laps; the reference point must be consistent. Track length is based on the inside radius. Lanes are preferred to be 42 in. (1050 mm) wide with an acceptable range from 39 in. (1.07 m) to 42 in. (1.14 m). The turns must have a minimum inside radius of 20 ft. (6.1 m). Consider using banked curves. The height of banked curves on an indoor track should be 1 in. per 1 ft. (25 mm per 300 mm) of track width. When using banked curves, ensure compliance with ABA requirements. Provide "lobby" areas at the entrances to a suspended track so that the doors do not open onto the track area and to provide space for stretching and warm-up. Provide an exercise mat in this area. Provide vision panels in the doors, minimum 5 sq. ft. (0.46 sq. m) each. Ideally, the entry lobbies are to be located near the center of a straight-away. Provide for exterior views if possible or, at a minimum, natural light admission. Mitigate glare and prevent direct sunlight on the track or the gymnasium (if suspended above). Track length and number of lanes varies as follows: Navy. Minimum track distance/size is 1/14 mile (115 m) and two lanes, which will fit over the smallest gymnasium option. In larger facilities, the preferred distance/size is 1/11 mile (146.3 m) in length and three lanes. In Extra Large and Jumbo size facilities, the Navy will include a 1/8-mile (201.2-m), four-lane track.
	four lanes. The minimum track distance/size for add/alter facilities is 1/11 mile (146.3 m) in length and three lanes.Typically, the most space and cost effective location for the indoor track is suspended above the gymnasium. Service-specific size and length criteria for the track is given above, but consider the following when sizing the indoor track:
	• Ensure the suspended track does not interfere with gymnasium play below. The track must not encroach into the clear zones of the gym. Ensure that required adjacencies are not affected by the placement of the track.
	• The facility can be designed to allow the track to extend beyond the gymnasium area and into other high-bay spaces, such as the fitness area. This can make for an interesting architectural feature but will have significant cost implications.
Occupancy	Staff. Customers.
Min. net m ² (ft ²)	

Description/ Usage The optional massage room provides a private space for massage service. It is preferred to be adjacent to the locker/shower facilities. Ceiling Ht. 9 ft. (2.74 m) minimum. Finishes Walls. Utilize a durable and scrubbable eggshell or satin finish, whichever has higher gloss, for painted gypsum wall board. Floor. Non-silp porcelain tile with dark-colored epoxy grout, or resilient flooring with resilient base or porcelain tile with dark-colored epoxy grout, or resilient flooring with resilient base or porcelain tile. Ceiling. ACT. Plumbing Provide a hand-wash sink. Provide floor drain. HVAC Provide a system per Chapter 3, "HVAC". In addition, include room thermostats that can be adjustable by occupants within the range of 72 to 78 degrees F (22 to 26 degrees C). Fire Protection Provide system per Chapter 3, "Electrical". Power Provide outlets per Chapter 3, "Electrical". Pidifing Provide system per Chapter 3, "Electrical". Provide value. Cattrian Video. None required. CATV/Internal Video. None required. CATV/Internal Video. None required. PA/Audio. Provide a spater. Provide an emergency call/alarm that sounds at the control counter until reset by the respondent. Telephone. Provide one line. Data. None required. Security. None required. Security. None required.		
Ceiling Ht. 9 ft. (2.74 m) minimum. Finishes Walls. Utilize a durable and scrubbable eggshell or satin finish, whichever has higher gloss, for painted gypsum wall board. Floor. Non-slip porcelain tile with dark-colored epoxy grout, or resilient flooring with resilient base or porcelain tile. Ceiling. ACT. Plumbing Provide a hand-wash sink. Provide floor drain. HVAC Provide a system per Chapter 3, "HVAC". In addition, include room thermostats that can be adjustable by occupants within the range of 72 to 78 degrees F (22 to 26 degrees C). Fire Protection Provide system per Chapter 3, "Fire Protection and Life Safety". Power Provide outlets per Chapter 3, "Electrical". Lighting Provide outlets per Chapter 3, "Electrical". Provide 50 ft. candles (500 Lux) with indirect light fixtures and provide continuous dimming capability. Communication CCTV. None required. CATV/Internal Video. None required. CATV/Internal Video. None required. Acoustics Provide partition construction with a minimum STC rating of 45 per Chapter 3, "Acoustics". Provide a securable storage cabinet for supplies such as sheets, towels, and massage oil; consider providing a built-in equipment. Unless operated by a concessionaire, provide the following: height-adjustable massage table. Provide a small table for making and verifying appointments. User-provided Equipment	•	
Finishes Walls. Utilize a durable and scrubbable eggshell or satin finish, whichever has higher gloss, for painted gypsum wall board. Floor. Non-slip porcelari tile. Floor. Non-slip porcelatin tile. Ceiling. ACT. Plumbing Provide a hand-wash sink. Provide floor drain. Provide a system per Chapter 3, "HVAC". In addition, include room thermostats that can be adjustable by occupants within the range of 72 to 78 degrees F (22 to 26 degrees C). Fire Protection Provide outlets per Chapter 3, "Fire Protection and Life Safety". Power Provide outlets per Chapter 3, "Electrical". Power Provide outlets per Chapter 3, "Electrical". Provide system per Chapter 3, "Electrical". Communication CCTV. None required. CATV/Internal Video. None required. PA/Audio. Provide a speaker. Provide an emergency call/alarm that sounds at the control counter until reset by the respondent. Telephone. Provide one line. Data. None required. Security. None required. Security. None required. Casework/ Provide clothes hooks. Built-in Provide a soutics". Equipment Provide a soutics". Furnishings Provide a securable storage cabinet for supplies such as sheets, towels, and massage table with adjustable head rest. Provide the following: height-adjustable massage table. Provide a small table for making		
gloss, for painted gypsum wall board. Floor. Non-slip porcelain tile with dark-colored epoxy grout, or resilient flooring with resilient base or porcelain tile. Ceiling. ACT. Plumbing Provide a hand-wash sink. Provide floor drain. HVAC Provide a system per Chapter 3, "HVAC". In addition, include room thermostats that can be adjustable by occupants within the range of 72 to 78 degrees F (22 to 26 degrees C). Fire Protection Provide system per Chapter 3, "Flee Protection and Life Safety". Power Provide system per Chapter 3, "Electrical". Lighting Provide system per Chapter 3, "Electrical". Communication CCTV. None required. AvAudio. Provide a speaker. Provide 50 ft. candles (500 Lux) with indirect light fixtures and provide continuous dimming capability. Communication CCTV. None required. PA/Audio. Provide as peaker. Provide an emergency call/alarm that sounds at the control counter until reset by the respondent. Telephone. Provide one line. Data. None required. Acoustics Provide partition construction with a minimum STC rating of 45 per Chapter 3, "Acoustics". If possible, do not locate this room near noisy spaces as defined in Chapter 3, "Acoustics". Furnishings Fixtures & Equipment Provide a speaker by ovide the following: height-adjustable massage table with adjustable head rest. Provide an adjustable-height wheeled stool for the therapist. Consider providing a massage chair in addition to or in lieu of the massage table. Provide a small table for making and verifying appointments. User-provided Equipment Special Req. Occupancy Staff. Customers.		
resilient base or porcelain tile. Ceiling. ACT. Plumbing Provide a hand-wash sink. Provide floor drain. HVAC Provide a system per Chapter 3, "HVAC". In addition, include room thermostats that can be adjustable by occupants within the range of 72 to 78 degrees F (22 to 26 degrees C). Fire Protection Provide system per Chapter 3, "Fire Protection and Life Safety". Power Provide outlets per Chapter 3, "Electrical". Lighting Provide system per Chapter 3, "Electrical". Communication CCTV. None required. CATV/Internal Video. None required. PA/Audio. Provide a speaker. Provide an emergency call/alarm that sounds at the control counter until reset by the respondent. Telephone. Provide one line. Data. None required. Acoustics Provide partition construction with a minimum STC rating of 45 per Chapter 3, "Acoustics". Casework/ Built-in Equipment Furnishings Fixtures & Provide a securable storage cabinet for supplies such as sheets, towels, and massage oil; consider providing as built-in equipment. Unless operated by a concessionaire, provide the following: height-adjustable massage table with adjustable head rest. Provide an adjustable-height wheeled stool for the therapist. Consider providing a massage chair in addition to or in lieu of the massage table. Provide a small table for making and verifying appointments. User-provided Equipment Special Req. Occupancy Staff. Outomers.	Finishes	gloss, for painted gypsum wall board.
Plumbing Provide a hand-wash sink. Provide floor drain. HVAC Provide a system per Chapter 3, "HVAC". In addition, include room thermostats that can be adjustable by occupants within the range of 72 to 78 degrees F (22 to 26 degrees C). Fire Protection Provide system per Chapter 3, "Fire Protection and Life Safety". Power Provide outlets per Chapter 3, "Electrical". Lighting Provide system per Chapter 3, "Electrical". Provide 50 ft. candles (500 Lux) with indirect light fixtures and provide continuous dimming capability. Communication CCTV. None required. AAVAUIO. Provide a speaker. Provide a memory call/alarm that sounds at the control counter until reset by the respondent. Telephone. Provide one line. Data. None required. Acoustics Provide partition construction with a minimum STC rating of 45 per Chapter 3, "Acoustics". If possible, do not locate this room near noisy spaces as defined in Chapter 3, "Acoustics". Furnishings Fixtures & Biuli-in Provide a securable storage cabinet for supplies such as sheets, towels, and massage oil; consider providing as built-in equipment. Unless operated by a concessionaire, provide the following: height-adjustable massage table with adjustable head rest. Provide an adjustable-height wheeled stool for the therapist. Consider providing a massage chair in addition to or in lieu of the massage table. Provide a small table for making and verifying appointments. User-provided Equipment Staff. Customers.		resilient base or porcelain tile.
HVAC Provide a system per Chapter 3, "HVAC". In addition, include room thermostats that can be adjustable by occupants within the range of 72 to 78 degrees F (22 to 26 degrees C). Fire Protection Provide system per Chapter 3, "Fire Protection and Life Safety". Power Provide outlets per Chapter 3, "Electrical". Lighting Provide system per Chapter 3, "Electrical". Provide 50 ft. candles (500 Lux) with indirect light fixtures and provide continuous dimming capability. Communication CTV. None required. PA/Audio. Provide a speaker. Provide an emergency call/alarm that sounds at the control counter until reset by the respondent. Telephone. Provide one line. Data. None required. Security. None required. Acoustics Provide partition construction with a minimum STC rating of 45 per Chapter 3, "Acoustics". If possible, do not locate this room near noisy spaces as defined in Chapter 3, "Acoustics". Furnishings Provide a securable storage cabinet for supplies such as sheets, towels, and massage oil; consider providing as built-in equipment. Furnishings Provide a securable storage cabinet for making and verifying appointments. User-provided Equipment Special Req. Occupancy Staff. Customers.		Ceiling. ACT.
can be adjustable by occupants within the range of 72 to 78 degrees F (22 to 26 degrees C). Fire Protection Provide system per Chapter 3, "Fire Protection and Life Safety". Power Provide outlets per Chapter 3, "Electrical". Lighting Provide system per Chapter 3, "Electrical". Provide 50 ft. candles (500 Lux) with indirect light fixtures and provide continuous dimming capability. Communication CCTV. None required. CATV/Internal Video. None required. PA/Audio. Provide a speaker. Provide an emergency call/alarm that sounds at the control counter until reset by the respondent. Telephone. Provide one line. Data. None required. Security. None required. Casework/ Provide clothes hooks. Built-in Provide clothes hooks. Equipment Provide a securable storage cabinet for supplies such as sheets, towels, and massage oil; consider providing as built-in equipment. Unless operated by a concessionaire, provide an adjustable-height wheeled stool for the therapist. Consider provide a massage chair in addition to or in lieu of the massage table. Provide a small table for making and verifying appointments. User-provided Equipment Special Req. Coustomers.	Plumbing	Provide a hand-wash sink. Provide floor drain.
Power Provide outlets per Chapter 3, "Electrical". Lighting Provide system per Chapter 3, "Electrical". Provide 50 ft. candles (500 Lux) with indirect light fixtures and provide continuous dimming capability. Communication CCTV. None required. PA/Audio. Provide a speaker. Provide an emergency call/alarm that sounds at the control counter until reset by the respondent. Telephone. Provide one line. Data. None required. Acoustics Provide partition construction with a minimum STC rating of 45 per Chapter 3, "Acoustics". If possible, do not locate this room near noisy spaces as defined in Chapter 3, "Acoustics". Provide clothes hooks. Provide a securable storage cabinet for supplies such as sheets, towels, and massage oil; consider providing as built-in equipment. Furnishings Provide a securable storage cabinet for supplies such as sheets, towels, and massage oil; consider providing as built-in equipment. User-provided Equipment Special Req. Occupancy Staff. Occupancy Staff. Customers.	HVAC	can be adjustable by occupants within the range of 72 to 78 degrees F (22 to 26
Lighting Provide system per Chapter 3, "Electrical". Provide 50 ft. candles (500 Lux) with indirect light fixtures and provide continuous dimming capability. Communication CCTV. None required. CATV/Internal Video. None required. PA/Audio. Provide a speaker. Provide an emergency call/alarm that sounds at the control counter until reset by the respondent. Telephone. Provide one line. Data. None required. Security. None required. Acoustics Provide partition construction with a minimum STC rating of 45 per Chapter 3, "Acoustics". If possible, do not locate this room near noisy spaces as defined in Chapter 3, "Acoustics". Casework/ Provide clothes hooks. Built-in Equipment Furnishings Provide a securable storage cabinet for supplies such as sheets, towels, and massage oil; consider providing as built-in equipment. Unless operated by a concessionaire, provide the following: height-adjustable massage table with adjustable head rest. Provide an adjustable-height wheeled stool for the therapist. Consider providing a massage chair in addition to or in lieu of the massage table. Provide a small table for making and verifying appointments. User-provided Equipment Special Req. Occupancy Occupancy Staff.	Fire Protection	Provide system per Chapter 3, "Fire Protection and Life Safety".
indirect light fixtures and provide continuous dimming capability. Communication CCTV. None required. CATV/Internal Video. None required. PA/Audio. Provide a speaker. Provide an emergency call/alarm that sounds at the control counter until reset by the respondent. Telephone. Provide one line. Data. None required. Security. None required. Acoustics Provide partition construction with a minimum STC rating of 45 per Chapter 3, "Acoustics". If possible, do not locate this room near noisy spaces as defined in Chapter 3, "Acoustics". Casework/ Built-in Equipment Provide a securable storage cabinet for supplies such as sheets, towels, and massage oil; consider providing as built-in equipment. Unless operated by a concessionaire, provide the following: height-adjustable massage table with adjustable head rest. Provide an adjustable-height wheeled stool for the therapist. Consider providing a massage chair in addition to or in lieu of the massage table. Provide a small table for making and verifying appointments. User-provided Equipment Provide a small table for making and verifying appointments. User-provided Equipment Staff. Customers.	Power	Provide outlets per Chapter 3, "Electrical".
CATV/Internal Video. None required. PA/Audio. Provide a speaker. Provide an emergency call/alarm that sounds at the control counter until reset by the respondent. Telephone. Provide one line. Data. None required. Security. None required.AcousticsProvide partition construction with a minimum STC rating of 45 per Chapter 3, "Acoustics". If possible, do not locate this room near noisy spaces as defined in Chapter 3, "Acoustics".Casework/ Built-in EquipmentProvide a securable storage cabinet for supplies such as sheets, towels, and massage oil; consider providing as built-in equipment. Unless operated by a concessionaire, provide the following: height-adjustable massage table with adjustable head rest. Provide an adjustable-height wheeled stool for the therapist. Consider providing a massage chair in addition to or in lieu of the massage table. Provide a small table for making and verifying appointments.User-provided EquipmentStaff. Customers.OccupancyStaff. Customers.	Lighting	
AcousticsProvide partition construction with a minimum STC rating of 45 per Chapter 3, "Acoustics". If possible, do not locate this room near noisy spaces as defined in Chapter 3, "Acoustics".Casework/ Built-in EquipmentProvide clothes hooks.Furnishings Fixtures & Equip. (FF&E)Provide a securable storage cabinet for supplies such as sheets, towels, and massage oil; consider providing as built-in equipment. Unless operated by a concessionaire, provide the following: height-adjustable massage table with adjustable head rest. Provide an adjustable-height wheeled stool for the therapist. Consider providing a massage chair in addition to or in lieu of the massage table. Provide a small table for making and verifying appointments.User-provided EquipmentSpecial Req.OccupancyStaff. Customers.	Communication	 CATV/Internal Video. None required. PA/Audio. Provide a speaker. Provide an emergency call/alarm that sounds at the control counter until reset by the respondent. Telephone. Provide one line. Data. None required.
Casework/ Built-in Equipment Provide clothes hooks. Furnishings Fixtures & Equip. (FF&E) Provide a securable storage cabinet for supplies such as sheets, towels, and massage oil; consider providing as built-in equipment. Unless operated by a concessionaire, provide the following: height-adjustable massage table with adjustable head rest. Provide an adjustable-height wheeled stool for the therapist. Consider providing a massage chair in addition to or in lieu of the massage table. Provide a small table for making and verifying appointments. User-provided Equipment Special Req. Occupancy Staff. Customers.	Acoustics	Provide partition construction with a minimum STC rating of 45 per Chapter 3, "Acoustics". If possible, do not locate this room near noisy spaces as defined in
Fixtures & oil; consider providing as built-in equipment. Equip. (FF&E) Unless operated by a concessionaire, provide the following: height-adjustable massage table with adjustable head rest. Provide an adjustable-height wheeled stool for the therapist. Consider providing a massage chair in addition to or in lieu of the massage table. Provide a small table for making and verifying appointments. User-provided Equipment Special Req. Occupancy Staff. Customers. Customers.	Built-in	
massage table with adjustable head rest. Provide an adjustable-height wheeled stool for the therapist. Consider providing a massage chair in addition to or in lieu of the massage table. Provide a small table for making and verifying appointments. User-provided Equipment Special Req. Occupancy Staff. Customers.	Fixtures &	oil; consider providing as built-in equipment.
Equipment Special Req. Occupancy Staff. Customers.	Equip. (FF&E)	massage table with adjustable head rest. Provide an adjustable-height wheeled stool for the therapist. Consider providing a massage chair in addition to or in lieu of the
Occupancy Staff. Customers.		
Customers.	Special Req.	
Customers.	Occupancy	Staff.
		Customers.
	Min net m ² (ft ²)	

Table 4-24 Massage Room

Table 4-25 Family Changing Room/Family Locker Room

Description/ Usage	This optional space provides separate, individual rooms equipped with changing area, shower, toilet, sink, diaper changing table, and lockers intended to accommodate adults with small children. Locate lockers outside of the changing area(s). Locate near the pool (if provided) or near the parent/child and/or parent/youth areas. Navy only provides this option when the facility includes a pool.
Ceiling Ht.	9 ft. (2.74 m) minimum.
Finishes	Walls. See Tables 4-16, 4-17, and 4-18 for the appropriate finishes.
	Floor. See Tables 4-16, 4-17, and 4-18 for the appropriate finishes.
	Ceiling. See Tables 4-16, 4-17, and 4-18 for the appropriate finishes.
Plumbing	Provide shower stall, lavatory, and water closets. Provide a floor drain.
HVAC	Provide a system per Chapter 3, "HVAC". In addition, provide 70 degrees F (21 degrees C) minimum, 78 degrees F (26 degrees C) maximum. Provide for air flow from the dry side (adjacent locker/dressing area) to the exhaust intakes in the wet (toilet/shower) area. Provide ventilation in accordance with space type "locker rooms" in ANSI/ASHRAE 62.1.
Fire Protection	Provide system per Chapter 3, "Fire Protection and Life Safety".
Power	Provide outlets per Chapter 3, "Electrical". Provide counter-height GFCI outlets at the lavatory.
Lighting	Provide system per Chapter 3, "Electrical". Lighting fixtures must have translucent, damp location, nonbreakable, protective covers. Minimize shadowing at face of lockers. Provide lighting directly over lavatory and consider reflections and glare in the mirrors when designing the overall lighting design. In the shower, provide recessed fixtures with sealed lenses, rated for wet applications.
Communication	CCTV. None required.
	CATV/Internal Video. None required.
	PA/Audio. Provide a speaker. Provide an emergency call/alarm.
	Telephone. None required.
	Data. None required. Security. None required.
Acoustics	No special provisions required.

Table 4-25 Family Changing Room/Family Locker Room

Casework/ Built-in Equipment	Provide solid composite lockers and benches. Lockers must be a minimum of 15-in. wide by 24-in. (375 mm by 600 mm) deep with integral minimum 16-in. (400-mm) wide benches (usually part of the locker system). Typically provide a mix of full- and half- sized Z-shaped lockers. However, consider the location's climate when determining the ratio of half- to full-sized lockers: Colder climates will require a higher percentage (or 100%) of full-sized lockers to accommodate bulkier cold weather gear. Steel lockers are not permitted. Provide Solid plastic (HDPE) countertop. Mount lockers at a level above the floor to ensure operating hardware is easily reachable. Provide a mirror over the lavatory. Provide one wall-mounted hair dryer adjacent to this area. Provide shelves and hooks for coats and hats. Provide a full-height wall mirror. Solid plastic (HDPE) toilet and urinal partitions secured at floor and ceiling. Toilet accessories: toilet paper dispensers, paper towel dispenser with integrated trash receptacle, robe and towel hooks, grab bars, feminine hygiene receptacles in women's water closets, seat cover dispensers, and soap dispensers at lavatories. Provide swim mats or tiles that are textured, anti-slip, self-draining and raise the walking surface above standing water. Also provide a swim-suit spin-dry unit.
Furnishings Fixtures & Equip. (FF&E)	Provide a wall clock.
User-provided Equipment	
Special Req.	Provide direct access to the pool deck. For additional special requirements, see Tables 4-16, 4-17, and 4-18 for the appropriate special requirements.
Occupancy	Staff. Customers.
Min. net m ² (ft ²)	
C	

Table 4-26 Parent/Child Area.

Description/ Usage	For Marine Corps provide a short-term, self-service care room in which parents may watch their children separate from the rest of the facility. There is no fitness component in this room.
	For Navy provide parents/guardians a venue in which to exercise while maintaining direct visual control over their child. Part of the room has fitness equipment for the parent to use while the other part is designated for the children. The two areas are divided by a half-height Plexiglas partition.
Ceiling Ht.	9 ft. (2.74 m) minimum.
Finishes	Walls. Semi-gloss painted gypsum wallboard. Consider wall coverings.
	Floor. Homogeneous resilient sheet flooring with scuff-resistant properties and maintenance consisting of damp mop, no wax, buff only; and resilient base. Exercise area must include permanently adhered resilient athletic flooring consisting of dual duometer layers of natural and synthetic rubbers, calendared and vulcanized together. The top layer is a non-porous, slip resistant, textured surface; the bottom layer is a cushioned performance layer. Total thickness to be 3/8 in. (9-10 mm). Athletic flooring system cannot be accommodated by interlocking flooring tiles or movable furnishings such as mats. Ceiling. ACT.
Plumbing	None required.
HVAC	Provide a system per Chapter 3, "HVAC". For ventilation rates, use rates for "Health club/weight rooms" from ANSI/ASHRAE 62.1. Temperature operating range is 68 degrees F (20 degrees C) minimum, 74 degrees F (23 degrees C) maximum.
Fire Protection	Provide system per Chapter 3, "Fire Protection and Life Safety".
Power	Provide outlets per Chapter 3, "Electrical" in the child area. For safety of the children, the top of the electrical outlet boxes must be 54 in. (1350 mm) above finished floor. Provide flush-floor outlets for commercial-grade fitness equipment and outlets for wall or ceiling mounted television monitors in the fitness area.
Lighting	Provide system per Chapter 3, "Electrical".
Communication	 CCTV. Provide outlets to ensure adequate coverage. CATV/Internal Video. Provide an outlet in the fitness area. Consider providing an outlet in the child area. PA/Audio. Provide a speaker. Provide an emergency call/alarm that sounds at the control counter until reset by the respondent. Telephone. Provide an outlet. Data. Provide an outlet.
	Security. None required.
Acoustics	No special provisions required.
Casework/ Built-in Equip.	Child area: Storage cabinet for children's games and toys.
Furnishings Fixtures & Equip. (FF&E)	Child area: Provide child-sized tables, chairs, and games. Consider providing a TV, multimedia player, and exercise mat. Note, if a TV is included, provide a protective shield to minimize damage to the TV from children and thrown objects. Fitness area: Provide fitness equipment and a TV.
User-provided Equipment	CCTV cameras per the outlet count.

FC 4-740-02N 1 April 2014

Special Req.	For Navy provide the mar resistant Plexiglas partition of shatterproof, 30-in (750-mm-) high, .5-in (13-mm-) thick, and clear to ensure the parent can see the child at all times. Include a centrally-located entry/exit in the partition.	
	Provide vision panel in the door, and consider side lites.	
Occupancy	Staff.	
	Customers.	
	Adults.	
	Children.	
Min. net m ² (ft ²)		

Built-in Equipment	
Casework/	None Required.
	other spaces.
Acoustics	Walls must be acoustically treated to minimize the transmission of sounds from impact to
Communication	Sound system : Flush recessed speakers, 25 watt minimum output rating, capable of reproducing the entire audible range for human speech. Link speakers to paging system.
Communication	Light level: 40 ft. candles (400 Lux) at the floor, minimum.
	recommended.
	Lighting control: Use of occupancy sensors to activate lighting by motion detection, is
Lighting	lighting. Provide fixtures with wire cages.
Lighting	Recommend fluorescent lighting. Lighting must be switched to allow for different levels of
Power	Provide outlets per Chapter 3, "Electrical". Convenience outlets required.
Fire Protection	Provide system per Chapter 3, "Fire Protection and Life Safety". Provide protection for sprinkler heads, exit signs, manual pull stations, and other exposed components; minimize equipment that protrudes into activity space or raise it above 8 ft. (2.44 m) for safety considerations.
	club/weight rooms" from ANSI/ASHRAE 62.1. Temperature operating range is 68 degrees F (20 degrees C) minimum, 74 degrees F (23 degrees C) maximum. Provide high-volume, low-speed (HVLS) ceiling fans, with wall-mounted controls.
Plumbing HVAC	Provide a system per Chapter 3, "HVAC". For ventilation rates, use rates for "Health
Plumbing	Provide a minimum of one electric water cooler.
	of dual duometer layers of natural and synthetic rubbers, calendared and vulcanized together. The top layer is a non-porous, slip resistant, textured surface; the bottom layer is a cushioned performance layer. Ceiling. Open structure is preferred; however, adequate acoustics must be maintained.
	and provision of high-impact wall guards up to 18 in. (450 mm) above finished floor where weights are used. Floor. Use 3/8 in. (9-10 mm) thick permanently adhered resilient athletic flooring consisting
Finishes	Walls. CMU with heavy-duty epoxy or painted, double-layer (impact side) gypsum board,
Ceiling Ht.	14'-0" (4.27 m) minimum.
	 mundane tasks. Better function could have applications in pulling weeds, loading the dishwasher, waxing the car or carrying groceries home from the store. Typical equipment in the Functional Fitness area includes A-frames used for various exercises with bands (similar to TRX Suspension Trainer), individual weight stations, and various kettle balls and other equipment. For Navy, this space may be included as part of the programmed space allotted for "Structured Activities". The Marine Corps' Functional Fitness space is the HITT Center as defined in Table 4-29.
Description/ Usage	Functional training is exercise performed to better enable the participant to move through normal life activities. Functional fitness implies performing exercise in an optimal way, to achieve certain goals that allow improved performance of regular activities outside the gym. This may mean more fluid precise movements, accomplishing necessary activities with the least possible wear and destruction, and remaining pain free in the performance of

Table 4-27	Functional	Fitness
------------	------------	---------

Furnishings Fixtures &	Description	Notes	Quantity
Equip. (FF&E)	Double Power Station (3")/Storage/Stainless	includes rack, bench, platform	1
	Glute/Ham Bench (Split Pad)/Lineal		1
	Step Up Box with Plywood-no logo		1
	Olympic Lifting Bar 20kg 1-1/8" shaft 1800# test Zinc		2
	45# BUMPER PLATE		8
	35# BUMPER PLATE		4
	25# BUMPER PLATE		4
	10# BUMPER PLATE		4
	Olympic Plates-Grip Rubber	4-10, 4-5, 4-2.5	70
	Deluxe Dumbbells	15-60/5# (10 Pair Total)	1
	Triple Tier Dumbbell Rack (15 pr.)	Bottom two levels for DB's, Top level for Kettlebells.	1
	Band Attachments		1
	Vertical Medicine Ball Rack		1
	Kettlebells 5-60/5, 70-100lb/10	15/20/25/30/35/40	165
	Olympic Curl Bar (26 lb.) 5ft. Black		1
	Olympic Spring Lock Collars		3
	Medicine Ball	4/6/8/10/12/15/18/20/25/30 Elite Med Balls	1
	TRX Straps		2
	Power Sled (Plate Loaded) Includes Harness + Belt		1
		double ladder	1
		battling rope 50'	1
		weight liftin bands	1
User-provided Equipment	None.		
Special Req.		ovided. ility due to dropping weights, etc e doors, minimum 5 sq. ft. (0.46 s	
Dccupancy	Staff Customers		
Min. net m ² (ft ²)			

Table 4-28 Auxiliary Gymnasium

Description/ Usage	This is a Marine Corps only required space. This space is used for sports competitions such as basketball, volleyball, wrestling, and indoor soccer. The auxiliary gymnasium can also support instructional functions, informal, intramural, group exercise/fitness functions, and community events. Preferably the Auxiliary gymnasium will be adjacent to the Main gymnasium. If not adjacent, must be near.
Ceiling Ht.	Minimum 25 ft. (7.62 m) clear height to lowest overhead element.
Finishes	 Walls. Provide durable wall system up to 12 ft. (3.66 m) height, such as concrete masonry units (CMU) with heavy-duty epoxy. Above 12 ft. (3.66 m), use semi-gloss enamel and consider acoustic panels. Floor. Maple athletic flooring, 25/32 in. (19.8 mm) thick, must be installed in gymnasiums 6,500 sq. ft. (603.9 sq. m.) or larger. Synthetic multipurpose, resilient, athletic flooring may be allowed when requested by the Installation and approved by the contacts identified in Chapter 1, "Service Contacts". Flooring must meet "DIN" standards for the specified function per ACSM. Ceiling. Exposed, painted structure. Provide acoustical banners.
Plumbing	No plumbing fixtures in the auxiliary gymnasium. Ensure access to nearby electric water coolers.
HVAC	Provide a system per Chapter 3, "HVAC". For ventilation rates, use rates for "Gym, stadium (play area)" from ANSI/ASHRAE 62.1. Use demand controlled ventilation or heat/enthalpy recovery when cost effective. Temperature operating range is 68 degrees F (20 degrees C) minimum, 78 degrees F (26 degrees C) maximum. Provide durable air grill covers and do not place air grills in line with basketball nets. Locate ductwork to avoid trapping balls.
Fire Protection	Provide system per Chapter 3, "Fire Protection and Life Safety". Provide protection for sprinkler heads, exit signs, manual pull stations, and other exposed components; minimize equipment that protrudes into activity space or safety zones near activity spaces, or install component equipment minimum 8 ft. (2.44 m) above finished floor (AFF) for safety considerations.
Power	Provide outlets per Chapter 3, "Electrical". Provide power for the scoreboard; shot clocks; and a high, wall-mounted clock. Consider power requirements for additional lighting for special events.
Lighting	Provide system per Chapter 3, "Electrical". Metal halide or fluorescent high bay with high output lamps. Provide lighting levels for basketball in accordance with IESNA Class III adjustable up to Class II. If the program dictates televised events, provide appropriate IESNA lighting Class of play levels for that specific sport. Provide perimeter compact fluorescents multi-level switched for non-sport activities. Provide keyed light switches. Provide fixtures with wire cages or appropriate shatterproof luminaire. Do not locate fixtures directly above basketball backboards. Do not install high pressure sodium lighting.
Communication	 CCTV. Provide at least one outlet on each wall. CATV/Internal Video. None required. PA/Audio. None required. Telephone. None required. Data. None required. Security. None required.
Acoustics	Reverberation time must equal 1.0 second. Provide noise attenuation measures to mitigate acoustical problems resulting from mechanical systems, plumbing systems, and vibrations transmitted through the facility's structure.

Casework/ Built-in Equipment	 Provide six retractable basketball nets/backboards. Breakaway rims must be installed on all goals. Provide volleyball built-in flush floor insert sleeves in each court. Provide an electronic scoreboard. Provide game lines on flooring for full- and half-court basketball and volleyball. Provide 6-ft- (1.83-m-) high attached safety padding with bottom edge on top of floor base on all walls that can be impacted by a player. Provide an AED.
Furnishings Fixtures & Equip. (FF&E)	Provide volleyball stanchions, net, standard protective pads, and net antenna. Provide wrestling mat, exercise mat, and protective floor coverings.
User-provided Equipment	CCTV cameras per the outlet count.
Special Req.	 Interior entrance doors into the auxiliary gymnasium must have vision panels, minimum 5 sq. ft. (0.46 sq. m) each. Provide a minimum 10 ft. (3.05 m) unobstructed floor space safety zone between the outer edge of the playing area and any feature or obstruction. Consider moisture control and prevention of condensation on floor surface. Consider under-floor ventilation requirements, under-slab vapor barrier, estimated dew point occurrence, local water table, and local soil conditions. Provide exterior double doors with removable latch post for equipment access. Do not locate windows, doors, or other obstructions within 7 ft. (2.14 m) of all backboard centerlines. Ensure no glazing or lighting can create glare or distraction on the play areas.
Occupancy	Staff Customers Participants
Min. net m ² (ft ²)	

Table 4-28 Auxiliary Gymnasium

Table 4-29 High Intensity Tactical Training (HITT) Center

December 1	This is a Marine Corne only required analy				
Description/ Usage	This is a Marine Corps only required space. This is typically one large open space room that is non-partitionable and is used for implementation of the HITT program. Activities/classes such as aerobics, martial arts, and yoga should not be used in this space. This space is the Marine Corps ' Functional Fitness space as defined in Table 4-27.				
Ceiling Ht.	20 ft. (6.1 m) minimum.				
Finishes	 Walls. CMU with heavy-duty epoxy or painted, double-layer (impact side) gypsum board. Floor. Use 3/8 in. (9-10 mm) thick permanently adhered resilient athletic flooring consisting of dual duometer layers of natural and synthetic rubbers, calendared and vulcanized together. The top layer is a non-porous, slip resistant, textured surface; the bottom layer is a cushioned performance layer. Synthetic artificial turf and track are to be installed in centers 2000 sq. ft. (185.8 sq. m.) or larger. HITT logo is to be included on flooring where Olympic lift platform stations will be located. Provide high-impact wall guards up to 18 in. (450 mm) above finished floor. Impact and athletic flooring system cannot be accommodated by interlocking flooring tiles or movable furnishings such as mats. Ceiling. Exposed structure with acoustical spray paint or ACT. If ACT, provide nonsag tiles. 				
Plumbing	Provide a minimum of one electric water cooler				
HVAC	Provide a system per Chapter 3, "HVAC". For ventilation rates, use rates for "Health club/weight rooms" from ANSI/ASHRAE 62.1. Temperature operating range is 68 degrees F (20 degrees C) minimum, 74 degrees F (23 degrees C) maximum. Provide high-volume, low-speed (HVLS) ceiling fans, with wall-mounted controls.				
Fire Protection	Provide system per Chapter 3, "Fire Protection and Life Safety". Provide protection for sprinkler heads, exit signs, manual pull stations, and other exposed components; minimize equipment that protrudes into activity space or raise it above 8 ft. (2.44 m) for safety considerations.				
Power	Provide outlets per Chapter 3, "Electrical".				
Lighting	Provide outlets per Chapter 3, 'Electrical'. Provide system per Chapter 3, 'Electrical''. Provide 50 ft. candles (500 Lux) minimum at the floor. To address safety concerns, coordinate lighting design with equipment layout and ensure that equipment users, particularly those using horizontal benches, are not exposed to glare of direct/down lighting Provide protection for all fixtures and dimming capability.				
Communication	CCTV. Provide at least one outlet on each wall. CATV/Internal Video. Provide at least one outlet for wall-mounted monitor(s). PA/Audio. None required. Telephone. Provide one line with internal two-way communication. Data. Provide at least one outlet. VGA cable outlet below dedicated TV. Security. None required.				
Acoustics	Reverberation time must equal 1.0 second. Provide noise attenuation measures to mitigate acoustical problems resulting from mechanical systems, plumbing systems, and vibrations transmitted through the facilities structure.				
	Provide partition and door construction with a minimum STC rating of 50 per Chapter 3, "Acoustics".				

O	Describe sull us have an at least one well. North and the first in the second state
Casework/ Built-in	 Provide pull-up bars on at least one wall. Number of bars is determined by
Equipment	center size. Diagrams included in Appendix C.
Equipmont	Provide a built-in protective box for the telephone.
	 Provide 9 ft. (2.74 m) high mirrors on at least two non-adjacent walls at a
	minimum of 18 in. (450 mm) above the floor.
	Provide wall TV bracket in each divided space.
	Provide personal effects storage, such as cubbies, for customers in the room.
	Provide an AED.
	 Provide attached wall padding for both ends of rubberized track surface
Furnishings	Fitness equipment must be commercial grade. Equipment counts will vary by
Fixtures &	size based on square footage - a sample equipment list is provided in
Equip. (FF&E)	Appendix C
	 Address accessibility issues in equipment selection.
	 One dedicated TV for Video Analysis usage. TV must have VGA port to
	connect to moveable hardware platform.
	 Provide other combat fitness equipment as needed: power racks, plyometric
	equipment, speed and agility equipment, functional training equipment, kettle
	bells, medicine balls, etc.
	Office equipment: desk and chair
User-provided	CCTV cameras per the outlet count.
Equipment	Desire the second of the first increase Desiring and the fortunity
Special Req.	 Design the rooms to allow for flexibility in use. Provide a method of fastening
	padding on walls for use during sprint/speed training. Provide acoustical
	separation from the rest of the facility.
	Provide protection of all sprinkler heads, fire alarm strobe/speaker, thermostats
	and other similar features.
	 Provide natural light where appropriate—provide glare and heat-gain
	protection if exterior glazing is provided.
	Provide some visual connection to the rest of the facility—consider providing
	interior windows to other exercise modules/circulation areas. If windows are
	provided, provide blinds.
	Accommodate queuing of customers in the area immediately outside the
	entrance.
	Provide secure storage either within the room or with a direct adjacency to
	store items such as speed/agility equipment, cones, ladders, and other fitness
	equipment.
	Provide attractive, color coordinated HITT logo on one main wall. Walls must
	be colored white.
	Color selection for equipment must match HITT logo color.
	• Provide vision panels in the doors, minimum 5 sq. ft. each (0.46 sq. m.), and
	consider side lites.
Occupancy	Staff
2.0	Customers
Min. net m ² (ft ²)	

Table 4-29 High Intensity Tactical Training (HITT) Center

Table 4-30 Indoor Cycling

Description/	Classroom to accommodate indoor cycling classes, which includes an instructor on a				
Usage	bike and participants on bikes as well. These bikes are different from the stationary				
5	bikes utilized in the cardio area.				
	This space may be included as part of the programmed space allotted for "Structured Activities"				
Ceiling Ht.	10'-0" (3.0 m.) minimum to lowest element.				
Finishes	Walls. Painted walls. Coordinate with users to find out any special images such as murals, etc. as well as preferred color (light vs. dark).				
	Floor. Rubber or wood floor typical. Provide flooring that is appropriate and industry standard for indoor cycling classrooms. Strongly recommend use of platforms for the classroom to provide better view of the instructor.				
	Ceiling. Exposed, painted structure. Consider providing ACT or other acoustical banners and treatments.				
Plumbing	Provide an electric water cooler.				
HVAC	Provide a system per Chapter 3, "HVAC". For ventilation rates, use rates for "Health club/weight rooms" from ANSI/ASHRAE 62.1. Temperature operating range is 68 degrees F (20 degrees C) minimum, 74 degrees F (23 degrees C) maximum.				
Fire Protection	Provide system per Chapter 3, "Fire Protection and Life Safety".				
Power	Provide outlets per Chapter 3, "Electrical".				
 Lighting When ceiling heights do not allow pendant mounted or suspended lighting, indir by2 or 2 by 4 lay-in fluorescent fixtures may be used. Direct 2 by 2 or 2 by4 lay-fluorescent fixtures may also be used, but are not recommended due to lower lig quality (excessive glare and static light distribution; e.g. causes greater eye fatig over long periods of time). Lighting must be switched to allow for different levels lighting. Natural light via windows may be provided, but direct sun-light and glar be avoided. Windows providing internal views to other spaces is desirable. Lighting control: Use of occupancy sensors to activate lighting by motion dete recommended. In addition, grouping of lights so that a portion of the lights may turned off, especially if natural daylighting is provided, is required. Independent toggle controls may also be used to control fixtures by groups. Grouping needs be coordinated with user. Light level: 40 ft. candles (400 Lux) at the floor, minimum. 					
Communication	 CCTV/CATV/Internal Video. Provide projectors with screens on the front wall, or plan for up to 3 large screen TV monitors on the front wall. The control for these must also be in the center of the front wall near the instructor. PA/Audio. 1. Provide speakers for main PA system, so that announcements from the desk can be heard in this space. 2. Provide ceiling mounted speakers for high quality music reproduction. If a lay-in ceiling is provided the speakers must be recessed. Speakers must have a 100 watt minimum output rating and must be capable of reproducing CD quality sound. 3. Provide wiring, cabling, and other built-in support for a user provided sound system that will be plugged into the speaker system in the room. Provide the connection for the instructor near the center of the front wall. The instructor will position their stereo equipment close to their bike so they can adjust the music while working out. Telephone. None required. Security. None required. 				

Table 4-30 Indoor Cycling

from other spaces. In addition, this space must be designed for proper acoustics for aerobic and other exercise classes. Aerobic activity will require partitions to be sound rated to 53 STC minimum. Where glass walls are used to enhance interior views, front these walls to interior circulation and not into other activity spaces. One exception is the gymnasium. All other sound performance characteristics are comparable to the Fitness Module. Casework/ Architectural Casework: Provide storage cubicles (cubbies) along one wall of the module for incidental storage during activities: Provide minimum of one cubby for 75% of the total number of participants at room's maximum occupant load (based on 50 sq. ft. (4.6 sq. m.) per person). Cubby design is generally an open face cube in modular "banks" aligned on one wall to counter top height or vertically with the tallest cubicle 5 ft. (1.52 m) above finish floor. Cubbies must be minimum 14 in. by 14 in. (350 mm by350 mm), 18 in. by 18 in. preferred (450 mm by 450 mm) face opening by minimum 15 in. (375 mm) deep. Construct cubbies of ½ in. (12.5 mm) minimum particle board shell with ½ in. (12.5 mm) phywood horizontal shelves. Entire construction veneered with .048 horizontal grade, high pressure plastic laminate. As an alternative, if solid wood or hardwood veneer-core plywood is used throughout, the surfaces may be finished and sealed with a polyurethane, or equal, coating. Cubbies may also be made from a plastic or solid phenolic type material for added durability. The coating must be cleanable and able to withstand moisture without degrading. Edge trim of cubby frames must be solid hardwood (bonded) or 3 mil PVC edging routed into panel edge. Use of plastic laminate edges is not allowed. If counter height, provide solid surfacing counter top with eased edge front and minimum 1 in. (25 mm) tall lip where the counter abuts the wall.							
abuts the wall. Furnishings Fixtures & Equip. (FF&E) User-provided Equipment Special Req. • Design the rooms to allow for flexibility in use. • Provide acoustical separation from the rest of the facility. • Provide secure storage room with a direct adjacency to store fitness equipment. • Per installation request, special lighting or themes may be required. • Provide vision panels in the doors, minimum 5 sq. ft. each (0.46 sq. m.), and consider side lites. Provide a means to darken the vision panels. Occupancy Staff Customers Staff	Casework/ Built-in Equipment	from other spaces. In addition, this space must be designed for proper acoustics for aerobic and other exercise classes. Aerobic activity will require partitions to be sound rated to 53 STC minimum. Where glass walls are used to enhance interior views, front these walls to interior circulation and not into other activity spaces. One exception is the gymnasium. All other sound performance characteristics are comparable to the Fitness Module. Architectural Casework : Provide storage cubicles (cubbies) along one wall of the module for incidental storage during activities: Provide minimum of one cubby for 75% of the total number of participants at room's maximum occupant load (based on 50 sq. ft. (4.6 sq. m.) per person). Cubby design is generally an open face cube in modular "banks" aligned on one wall to counter top height or vertically with the tallest cubicle 5 ft. (1.52 m) above finish floor. Cubbies must be minimum 14 in. by 14 in. (350 mm by350 mm), 18 in. by 18 in. preferred (450 mm by 450 mm) face opening by minimum 15 in. (375 mm) deep. Construct cubbies of ½ in. (12.5 mm) minimum particle board shell with ½ in. (12.5 mm) plywood horizontal shelves. Entire construction veneered with .048 horizontal grade, high pressure plastic laminate. As an alternative, if solid wood or hardwood veneer-core plywood is used throughout, the surfaces may be finished and sealed with a polyurethane, or equal, coating. Cubbies may also be made from a plastic or solid phenolic type material for added durability. The coating must be cleanable and able to withstand moisture without degrading. Edge trim of cubby frames must be solid hardwood (bonded) or 3 mil PVC edging routed into panel edge. Use of plastic laminate edges is not allowed. If counter height, provide solid surfacing counter top with eased edge front and minimum 1 in. (25 mm) tall lip where the counter					
Furnishings Fixtures & Equip. (FF&E) None required. User-provided Equipment None. Special Req. • Design the rooms to allow for flexibility in use. • Provide acoustical separation from the rest of the facility. • Provide secure storage room with a direct adjacency to store fitness equipment. • Per installation request, special lighting or themes may be required. • Provide vision panels in the doors, minimum 5 sq. ft. each (0.46 sq. m.), and consider side lites. Provide a means to darken the vision panels. Occupancy Staff Customers							
User-provided Equipment None. Special Req. Design the rooms to allow for flexibility in use. Provide acoustical separation from the rest of the facility. Provide secure storage room with a direct adjacency to store fitness equipment. Per installation request, special lighting or themes may be required. Provide vision panels in the doors, minimum 5 sq. ft. each (0.46 sq. m.), and consider side lites. Provide a means to darken the vision panels. Occupancy Staff Customers							
 Provide acoustical separation from the rest of the facility. Provide secure storage room with a direct adjacency to store fitness equipment. Per installation request, special lighting or themes may be required. Provide vision panels in the doors, minimum 5 sq. ft. each (0.46 sq. m.), and consider side lites. Provide a means to darken the vision panels. Occupancy Staff Customers 	,	None.					
 Provide secure storage room with a direct adjacency to store fitness equipment. Per installation request, special lighting or themes may be required. Provide vision panels in the doors, minimum 5 sq. ft. each (0.46 sq. m.), and consider side lites. Provide a means to darken the vision panels. Occupancy Staff Customers 	Special Req.	 Design the rooms to allow for flexibility in use. 					
 equipment. Per installation request, special lighting or themes may be required. Provide vision panels in the doors, minimum 5 sq. ft. each (0.46 sq. m.), and consider side lites. Provide a means to darken the vision panels. Occupancy Staff Customers 	•	 Provide acoustical separation from the rest of the facility. 					
 Per installation request, special lighting or themes may be required. Provide vision panels in the doors, minimum 5 sq. ft. each (0.46 sq. m.), and consider side lites. Provide a means to darken the vision panels. Occupancy Staff Customers 							
 Provide vision panels in the doors, minimum 5 sq. ft. each (0.46 sq. m.), and consider side lites. Provide a means to darken the vision panels. Occupancy Staff Customers 							
Consider side lites. Provide a means to darken the vision panels. Occupancy Staff Customers							
Occupancy Staff Customers							
Customers		consider side lites. Provide a means to darken the vision panels.					
	Occupancy	Staff					
Min not $m^2/(\delta t^2)$							
min. net m (it)		Customers					

4-2 HEALTH PROMOTION SPACES.

As defined in Chapter 2, the **Navy** does not provide the Health Promotion spaces within a Fitness Center. Thus, this Section applies to spaces provided only in **Marine Corps** facilities. Tables 4-31 through 4-35 provide the specific design needs for each Health Promotion functional area in a standard Functional Data Sheet format.

Description/ Usage Min. Ceiling Ht.	 Marine Corps required space – required in at least one facility on an installation. Provide a kitchen demonstration island with a range, vegetable sink, and countertop workspace. When provided, the demonstration kitchen must be placed directly adjacent to the classroom that is used for health promotions, and the dividing wall between the kitchen and the classroom must be retractable in order to accommodate large class demonstrations. 12 ft. (3.66 m) minimum. 						
Finishes	Walls. Semi-gloss painted gypsum wallboard.						
	Floor. Provide hard-surface flooring such as seamless vinyl, hard tile or other durable material. Ceiling. ACT.						
Dlumbing							
Plumbing	Provide a two-compartment stainless steel sink with hot and cold water connections.						
HVAC	Provide a system per Chapter 3, "HVAC". Provide appropriate exhaust for range and ovens per code.						
Fire Protection	Provide system per Chapter 3, "Fire Protection and Life Safety".						
Power	Provide outlets per Chapter 3, "Electrical".						
Lighting	Provide system per Chapter 3, "Electrical". Provide 50 ft. candles (500 Lux).						
Communication CCTV. None required.							
CATV/Internal Video. Provide one outlet.							
	PA/Audio. Provide a speaker.						
	Telephone. Provide one outlet.						
	Data. Provide one outlet.						
	Security. None required.						
Acoustics	No special provisions required.						
Casework/	Provide countertop workspace with a two-compartment stainless steel sink and						
Built-in	upper/lower closed storage cabinets. Provide dishwasher and double oven,						
Equipment							
Furnishings	Provide a refrigerator/freezer, microwave, and miscellaneous equipment to						
Fixtures &							
Equip. (FF&E)							
User-provided Equipment							
Special Req.	Provide an angled mirror over the demonstration area to facilitate viewing by students.						
F	or use during project execution by the appropriate Service agency						
Occupancy	Staff.						
	Customers.						
Min. net m ² (ft ²)							
. /							

Table 4-31 Health Promotion Demonstration Kitchen

Table 4-32 Health Promotion Administrative Area

Description/ Usage	Marine Corps required. The administrative offices consist of a mix of private and open office space. The quantity and type of offices are facility specific. Generally speaking, the following office spaces are provided: Program Managers' office, and support staff workstations.					
	The offices must be free from frequent distraction, have a professional appearance, and provide a sense of work place.					
Min. Ceiling Ht.	9 ft. (2.74 m) minimum.					
FinishesWalls. Utilize a durable and scrubbable eggshell or satin finish, whichever has gloss, for painted gypsum wallboard or wall covering. Floor. Carpet tile with resilient base. Ceiling. ACT.						
Plumbing	None required.					
HVAC	Provide a system per Chapter 3, "HVAC".					
Fire Protection	Provide system per Chapter 3, "Fire Protection and Life Safety".					
Power	Provide outlets per Chapter 3, "Electrical". Ensure an adequate number of circuits to power all equipment. Provide a minimum of one quad outlet in closed offices on at least three walls. Gang outlets with data and telephone. Workstations must provide at least one quad outlet per staff. Provide additional outlets as necessary to operate shared equipment such as printers and faxes.					
Lighting	Provide system per Chapter 3, "Electrical".					
Communication	 CCTV. None required. CATV/Internal Video: None required. PA/Audio: Provide a speaker with adjustable volume. Telephone. Provide one line per staff plus one additional line for fax and copier. Data. Provide one outlet per staff plus one outlet for each printer, copier, scanner, etc. Security. None required. 					
Acoustics	Provide partition construction with a minimum STC rating of 45 per Chapter 3, "Acoustics".					
Casework/ Built-in Equipment	Provide shades or blinds at exterior windows for light control. Provide wall-mounted dry-erase boards in select offices and workstations.					
Furnishings Fixtures & Equip. (FF&E)	Private Offices—provide furniture for 100 ft. ² (9.3 m ²) office: desk, credenza, filing cabinet, desk chair, and two side chairs. Workstations—provide furniture for 64 ft. ² (6 m ²) workstation: desk chair and side chair for open offices. Workstation systems furniture must provide adequate space for filing and overhead storage.					
User-provided Equipment						
Special Req.	Locate office on exterior wall and provide windows for natural light admission. Provide shades or blinds at exterior windows for light control. Provide side lites next to the office door for supervision and security.					
Fo	or use during project execution by the appropriate Service agency					
Occupancy	Staff. Customers.					
Min. net m ² (ft ²)						

Table 4-33	Health	Promotion	Classroom/	Training Room
------------	--------	-----------	------------	---------------

Description/ Usage	Marine Corps required. This space may be shared with the fitness center, and not included as a dedicated space. Space is used for conducting classes and training. Classroom sized for 25 persons.					
Ceiling Ht.	9 ft. (2.74 m) minimum.					
Finishes	 Walls. Utilize a durable and scrubbable eggshell or satin finish, whichever has higher gloss, for painted gypsum wallboard or wall covering. Floor. Carpet tile is preferred. Other acceptable materials include stone, terrazzo, porcelain tile, stained concrete, or other hard tile. VCT is not allowed. Ceiling. ACT. 					
Plumbing	No special provisions required.					
HVAC	Provide a system per Chapter 3, "HVAC".					
Fire Protection	Provide system per Chapter 3, "Fire Protection and Life Safety".					
Power	Provide outlets per Chapter 3, "Electrical "and additional outlets necessary to operate portable and dedicated equipment.					
Lighting	Provide per Chapter 3, "Electrical" and include multiple light levels with controls for viewing multimedia presentations.					
Communication	 CCTV. Provide outlets as required for coverage. CATV/Internal Video. Provide one outlet. PA/Audio. Provide a speaker. Telephone. Provide one line. Data. Provide a minimum of two outlets. Consider providing additional outlets for training purposes. Security. None required. 					
Acoustics	Provide partition construction with a minimum STC rating of 49 per Chapter 3, "Acoustics". If possible, do not locate this room near noisy spaces as defined in Chapter 3, "Acoustics".					
Casework/ Built-in Equipment	Provide an electrically operated recessed projection screen and a built-in ceiling multimedia projector mount. Bulletin board with tack surface and dry-erase board.					
Furnishings Fixtures & Equipment (FF&E)	Provide tables, chairs, and an AV cart. Consider providing TV and media player.					
User-provided Equipment	Provide CCTV cameras per the outlet count. Projector and printer.					
Special Requirements	Provide a lockable storage closet with built-in shelves for training materials and floor space for AV cart. Provide a vision panel, minimum 5 sq. ft. (0.46 sq. m.), in the door. Consider use of side lites.					
Occupancy	Staff. Customers.					
Min. net m ² (ft ²)						

Table 4-34 Health Promotion Resource Room/Computer Lab

Description/	Marine Corne required. This room provides apons for staff work, development of					
Description/ Usage						
USuge	includes two computer workstations for computer-based training. It should be located adjacent to the Health Promotion Administrative Area, and it should be					
	buffered visually and acoustically from the public areas.					
Ceiling Ht.	9 ft. (2.74 m) minimum.					
Windows/Doors	Provide windows and doors per Chapter 3, "Windows and Doors and Interior Construction".					
Finishes	Walls. Utilize a durable and scrubbable eggshell or satin finish, whichever has					
	higher gloss, for painted gypsum wallboard or wall covering.					
	Floor. Carpet tile with resilient base.					
	Ceiling. ACT.					
Plumbing	None required.					
HVAC	Provide system per Chapter 3, "HVAC".					
Fire Protection and Life Safety	Provide system per Chapter 3, "Fire Protection and Life Safety".					
Power	Provide system per Chapter 3, "Electrical".					
Lighting	Provide system per Chapter 3, "Electrical".					
Communication	CCTV. None required.					
	CATV/Internal Video. None required.					
	Intercom. Provide system remote.					
Telephone. Provide one line.						
	Data. Provide outlets as required for computers.					
Security System	None required.					
Acoustics	Design space to comply with Chapter 3, "Interior Acoustics", and provide partition construction with a minimum STC rating of 45.					
Casework/	Bookcases for storage of resource materials.					
Built-in						
Equipment						
Type 1 FF&E						
Type 2 FF&E						
Special						
Requirements						
Fo	or use during project execution by the appropriate Service agency					
Occupancy Staff.						
	Customers.					
Min. net m ² (ft ²)						

Description/ Usage	This room accommodates the storage of equipment and supplies needed for classroom training and kitchen demonstrations.					
Ceiling Ht.	9 ft. (2.74 m) minimum.					
Finishes	 Walls. Utilize a durable and scrubbable eggshell or satin finish, whichever has higher gloss, for painted gypsum wall board. Floor. Provide hard-surface flooring matching adjacent rooms such as seamless vinyl, hard tile or other durable material. Ceiling. None required. 					
Plumbing	None required.					
HVAC	Provide a system per Chapter 3, "HVAC".					
Fire Protection	Provide system per Chapter 3, "Fire Protection and Life Safety".					
Power	Provide outlets per Chapter 3, "Electrical".					
Lighting	Provide system per Chapter 3, "Electrical".					
Communication	CCTV. None required. CATV/Internal Video. None required. PA/Audio. None required.					
	Telephone. None required.					
	Data. None required.					
	Security. None required.					
Acoustics	No special provisions required.					
Casework/ Built-in Equipment						
Furnishings Fixtures & Equip. (FF&E)	Shelving and storage cabinets.					
User-provided Equipment						
Special Req.						
Occupancy	Staff. Customers.					

 Table 4-35 Health Promotion Storage/Support

CHAPTER 5 ACTIVITY FIELDS

5-1 INTRODUCTION AND PLANNING ISSUES.

This chapter provides criteria for activity fields, including multipurpose activity field with an encircling running track, softball fields, spectator seating and support buildings. These features may be included as standalone, or as components of a Fitness Center Complex. When programming these fields and support features, different Category Codes apply and funding sources may be different from the Fitness Center. The Contacts provided in Chapter 1, "Service Contacts", will approve the site features and sizes included in the programming and design of each project.

The activity fields should be planned in conjunction with a comprehensive audit of other existing or planned activity fields on the Installation to maximize consolidation and shared efficiencies.

5-1.1 Related Activity Areas.

The following are outdoor activity areas that will benefit from being planned in conjunction with and located in proximity to the activity fields:

- Tennis courts.
- Outdoor basketball courts.
- Other sports fields, as needed.

5-1.2 Shared Efficiencies.

The following are the advantages to combining the softball and multipurpose fields with the related activity areas identified above:

- Shared use of the support building, which includes concessions, toilets, and a press box.
- Shared use of parking.
- Facilitates multi-activity tournaments.
 - Increases awareness of Installation sports and fitness programs.

5-2 **PROGRAM AREAS.**

Table 5-1 lists the program areas of the activity fields, breaking them down by the support building areas and the site areas.

Functional Program Area	Description/Service Exceptions
Support Building	
Concessions	Accommodates the warming and sales of food and drink.
Covered public space	Covered, paved exterior area directly adjacent the concessions service window.
Male toilets	A standard configuration for toilets. This can be expanded if the program and budget allows.
Female toilets	A standard configuration for toilets. This can be expanded if the program and budget allows.
Maintenance bay	Accommodates the storage of a field maintenance vehicle, maintenance supplies, and master lighting controls.
Announcer's Booth/Press box	Second-story space to accommodate up to three observers and the scoreboard controls.
Dry goods storage	Accommodates storage of non-food items such as paper goods.
Sports activity storage	Accommodates storage of sports activity items such as cones and flags.
Building support/vertical circulation	Accommodates building HVAC, janitor's closet, and non-ABA access to the press box.
Fields and Site Spaces	
Multipurpose field and track	Fixed-size field encircled by a 1312 ft (400-meter) running track per Table 5-8.
Softball field	Fixed-size softball field per Table 5-9
Bleacher pads	Standard-size concrete pads and portable, aluminum bleachers.
Lighting zone	Area outside the field and bleacher footprint with high-mast lights to illuminate the track and field to standardized levels.
Scoreboard zone	Area outside the field with an electronic scoreboard.
Paved parking	Usually shared with the Fitness Center, other fields or other facilities.
Unpaved parking	Overflow parking area for sport tournaments or other large group activities.
Site circulation	A mix of hard-surface pathways and grassed areas to connect the various areas of the multipurpose field complex.

Table 5-1 Multipurpose Field Functional Program Areas

5-3 SPACE PROGRAM.

The multipurpose field has a standardized space program as illustrated in Figure 5-1. It is not developed with the Fitness Center's interactive spreadsheet.

Functional Program Area		Standard		Quantity	Total Area	
		ft. ²	m. ²	Quantity	ft. ²	m²
	Concessions*	200	18.6	1	200	18.6
g	Covered public space*	280	26.0	1	280	26.0
Building	Male toilets*	160	14.9	1	160	14.9
uile	Female toilets*	160	14.9	1	160	14.9
t B	Maintenance bay	280	26.0	1	280	26.0
por	Press box	350	32.5	1	350	32.5
Support	Dry goods storage	80	7.4	1	80	7.4
S	Sports activity storage	40	3.7	1	40	3.7
	Building support/vertical circulation	30	2.8	1	30	2.8
		Subtotal -	Net Spaces		1,580	146.8
	Net-to-Gross	s Factor (incl. construction)		15%	237	22.0
		Total Building			1,817	168.8
	Multipurpose field and track	141,570	13,151.9	1	141,570	13,151.9
	Softball field	82,915	7,702.8	1	82,915	7,702.8
Site	Bleacher pads*	6,750	627.1	2	13,500	1,254.2
•	Parking*	450	41.8	38	17,100	1,588.6
	Site circulation*	57,181	5,312.1	1	57,181	5,312.1
			Total Site		312,266	29,009.5
		Total	Project Area		314,083	29,178.3

Figure 5-1 Activity Field Space Program

* If the multipurpose and softball field are part of a larger complex of related activity fields, sizes of these areas may be increased if mission, site and budget allow. Areas without an (*) must not be changed regardless of adjacent functions.

5-4 LOCATION DETERMINANTS.

The location of the activity fields must be coordinated with the Fitness Center location, as described in Chapter 2, "Location Determinants", and the planning issues noted above in Chapter 5. Ensure adequate site space per Figure 5-1.

5-5 LAYOUT AND ADJACENCIES.

The appropriate layout and adjacencies for the multipurpose field and associated buildings are illustrated in Figures 5-2 and 5-3. These diagrams do not convey a building or site shape, and do not include the softball field(s). If softball fields are being included with the Fitness Center and multipurpose field, they should be located to take advantage of common features such as parking, circulation paths and support buildings.

5-5.1 Support Building.

The diagram in Figure 5-2 indicates acceptable relative adjacencies of the support building.

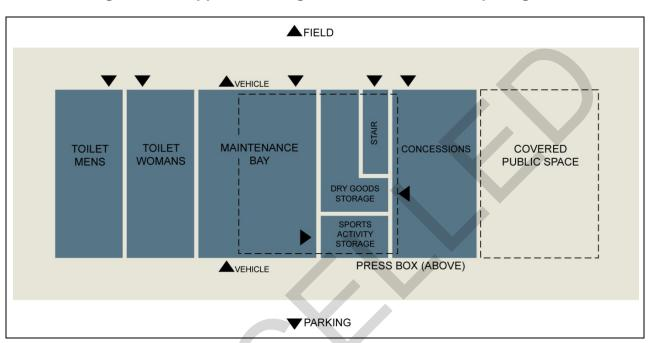


Figure 5-2 Support Building Functional Relationship Diagram

5-5.2 Multipurpose Field and Site.

The diagram in Figure 5-3 indicates acceptable relative adjacencies of the multipurpose field and site spaces.

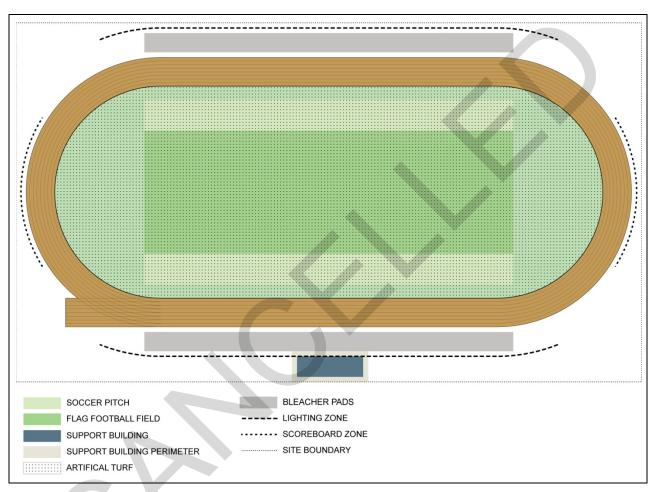


Figure 5-3 Multipurpose Field and Site Functional Relationship Diagram

5-5.3 Space Assessment.

See the Functional Data Sheets in Chapter 5, "Specific Design Criteria", for additional information on the space types and their relationships to each other.

5-6 GENERAL DESIGN CRITERIA.

The design of the multipurpose and softball fields must comply with the design guidance identified in Chapter 3. Additional requirements or exceptions specific to the activity fields are provided here.

5-6.1 Accessibility.

Per *ABA Accessibility Standards,* Section 407.4, the second-story press box space is not required to be accessible as it is not open to the general public, houses less than five persons, and is less than 500 ft² (46.5 m²). Accessible routes are continuous, unobstructed paths connecting all accessible elements and spaces. The accessible route must comply with ABAAS provisions for location, width (minimum 36 in. (900 mm)), passing space, head room, surface, slope (maximum of 1:12 or 8.33%), changes in level, doors, egress, and areas of rescue assistance.

5-6.2 Exterior Lighting.

Provide lighting and control systems per Chapter 3, "Lighting", and the additional criteria identified in Chapter 5, "Specific Design Criteria", which notes field lighting levels and control requirements.

5-7 SITE DESIGN.

The site design, parking and other hard-surface areas, and landscaping of the activity fields must comply with the design guidance identified in Chapter 3. Additional requirements for specific areas of the multipurpose and softball fields are provided in Chapter 5, "Specific Design Criteria".

5-8 SPECIFIC DESIGN CRITERIA.

The specific design needs for each functional area of the activity fields are provided in Tables 5-2 through 5-9 in a standard Functional Data Sheet format.

Description			
Description/ Usage	Space for warming and sale of food and drinks.		
Ceiling Ht.	10 ft. (3.05 m) minimum		
Finishes	Walls. CMU with heavy-duty epoxy paint.		
	Floor. Sealed concrete or seamless vinyl.		
	Ceiling. Painted exposed structure.		
Plumbing	Two-compartment stainless steel sink with hot and cold water supply and a clean-out. Provide a separate hand-washing sink. Floor drain. Provide water connections to the ice machine and soda fountain. Provide hose bibb on exterior wall.		
HVAC	Provide a system per Chapter 3, "HVAC". Provide heat and ventilation only; do not cool. Air Conditioning of this space is only included when approved by the Contacts included in Chapter 1, "Service Contacts".		
Fire Protection	Provide system per Chapter 3, "Fire Protection and Life Safety".		
Power	Provide outlets per Chapter 3, "Electrical". Provide dedicated outlets for the refrigerators, ice machine, and fountain soda machine. Provide countertop-height outlets for point of sale (POS) units, microwave and other food preparation/warming equipment as required.		
Lighting	Provide system per Chapter 3, "Electrical". Provide 40 ft. candles (400 Lux) of general ambient lighting. Provide task lighting of 50 ft. candles (500 Lux) at the food preparation and service areas. Provide an occupancy sensor on the light controls.		
Communication	 CCTV. None required. CATV/Internal Video. None required. PA/Audio. None required. Telephone. Provide one line per POS. Provide at least one additional general purpose phone line. Data. Provide one outlet per POS. Provide additional outlets, as needed, for associated hardware. Security. Consider providing duress alarm control next to the POS units. 		
Acoustics	No special provisions required.		
Casework/ Built-in Equipment	Provide 24-indeep (600 mm) solid surface work-surface counter for food preparation. Provide two solid surface service counters with service windows opening to the public covered space and the side facing the field. Provide coiling doors at the service windows.		
Furnishings Fixtures & Equip. (FF&E)	Provide a menu board; an under-counter, reach-in refrigerator; a freezer, and an ice maker.		
User-provided Equipment	A glass-front, front-loading refrigerated display case; soda fountain machine with under-counter boxed syrup; a microwave; and other food preparation/warming equipment as required by the specific menu. Trash receptacles.		
Special Req.	Provide a minimum 36-in- (900-mm-) wide access door to the dry goods storage room.		
Occupancy	Staff. Customers.		
Min. net m ² (ft ²)			

Description/ Usage	Covered, paved exterior area directly adjacent the concessions service window.			
Ceiling Ht.	10 ft. (3.05 m) minimum.			
Finishes	Walls. None.			
	Floor. Sealed concrete, or brick or stone pavers if budget allows.			
	Ceiling. Painted exposed structure.			
Plumbing	Provide a keyed exterior hose bibb, frost-free as dictated by climatic conditions.			
HVAC	None.			
Fire Protection	Provide system per Chapter 3, "Fire Protection and Life Safety".			
Power	None required.			
Lighting	Provide system per Chapter 3, "Electrical". Provide 15 ft. candles (150 Lux) of general ambient lighting.			
Communication	CCTV. None required.			
	CATV/Internal Video. None required.			
	PA/Audio. None required.			
	Telephone. None required.			
	Data. None required.			
	Security. None required.			
Acoustics	No special provisions required.			
Casework/	Provide an automatic external defibrillator (AED) in an exterior-mounted, recessed			
Built-in Equipment	case with a breakable seal for access.			
Furnishings	Provide trash and recycling receptacles.			
Fixtures &	Flovide trasmand recycling receptacies.			
Equip. (FF&E)				
User-provided				
Equipment				
Special Req.				
Occupancy	Staff.			
	Customers.			
Min. net m ² (ft ²)				
C				

Table 5-3 Covered Public Space.

Usage Ceiling Ht. 1 Finishes V Finishes V P Plumbing M Plumbing M F HVAC P HVAC P F Fire Protection P Power P	Separate ABA-compliant men's and women's toilet facilities that exit directly to the exterior. 10 ft. (3.05 m) minimum. Valls. Semi-gloss enamel painted, mold-resistant gypsum wallboard with a ceramic tile vainscot. Prefer full height ceramic tile walls with integral patterns, especially on wet walls. Use a dark-colored epoxy grout. Floor. Slip-resistant epoxy no seam floor with integrated epoxy base to 6 in. (150 mm) AFF. Ceiling. Mold-resistant gypsum wallboard with a veneer plaster (level 5) finish and epoxy vaint. Male: two floor-mounted urinals, two water closets, and two lavatories. Provide wash-out stall urinals, recess-mounted so that top of lip is level with adjacent finished floor. Female: three water closets and two lavatories. Provide floor drains for proper drainage located under the water closets partitions. Provide floor drains for proper drainage located under the water closets partitions. Provide a system per Chapter 3, "HVAC". Provide heat and ventilation only; do not cool. Provide exhaust in accordance with ANSI/ASHRAE 62.1 requirements. Air Conditioning of his space is only included when approved by the Contacts included in Chapter 1, "Service Contacts". Provide system per Chapter 3, "Fire Protection and Life Safety". Provide outlets per Chapter 3, "Electrical". Provide system per Chapter 3, "Electrical".
Finishes V M M I F A C P P Plumbing M Plumbing M P P P P Fire Protection P Power P Lighting P	 Walls. Semi-gloss enamel painted, mold-resistant gypsum wallboard with a ceramic tile vainscot. Prefer full height ceramic tile walls with integral patterns, especially on wet walls. Use a dark-colored epoxy grout. Floor. Slip-resistant epoxy no seam floor with integrated epoxy base to 6 in. (150 mm) AFF. Ceiling. Mold-resistant gypsum wallboard with a veneer plaster (level 5) finish and epoxy baint. Male: two floor-mounted urinals, two water closets, and two lavatories. Provide wash-out stall urinals, recess-mounted so that top of lip is level with adjacent finished floor. Fernale: three water closets and two lavatories. Provide flush-valve wall-mounted water closets. Provide floor drains for proper drainage located under the water closets partitions. Provide a system per Chapter 3, "HVAC". Provide heat and ventilation only; do not cool. Provide exhaust in accordance with ANSI/ASHRAE 62.1 requirements. Air Conditioning of his space is only included when approved by the Contacts included in Chapter 1, "Service Contacts". Provide system per Chapter 3, "Fire Protection and Life Safety". Provide outlets per Chapter 3, "Electrical". Provide system per Chapter 3, "Electrical".
Finishes V W U F A C P P Plumbing M S F P P P HVAC P F F F F F F F F P P P P P P P P P P P	 vainscot. Prefer full height ceramic tile walls with integral patterns, especially on wet walls. Use a dark-colored epoxy grout. Floor. Slip-resistant epoxy no seam floor with integrated epoxy base to 6 in. (150 mm) AFF. Ceiling. Mold-resistant gypsum wallboard with a veneer plaster (level 5) finish and epoxy base. Male: two floor-mounted urinals, two water closets, and two lavatories. Provide wash-out stall urinals, recess-mounted so that top of lip is level with adjacent finished floor. Fernale: three water closets and two lavatories. Provide flush-valve wall-mounted water closets. Provide floor drains for proper drainage located under the water closets partitions. Provide a system per Chapter 3, "HVAC". Provide heat and ventilation only; do not cool. Provide exhaust in accordance with ANSI/ASHRAE 62.1 requirements. Air Conditioning of his space is only included when approved by the Contacts included in Chapter 1, "Service Contacts". Provide system per Chapter 3, "Fire Protection and Life Safety". Provide outlets per Chapter 3, "Electrical". Provide system per Chapter 3, "Electrical".
Plumbing M S F P P P P P P P P P P P P P P P P P P	 Male: two floor-mounted urinals, two water closets, and two lavatories. Provide wash-out stall urinals, recess-mounted so that top of lip is level with adjacent finished floor. Female: three water closets and two lavatories. Provide flush-valve wall-mounted water closets. Provide floor drains for proper drainage located under the water closets partitions. Provide keyed hose bibbs with hot and cold water. Provide a system per Chapter 3, "HVAC". Provide heat and ventilation only; do not cool. Provide exhaust in accordance with ANSI/ASHRAE 62.1 requirements. Air Conditioning of his space is only included when approved by the Contacts included in Chapter 1, "Service Contacts". Provide system per Chapter 3, "Fire Protection and Life Safety". Provide outlets per Chapter 3, "Electrical". Provide system per Chapter 3, "Electrical".
Fire Protection P Power P Lighting P	 stall urinals, recess-mounted so that top of lip is level with adjacent finished floor. Female: three water closets and two lavatories. Provide flush-valve wall-mounted water closets. Provide floor drains for proper drainage located under the water closets partitions. Provide keyed hose bibbs with hot and cold water. Provide a system per Chapter 3, "HVAC". Provide heat and ventilation only; do not cool. Provide exhaust in accordance with ANSI/ASHRAE 62.1 requirements. Air Conditioning of his space is only included when approved by the Contacts included in Chapter 1, "Service Contacts". Provide system per Chapter 3, "Fire Protection and Life Safety". Provide outlets per Chapter 3, "Electrical". Provide system per Chapter 3, "Electrical".
Fire Protection P Power P Lighting P	Provide exhaust in accordance with ANSI/ASHRAE 62.1 requirements. Air Conditioning of his space is only included when approved by the Contacts included in Chapter 1, "Service Contacts". Provide system per Chapter 3, "Fire Protection and Life Safety". Provide outlets per Chapter 3, "Electrical". Provide system per Chapter 3, "Electrical".
Power P Lighting P	Provide outlets per Chapter 3, "Electrical". Provide system per Chapter 3, "Electrical". Lighting fixtures must have translucent, damp
Lighting P	Provide system per Chapter 3, "Electrical". Lighting fixtures must have translucent, damp
lo	Provide system per Chapter 3, "Electrical". Lighting fixtures must have translucent, damp
	ocation, nonbreakable, protective covers with shatterproof lens. Provide lighting directly over lavatories and grooming counters and minimize reflection glare in the mirrors in the overall lighting design.
C P T D	CCTV. None required. CATV/Internal Video. None required. PA/Audio. None required. Telephone. None required. Data. None required. Security. None required.
Acoustics N	lo special provisions required.
Built-in s Equipment w P c T d d	Provide solid-surface lavatory countertops supported at both ends and with the front edge supported by galvanized angle reinforcing. Consider use of holes in lavatory countertop for vaste disposal – coordinate location of paper towel dispenser. The sink must be integral with the counter. As an option, consider stainless steel wash trough-style lavatories. Provide stainless steel, solid plastic (HDPE) toilet and urinal partitions secured at floor and ceiling. Foilet accessories must be stainless steel and include: toilet paper dispensers, paper towel dispenser, trash receptacle, robe and towel hooks, grab bars, feminine hygiene receptacles in women's water closets, seat cover dispensers, and soap dispensers at lavatories. Provide full-width mirror at the lavatories.
Furnishings Fixtures & Equip. (FF&E)	
User-provided Equipment	
Special Req. E	Exterior doors must have a keyed lockset that is lockable from the exterior only.

Table 5-4 Men's and Women's Toilets

Occupancy	Staff. Customers.
Min. net m ² (ft ²)	

Table 5-4 Men's and Women's Toilets

Table 5-5 Maintenance Bay

Description/	Change for field maintenance equipment including truck field groomer, and main
Description/ Usage	Space for field maintenance equipment, including truck, field groomer, and main access for field lighting.
Ceiling Ht.	10 ft. (3.05 m) minimum.
Finishes	Walls. CMU with heavy-duty epoxy paint.
	Floor. Sealed concrete.
	Ceiling. Painted exposed structure.
Plumbing	Provide floor drain with a filter-cartridge-style oil/water separator. Provide exterior hose bibb.
HVAC	Provide a system per Chapter 3, "HVAC". Provide heat and ventilation only; do not cool.
Fire Protection	Provide system per Chapter 3, "Fire Protection and Life Safety".
Power	Provide outlets per Chapter 3, "Electrical".
Lighting	Provide system per Chapter 3, "Electrical". Provide an occupancy sensor on the light controls. Provide wire guards or lens protection on fixtures.
Communication	CCTV. None required.
	CATV/Internal Video. None required.
	PA/Audio. None required.
	Telephone. None required.
	Data. None required.
	Security. None required.
Acoustics	No special provisions required.
Casework/	Provide lockable cabinets for cleaning supplies.
Built-in	Provide two overhead doors on opposite sides of the bay to allow drive-through with
Equipment	the maintenance vehicle. Provide one separate personnel door to the side of one of the overhead doors. All doors must be lockable.
Furnishings	Provide workbenches and lockable tool and parts storage cabinet.
Fixtures &	
Equip. (FF&E)	
User-provided Equipment	Synthetic turf groomer.
Special Req.	Place the master control panel for the field lights and irrigation system in this space.
	Provide a paved approach outside the overhead doors, where equipment can be hosed-off prior to entering the bay
Occupancy	Staff.
	Customers.
Min. net m ² (ft ²)	

Description/ Usage	Second-story space to accommodate observers and scoreboard controls.	
Ceiling Ht.	10 ft. (3.05 m) minimum.	
Finishes	Walls. CMU with heavy-duty epoxy paint.	
	Floor. Sealed concrete or seamless vinyl.	
	Ceiling. ACT or painted gypsum board.	
Plumbing	None required.	
HVAC	Provide a system per Chapter 3, "HVAC". Provide ventilation only; do not heat or cool.	
Fire Protection	Provide system per Chapter 3, "Fire Protection and Life Safety".	
Power	Provide outlets per Chapter 3, "Electrical". Provide dedicated power to the wireless scoreboard controls.	
Lighting	Provide system per Chapter 3, "Electrical". Provide an occupancy sensor on the light controls.	
Communication		
	CATV/Internal Video. None required.	
	PA/Audio. Where required in project scope, provide public address system with	
	speakers to project sound to spectator's area(s). Telephone. Provide one line.	
	Data. Wireless scoreboard controller.	
	Security. None required.	
Acoustics	No special provisions required.	
Casework/	Provide a seated-height solid surface countertop at field-side window.	
Built-in		
Equipment		
Furnishings	Three chairs. Provide the control panel for the wireless scoreboard. Wireless	
Fixtures &	scoreboard controls to include a game timer/clock, home and visitor scores, and	
Equip. (FF&E)	quarter and half indicators.	
User-provided Equipment		
Special Req.	Provide lockable, horizontal sliding windows facing the multipurpose field for the full- width of the wall. The window sill must be at the seated-height countertop and the glazed area must extend to 78 in. (1950 mm) above finished floor. If the support building serves multiple activity fields, provide a counter and windows on each side that faces a field.	
Occupancy	Staff.	
	Customers.	
Min. net m ² (ft ²)		

Table 5-6 Announcer's Booth/Press Box

Table 5-7 Dry Goods and Sports Activity Storage

Description/	Accommodates separate storage spaces for dry food service supplies such as paper	
Usage	goods (not for food storage) and sports activity items such as cones and flags.	
Ceiling Ht.	10 ft. (3.05 m) minimum.	
Finishes	Walls. CMU with heavy-duty epoxy paint.	
	Floor. Slip-resistant sealed concrete.	
	Ceiling. Painted exposed structure.	
Plumbing	None required.	
HVAC	Provide a system per Chapter 3, "HVAC". Provide ventilation only; do not heat or cool.	
Fire Protection	Provide system per Chapter 3, "Fire Protection and Life Safety".	
Power	Provide outlets per Chapter 3, "Electrical".	
Lighting	Provide system per Chapter 3, "Electrical". Provide an occupancy sensor on the light controls. Provide wire guard or lens protection on fixtures.	
Communication	CCTV. None required.	
	CATV/Internal Video. None required.	
	PA/Audio. None required.	
	Telephone. None required.	
	Data. None required.	
	Security. None required.	
Acoustics	No special provisions required.	
Casework/		
Built-in		
Equipment		
Furnishings	Provide storage shelving as required.	
Fixtures &		
Equip. (FF&E)		
User-provided Equipment		
Special Req.	The walls for both storage rooms must extend to underside of structural ceiling.	
	The dry goods storage must only be accessible from the concessions area via a	
	lockable door.	
	The sports activity storage must only be accessible from the exterior via a lockable	
	door.	
Occupancy	Staff.	
	Customers.	
Min. net m ² (ft ²)		

Table 5-8 Multi-purpose Field and Track

Description/ Usage	This table describes the multipurpose field and track, and associated features including the bleacher pads, lighting zone, scoreboard zone, parking, and site circulation. For Navy and Marine Corps , Contacts in Chapter 1, "Service Contacts", will approve main site features and sizes in each project.
Dimensions	Track.
	A 1312 ft (400-meter) elliptical track: Six lanes for medium-sized facilities and smaller, eight lanes for large-sized facilities and larger, and a 328.1 ft.(100-meter) dash straightaway. See Special Requirements below for additional criteria.
	Multipurpose field.
	Fixed-size field of 360 ft by 160 ft (109.7 m by 48.8 m) playing area with an additional 10 feet (3.0 m) of unobstructed space on each side. The synthetic turf multipurpose field must be striped for soccer per United States Soccer Federation Inc. (USSF) and for flag football per United States Flag Football Association (USFFA). It is preferred that striping be integrated in the factory with the synthetic turf. The field must have white stripes for flag football and yellow stripes for soccer. In general, USSF and USFFA standards must be followed. See Special Requirements below for additional criteria.
	Bleacher pads. Pads are sized to accommodate 5-row tilt-up bleachers with a 5 ft. (1.53 m) space around perimeter. The length can be continuous or with 5 ft. (1.53 m) gap between each set of bleachers.

Table 5-8 Multi-purpose Field and Track

Surface Materials	 Track. Provide a first class full pour polyurethane synthetic surface, including all necessary sub-structure and drainage to obtain long-life durability, pursuant to the guidelines of the NFSHSA. The minimum thickness of the track surface must be ½ in. (13 mm) and the surface color will be determined by the Installation. Provide a flush, paved transition strip a minimum width of 18 in. (450 mm) between the outside edge of the track and the surrounding area. This transition strip must not present a tripping hazard. The surfacing system minimum performance standards must reflect ASTM requirements for the materials specified. Running lanes will be marked on the track and markings will be placed for the 1.5 mile (2.41 km) events through use of a standard starting line and finish location arrow. The synthetic track system must be designed and constructed with a minimum five (5) year warranty covering the synthetic track surface against defects, workmanship and normal use. Multipurpose field. Provide either a natural grass turf or a synthetic artificial turf surface. Navy and Marine Corps requires synthetic turf surface unless natural turf field is approved by Service Contacts listed in Section 1-3 of this document. As a minimum, the synthetic turf field must be an infill turf product utilizing a UV stable, extruded-spine monofilament polyethylene fiber system. The finished playing surface must appear as mowed grass with no irregularities and must afford excellent traction for athletic shoes of all types. The finished surface must afford excellent traction for synthetic turf manufacturer. The field must be an adequate drainage layer including geotextile, panel drains, and stone base below the playing surface designed to prevent the field from excessive ponding of water. Grade field subgrades to provide a minimum of 0.7% slope from crown to sidelines. Drainage mats are not permitted. The synthetic fullying field must be designed and constructed with a minimum field (8) year warranty covering
Plumbing and Drainage	and design language allow, provide brick or porous concrete pavers in lieu of concrete. Multipurpose field. Provide drainage per the selected manufacturer's specifications; do not use plastic cells for drainage. Subbase system must consist of a stone aggregate base on the subgrade to serve as a base for the synthetic turf and remove water from the sunthetic turf surface. Subbase system must also include a concrete edge curb and attachment system, and a sub-drainage system to convey storm and/or groundwater away from playing field areas. Sub-drainage system must consist of a perforated HDPE drainage piping in gravel filled trenches sloped to provide positive drainage. Provide an appropriate liner, as specified by the manufacturer, over the prepared subgrade and interiors of the sub-drain trenches prior to installation of subbase materials, piping, and trench backfill to prevent groundwater from entering the sub-drainage system. Provide water supply with quick hose disconnects at 4 locations around the perimeter of the field. If facilities include a natural grass turf surface, the field wet-down system is not required. Provide a sprinkler system or other means of watering the turf. Site circulation. Provide drinking fountains adjacent to an approach path for the track and multipurpose field. These drinking fountains may also be located on the support building exterior wall.

Table 5-8	Multi-pur	pose Field	and Track
-----------	-----------	------------	-----------

Power	Provide power to the lights, wireless scoreboard, and lighting control/communications kiosk.
Lighting	 Provide system per Chapter 3, "Lighting". Light must be maintained (not initial) levels measured at 3 ft. (0.9 m) from field surface. Minimize light pollution through the use of cut-off shields and by optimizing pole height. Aiming angles must not be greater than 45 degrees above vertical. Cut-off shields are required on any luminaire that is within a distance of 2.5 times its height from the property boundary. Track. IESNA Class III lighting levels for recreation mode and Class II for competition mode. Multipurpose field. IESNA Class III lighting levels for recreation mode and Class II for competition mode.
Fencing	Provide a 4 ft (1.2 m) tall vinyl coated chain link fence around outer most lane of track. The fencing must be 9 gauge (prior to vinyl coating) galvanized steel with vinyl coated PVC coating, double knuckle top and bottom with top and bottom rail. Color of vinyl coating specified by Installation. Posts are to be 3 in. (75 mm) diameter galvanized steel with vinyl coating and foundations are to be concrete with a minimum depth of 4 ft, (1.2 m) or to the frost line, whichever is greater.
Furnishings	Multipurpose field. Soccer goals and cones.
Fixtures &	Bleacher pads. 5-row, tilt-up, portable aluminum bleachers. Provide trash and recycling
Equip. (FF&E)	receptacles. Scoreboard zone. Provide an electronic wireless scoreboard that includes game
	timer/clock, home and visitor scores, and quarter and half indicators. Scoreboard must be sized to ensure visibility from the opposite end of the field.
Special Req.	Track. Track design and exact dimensions must be per the National Federation of State High School Associations (NFSHSA) guidelines for running tracks. Track will include lane markings; markings will be placed for 1.5-mile (2.41 km) events. The inner lane must have a width of 48 in. (1200 mm) and all other lanes must have a width of 42 in. (1050 mm). Inner and outer edges of track to have concrete containment curb per track
	 manufacturer's design and requirements. Multipurpose field. Fixed-size playing area per Dimension section above. Provide white striping for flag football per United States Flag Football Association (USFFA), USFFA Rulebook, Diagram of Eight Man Field, current edition. Provide yellow striping for soccer per United States Soccer Federation Inc. (USSF). Provide an Installation logo at the center of the field.
	Site circulation. Provide a lighting control/communications kiosk adjacent to an approach path to the track and multipurpose field. The kiosk must include controls for the recreation mode light level on a one-hour maximum timer, a phone or intercom communication link to the fitness center control desk, and a phone or intercom communication link to the Installation emergency dispatch.
Occupancy	Staff.
0 0	Customers.
Min. net m ² (ft ²)	

Table 5-9 Softball Field

Description/	This table describes the requirements for the softball field and related features,
Usage	including dugouts, bleacher pads, lighting, scoreboard, and site circulation. Contacts in Chapter 1, "Service Contacts", will approve main site features and sizes in each project.
Dimensions	Softball Field.
	The dimensions are as follows: bases are 70 ft. (21.3 m) apart; pitching mound must be 50 ft. (15.2 m) from home; and the outfield fence must be 300 ft. (91.4 m) from home. The backstop must be 25 ft. (7.6 m) from home plate. The side fence must be 25 ft. (7.6 m) from the foul line. The synthetic turf softball field must be striped for softball per the Amateur Softball Association of America (ASA) to include the foul lines, batters boxes, coach's boxes, and on deck circles. It is preferred that striping be integrated in the factory with the synthetic turf. Provide breakaway bases (double first base) attached to rubber grommets anchored in the ground that release on impact. The new synthetic turf softball field must utilize an "infill" system consisting of synthetic turf fibers and an infill of sand and crumb rubber. See Special Requirements below for additional criteria.
	Bleacher pads. Pads are sized to accommodate 5-row tilt-up bleachers with a 5 ft. (1.53 m) space around perimeter. Separate pads and bleachers are to be provided on the home and visitor sides behind backstop.
Surface Materials	 Softball field. Provide either a natural grass turf or a synthetic artificial turf surface. Navy and Marine Corps requires synthetic turf surface unless natural turf field is approved by the Contacts listed in Chapter 1, "Service Contacts". As a minimum, the synthetic turf field must be an infill turf product utilizing a UV stable, extruded-spine monofilament polyethylene fiber system. The finished playing surface must appear as mowed grass with no irregularities and must afford excellent traction for athletic shoes of all types. The finished surface must resist abrasion and cutting from normal use. The infill materials must be a mixture of graded, dust free rounded silica sand and crumb rubber with a ratio of sand to rubber to be per manufacturer's recommendation but must be as recommended by the synthetic turf manufacturer. ASA standards should be followed for field striping. To the maximum extent possible, field striping, markings, and inlays must be factory installed. The field must include an adequate drainage layer including geotextile, panel drains, and stone base below the playing surface designed to prevent the field from excessive ponding of water. Grade field subgrades to provide a minimum of 0.7% slope for drainage. Drainage mats are not permitted. The synthetic playing field must be designed and constructed with a minimum eight (8) year warranty covering the synthetic playing surface against defects, workmanship and normal use, and increased G-max rating. The G-max value of the field must be from 100 to 125 at the completion of the installation and must not exceed a value of 175 during the 8-year warranty period – the increase in G-max value must not increase more than 5% in any single year. Provide a cast-in-place concrete perimeter edge curb constructed as recommended by the synthetic turf manufacturer. Bleacher pads. Reinforced concrete. Pad surface must be flush with surrounding areas. Site circulation. Provide concrete pathways with grass i

Table 5-9 Softball Field

Plumbing and Drainage	 Softball field. Provide drainage per the selected manufacturer's specifications; do not use plastic cells for drainage. Subbase system must consist of a stone aggregate base on the subgrade to serve as a base for the synthetic turf and remove water from the synthetic turf surface. Subbase system must also include a concrete edge curb and attachment system, and a sub-drainage system to convey storm and/or groundwater away from playing field areas. Sub-drainage system must consist of a perforated HDPE drainage piping in gravel filled trenches sloped to provide positive drainage. Provide an appropriate liner, as specified by the manufacturer, over the prepared subgrade and interiors of the sub-drain trenches prior to installation of subbase materials, piping, and trench backfill to prevent groundwater from entering the sub-drainage system. Provide a minimum of 4 quick-couplers (2 on each side of the field) for turf maintenance and washing down the field. Quick couplers must be located around the field so that a 100' hose can reach all parts of the field wet-down system is not required. Provide a sprinkler system or other means of watering the turf. Site circulation. Provide drinking fountains adjacent to an approach path for the track and multipurpose field. These drinking fountains may also be located on the support building exterior wall.
Power	Provide power to the lights, wireless scoreboard, and lighting control/communications kiosk.
Lighting	 Provide system per Chapter 3, "Lighting". Light must be maintained (not initial) levels measured at 3 ft. (0.9 m) from field surface. Minimize light pollution through the use of cut-off shields and by optimizing pole height. Aiming angles must not be greater than 45 degrees above vertical. Cut-off shields are required on any luminaire that is within a distance of 2.5 times its height from the property boundary. Softball field. IESNA Class III lighting levels for recreation mode.

Table 5-9 Softball Field

Fencing	Backstop Fencing. Provide a 16 ft (4.9 m) tall vinyl coated chain link softball backstop with 6 ft (1.8 m) top overhang panel sloped at 45 degrees 25 ft (7.6 m) from
	home plate. The backstop must be 16 ft (4.9 m) wide on the home field side, 16 ft (4.9
	m) wide behind home plate, and 16 ft (4.9 m) wide on the visitor side. The fencing
	must be 9 gauge (prior to vinyl coating) galvanized steel, vinyl coated, and be double
	knuckled at the top and bottom. Color of vinyl coating specified by Installation.
	Provide an 8" (200 mm) wide concrete maintenance curb 4 in. (100 mm) above
	adjacent grade at the base of /below the fence.
	Side Fencing. Provide a 6 ft (1.8 m) tall vinyl coated chain link fence between the backstop and outfield fence with one 4 ft (1.2 m) man gate adjacent to the farthest end of the dugout from home plate and one double 5 ft (10 ft opening) [1.5 m (3.0 m opening)] equipment gate halfway between the first to second base line and the
	outfield fence. Fencing must be 9 gauge (prior to vinyl coating) galvanized steel, vinyl coated, double knuckle top and bottom with top and bottom rail. Color of vinyl coating
	specified by Installation. Provide an 8 in. (200 mm) wide concrete maintenance curb 4
	in. (100 mm) above adjacent grade at the base of /below the fence.
	Outfield Fence. Provide a 6 ft (1.8 m) tall vinyl coated chain link fence around the
	outfield. Fencing must be 9 gauge (prior to vinyl coating) galvanized steel with vinyl
	coating, double knuckle top and bottom with top and bottom rail with 4 $\frac{1}{2}$ in. (112 mm)
	corrugated plastic tubing over top rail/fence. Color of vinyl coating specified by
	Installation. Provide an 8 in. (200 mm) wide concrete maintenance curb 4 in. (100 mm)
	above adjacent grade at the base of /below the fence.
	Foul Pole. Provide a 20 ft (6.1 m) tall foul pole with 1.5 ft (0.5 m) by 12 ft (3.7 m)
	visible galvanized steel mesh wing with optic yellow vinyl coating at the intersection of
	each foul line and outfield fence.
Furnishings	Softball field. Bases.
Fixtures & Equip. (FF&E)	Bleacher pads. 5-row, tilt-up, portable aluminum bleachers. Provide trash and recycling receptacles.
Equip. (FF&E)	(eceo)acies
	Scoreboard zone. Provide an electronic wireless scoreboard that includes game
	Scoreboard zone. Provide an electronic wireless scoreboard that includes game timer/clock, home and visitor scores, and ball/strike/out indicators. Scoreboard must
Special Reg	Scoreboard zone. Provide an electronic wireless scoreboard that includes game timer/clock, home and visitor scores, and ball/strike/out indicators. Scoreboard must be sized to ensure visibility from the backstop.
Special Req.	 Scoreboard zone. Provide an electronic wireless scoreboard that includes game timer/clock, home and visitor scores, and ball/strike/out indicators. Scoreboard must be sized to ensure visibility from the backstop. Softball field. Fixed-size playing area per Dimension section above.
Special Req.	 Scoreboard zone. Provide an electronic wireless scoreboard that includes game timer/clock, home and visitor scores, and ball/strike/out indicators. Scoreboard must be sized to ensure visibility from the backstop. Softball field. Fixed-size playing area per Dimension section above. Site circulation. Provide a lighting control/communications kiosk adjacent to the side
Special Req.	 Scoreboard zone. Provide an electronic wireless scoreboard that includes game timer/clock, home and visitor scores, and ball/strike/out indicators. Scoreboard must be sized to ensure visibility from the backstop. Softball field. Fixed-size playing area per Dimension section above. Site circulation. Provide a lighting control/communications kiosk adjacent to the side fencing. The kiosk must include lighting system controls on a one-hour maximum
Special Req.	 Scoreboard zone. Provide an electronic wireless scoreboard that includes game timer/clock, home and visitor scores, and ball/strike/out indicators. Scoreboard must be sized to ensure visibility from the backstop. Softball field. Fixed-size playing area per Dimension section above. Site circulation. Provide a lighting control/communications kiosk adjacent to the side fencing. The kiosk must include lighting system controls on a one-hour maximum timer, a phone or intercom communication link to the fitness center control desk, and a
Special Req.	 Scoreboard zone. Provide an electronic wireless scoreboard that includes game timer/clock, home and visitor scores, and ball/strike/out indicators. Scoreboard must be sized to ensure visibility from the backstop. Softball field. Fixed-size playing area per Dimension section above. Site circulation. Provide a lighting control/communications kiosk adjacent to the side fencing. The kiosk must include lighting system controls on a one-hour maximum
Special Req.	 Scoreboard zone. Provide an electronic wireless scoreboard that includes game timer/clock, home and visitor scores, and ball/strike/out indicators. Scoreboard must be sized to ensure visibility from the backstop. Softball field. Fixed-size playing area per Dimension section above. Site circulation. Provide a lighting control/communications kiosk adjacent to the side fencing. The kiosk must include lighting system controls on a one-hour maximum timer, a phone or intercom communication link to the fitness center control desk, and a phone or intercom communication link to the Installation emergency dispatch. Dugouts (Optional). If approved by the Contacts in Chapter 1, "Service Contacts", provide dugouts for the visitor and home teams. Each dugout to be 8 ft. (2.4 m) deep
Special Req.	 Scoreboard zone. Provide an electronic wireless scoreboard that includes game timer/clock, home and visitor scores, and ball/strike/out indicators. Scoreboard must be sized to ensure visibility from the backstop. Softball field. Fixed-size playing area per Dimension section above. Site circulation. Provide a lighting control/communications kiosk adjacent to the side fencing. The kiosk must include lighting system controls on a one-hour maximum timer, a phone or intercom communication link to the fitness center control desk, and a phone or intercom communication link to the Installation emergency dispatch. Dugouts (Optional). If approved by the Contacts in Chapter 1, "Service Contacts", provide dugouts for the visitor and home teams. Each dugout to be 8 ft. (2.4 m) deep by 20 ft. (6.1 m) wide with a minimum 4 in. (100 mm) thick broom finished concrete
Special Req.	 Scoreboard zone. Provide an electronic wireless scoreboard that includes game timer/clock, home and visitor scores, and ball/strike/out indicators. Scoreboard must be sized to ensure visibility from the backstop. Softball field. Fixed-size playing area per Dimension section above. Site circulation. Provide a lighting control/communications kiosk adjacent to the side fencing. The kiosk must include lighting system controls on a one-hour maximum timer, a phone or intercom communication link to the fitness center control desk, and a phone or intercom communication link to the Installation emergency dispatch. Dugouts (Optional). If approved by the Contacts in Chapter 1, "Service Contacts", provide dugouts for the visitor and home teams. Each dugout to be 8 ft. (2.4 m) deep by 20 ft. (6.1 m) wide with a minimum 4 in. (100 mm) thick broom finished concrete slab floor; surrounded by a 6 ft. (1.8 m) tall vinyl coated chain link fence beginning 25
Special Req.	 Scoreboard zone. Provide an electronic wireless scoreboard that includes game timer/clock, home and visitor scores, and ball/strike/out indicators. Scoreboard must be sized to ensure visibility from the backstop. Softball field. Fixed-size playing area per Dimension section above. Site circulation. Provide a lighting control/communications kiosk adjacent to the side fencing. The kiosk must include lighting system controls on a one-hour maximum timer, a phone or intercom communication link to the fitness center control desk, and a phone or intercom communication link to the Installation emergency dispatch. Dugouts (Optional). If approved by the Contacts in Chapter 1, "Service Contacts", provide dugouts for the visitor and home teams. Each dugout to be 8 ft. (2.4 m) deep by 20 ft. (6.1 m) wide with a minimum 4 in. (100 mm) thick broom finished concrete slab floor; surrounded by a 6 ft. (1.8 m) tall vinyl coated chain link fence beginning 25 ft. (7.6 m) along the base line from home plate. The fencing must have a 4 ft. (1.2 m)
Special Req.	 Scoreboard zone. Provide an electronic wireless scoreboard that includes game timer/clock, home and visitor scores, and ball/strike/out indicators. Scoreboard must be sized to ensure visibility from the backstop. Softball field. Fixed-size playing area per Dimension section above. Site circulation. Provide a lighting control/communications kiosk adjacent to the side fencing. The kiosk must include lighting system controls on a one-hour maximum timer, a phone or intercom communication link to the fitness center control desk, and a phone or intercom communication link to the Installation emergency dispatch. Dugouts (Optional). If approved by the Contacts in Chapter 1, "Service Contacts", provide dugouts for the visitor and home teams. Each dugout to be 8 ft. (2.4 m) deep by 20 ft. (6.1 m) wide with a minimum 4 in. (100 mm) thick broom finished concrete slab floor; surrounded by a 6 ft. (1.8 m) tall vinyl coated chain link fence beginning 25 ft. (7.6 m) along the base line from home plate. The fencing must have a 4 ft. (1.2 m) wide opening at the end farthest from home plate. Fencing to be 9 gauge (prior to
Special Req.	 Scoreboard zone. Provide an electronic wireless scoreboard that includes game timer/clock, home and visitor scores, and ball/strike/out indicators. Scoreboard must be sized to ensure visibility from the backstop. Softball field. Fixed-size playing area per Dimension section above. Site circulation. Provide a lighting control/communications kiosk adjacent to the side fencing. The kiosk must include lighting system controls on a one-hour maximum timer, a phone or intercom communication link to the fitness center control desk, and a phone or intercom communication link to the Installation emergency dispatch. Dugouts (Optional). If approved by the Contacts in Chapter 1, "Service Contacts", provide dugouts for the visitor and home teams. Each dugout to be 8 ft. (2.4 m) deep by 20 ft. (6.1 m) wide with a minimum 4 in. (100 mm) thick broom finished concrete slab floor; surrounded by a 6 ft. (1.8 m) tall vinyl coated chain link fence beginning 25 ft. (7.6 m) along the base line from home plate. The fencing must have a 4 ft. (1.2 m) wide opening at the end farthest from home plate. Fencing to be 9 gauge (prior to vinyl coating) galvanized steel, vinyl coated, double knuckle top and bottom with top
Special Req.	 Scoreboard zone. Provide an electronic wireless scoreboard that includes game timer/clock, home and visitor scores, and ball/strike/out indicators. Scoreboard must be sized to ensure visibility from the backstop. Softball field. Fixed-size playing area per Dimension section above. Site circulation. Provide a lighting control/communications kiosk adjacent to the side fencing. The kiosk must include lighting system controls on a one-hour maximum timer, a phone or intercom communication link to the fitness center control desk, and a phone or intercom communication link to the Installation emergency dispatch. Dugouts (Optional). If approved by the Contacts in Chapter 1, "Service Contacts", provide dugouts for the visitor and home teams. Each dugout to be 8 ft. (2.4 m) deep by 20 ft. (6.1 m) wide with a minimum 4 in. (100 mm) thick broom finished concrete slab floor; surrounded by a 6 ft. (1.8 m) tall vinyl coated chain link fence beginning 25 ft. (7.6 m) along the base line from home plate. The fencing must have a 4 ft. (1.2 m) wide opening at the end farthest from home plate. Fencing to be 9 gauge (prior to vinyl coating) galvanized steel, vinyl coated, double knuckle top and bottom with top and bottom rail. The concrete slab floor must extend 4 in. (100 mm) beyond the face
Special Req.	 Scoreboard zone. Provide an electronic wireless scoreboard that includes game timer/clock, home and visitor scores, and ball/strike/out indicators. Scoreboard must be sized to ensure visibility from the backstop. Softball field. Fixed-size playing area per Dimension section above. Site circulation. Provide a lighting control/communications kiosk adjacent to the side fencing. The kiosk must include lighting system controls on a one-hour maximum timer, a phone or intercom communication link to the fitness center control desk, and a phone or intercom communication link to the Installation emergency dispatch. Dugouts (Optional). If approved by the Contacts in Chapter 1, "Service Contacts", provide dugouts for the visitor and home teams. Each dugout to be 8 ft. (2.4 m) deep by 20 ft. (6.1 m) wide with a minimum 4 in. (100 mm) thick broom finished concrete slab floor; surrounded by a 6 ft. (1.8 m) tall vinyl coated chain link fence beginning 25 ft. (7.6 m) along the base line from home plate. The fencing must have a 4 ft. (1.2 m) wide opening at the end farthest from home plate. Fencing to be 9 gauge (prior to vinyl coating) galvanized steel, vinyl coated, double knuckle top and bottom with top and bottom rail. The concrete slab floor must extend 4 in. (100 mm) beyond the face of the chain link fencing and be 4 in. (100 mm) above adjacent grade. Provide a single
Special Req.	 Scoreboard zone. Provide an electronic wireless scoreboard that includes game timer/clock, home and visitor scores, and ball/strike/out indicators. Scoreboard must be sized to ensure visibility from the backstop. Softball field. Fixed-size playing area per Dimension section above. Site circulation. Provide a lighting control/communications kiosk adjacent to the side fencing. The kiosk must include lighting system controls on a one-hour maximum timer, a phone or intercom communication link to the fitness center control desk, and a phone or intercom communication link to the Installation emergency dispatch. Dugouts (Optional). If approved by the Contacts in Chapter 1, "Service Contacts", provide dugouts for the visitor and home teams. Each dugout to be 8 ft. (2.4 m) deep by 20 ft. (6.1 m) wide with a minimum 4 in. (100 mm) thick broom finished concrete slab floor; surrounded by a 6 ft. (1.8 m) tall vinyl coated chain link fence beginning 25 ft. (7.6 m) along the base line from home plate. The fencing must have a 4 ft. (1.2 m) wide opening at the end farthest from home plate. Fencing to be 9 gauge (prior to vinyl coating) galvanized steel, vinyl coated, double knuckle top and bottom with top and bottom rail. The concrete slab floor must extend 4 in. (100 mm) beyond the face of the chain link fencing and be 4 in. (100 mm) above adjacent grade. Provide a single slope standing seam metal roof with 8 ft. (2.4 m) clear to underside of structure inside
Special Req.	 Scoreboard zone. Provide an electronic wireless scoreboard that includes game timer/clock, home and visitor scores, and ball/strike/out indicators. Scoreboard must be sized to ensure visibility from the backstop. Softball field. Fixed-size playing area per Dimension section above. Site circulation. Provide a lighting control/communications kiosk adjacent to the side fencing. The kiosk must include lighting system controls on a one-hour maximum timer, a phone or intercom communication link to the fitness center control desk, and a phone or intercom communication link to the Installation emergency dispatch. Dugouts (Optional). If approved by the Contacts in Chapter 1, "Service Contacts", provide dugouts for the visitor and home teams. Each dugout to be 8 ft. (2.4 m) deep by 20 ft. (6.1 m) wide with a minimum 4 in. (100 mm) thick broom finished concrete slab floor; surrounded by a 6 ft. (1.8 m) tall vinyl coated chain link fence beginning 25 ft. (7.6 m) along the base line from home plate. The fencing must have a 4 ft. (1.2 m) wide opening at the end farthest from home plate. Fencing to be 9 gauge (prior to vinyl coating) galvanized steel, vinyl coated, double knuckle top and bottom with top and bottom rail. The concrete slab floor must extend 4 in. (100 mm) beyond the face of the chain link fencing and be 4 in. (100 mm) above adjacent grade. Provide a single
Special Req.	 Scoreboard zone. Provide an electronic wireless scoreboard that includes game timer/clock, home and visitor scores, and ball/strike/out indicators. Scoreboard must be sized to ensure visibility from the backstop. Softball field. Fixed-size playing area per Dimension section above. Site circulation. Provide a lighting control/communications kiosk adjacent to the side fencing. The kiosk must include lighting system controls on a one-hour maximum timer, a phone or intercom communication link to the fitness center control desk, and a phone or intercom communication link to the Installation emergency dispatch. Dugouts (Optional). If approved by the Contacts in Chapter 1, "Service Contacts", provide dugouts for the visitor and home teams. Each dugout to be 8 ft. (2.4 m) deep by 20 ft. (6.1 m) wide with a minimum 4 in. (100 mm) thick broom finished concrete slab floor; surrounded by a 6 ft. (1.8 m) tall vinyl coated chain link fence beginning 25 ft. (7.6 m) along the base line from home plate. The fencing must have a 4 ft. (1.2 m) wide opening at the end farthest from home plate. Fencing to be 9 gauge (prior to vinyl coating) galvanized steel, vinyl coated, double knuckle top and bottom with top and bottom rail. The concrete slab floor must extend 4 in. (100 mm) beyond the face of the chain link fencing and be 4 in. (100 mm) above adjacent grade. Provide a single slope standing seam metal roof with 8 ft. (2.4 m) clear to underside of structure inside of the dugout. The roof must start behind/outside of the fence to the field and extend a
Special Req.	 Scoreboard zone. Provide an electronic wireless scoreboard that includes game timer/clock, home and visitor scores, and ball/strike/out indicators. Scoreboard must be sized to ensure visibility from the backstop. Softball field. Fixed-size playing area per Dimension section above. Site circulation. Provide a lighting control/communications kiosk adjacent to the side fencing. The kiosk must include lighting system controls on a one-hour maximum timer, a phone or intercom communication link to the fitness center control desk, and a phone or intercom communication link to the Installation emergency dispatch. Dugouts (Optional). If approved by the Contacts in Chapter 1, "Service Contacts", provide dugouts for the visitor and home teams. Each dugout to be 8 ft. (2.4 m) deep by 20 ft. (6.1 m) wide with a minimum 4 in. (100 mm) thick broom finished concrete slab floor; surrounded by a 6 ft. (1.8 m) tall vinyl coated chain link fence beginning 25 ft. (7.6 m) along the base line from home plate. The fencing must have a 4 ft. (1.2 m) wide opening at the end farthest from home plate. Fencing to be 9 gauge (prior to vinyl coating) galvanized steel, vinyl coated, double knuckle top and bottom with top and bottom rail. The concrete slab floor must extend 4 in. (100 mm) beyond the face of the chain link fencing and be 4 in. (100 mm) above adjacent grade. Provide a single slope standing seam metal roof with 8 ft. (2.4 m) clear to underside of structure inside of the dugout. The roof must start behind/outside of the fence to the field and extend a minimum of 1 ft (0.3 m) beyond the side and back fencing of the dugout. Color of vinyl
	 Scoreboard zone. Provide an electronic wireless scoreboard that includes game timer/clock, home and visitor scores, and ball/strike/out indicators. Scoreboard must be sized to ensure visibility from the backstop. Softball field. Fixed-size playing area per Dimension section above. Site circulation. Provide a lighting control/communications kiosk adjacent to the side fencing. The kiosk must include lighting system controls on a one-hour maximum timer, a phone or intercom communication link to the fitness center control desk, and a phone or intercom communication link to the Installation emergency dispatch. Dugouts (Optional). If approved by the Contacts in Chapter 1, "Service Contacts", provide dugouts for the visitor and home teams. Each dugout to be 8 ft. (2.4 m) deep by 20 ft. (6.1 m) wide with a minimum 4 in. (100 mm) thick broom finished concrete slab floor; surrounded by a 6 ft. (1.8 m) tall vinyl coated chain link fence beginning 25 ft. (7.6 m) along the base line from home plate. The fencing must have a 4 ft. (1.2 m) wide opening at the end farthest from home plate. Fencing to be 9 gauge (prior to vinyl coating) galvanized steel, vinyl coated, double knuckle top and bottom with top and bottom rail. The concrete slab floor must extend 4 in. (100 mm) beyond the face of the chain link fencing and be 4 in. (100 mm) above adjacent grade. Provide a single slope standing seam metal roof with 8 ft. (2.4 m) clear to underside of structure inside of the dugout. The roof must start behind/outside of the fence to the field and extend a minimum of 1 ft (0.3 m) beyond the side and back fencing of the dugout. Color of vinyl coating and metal roof as specified by Installation.
	Scoreboard zone. Provide an electronic wireless scoreboard that includes game timer/clock, home and visitor scores, and ball/strike/out indicators. Scoreboard must be sized to ensure visibility from the backstop. Softball field. Fixed-size playing area per Dimension section above. Site circulation. Provide a lighting control/communications kiosk adjacent to the side fencing. The kiosk must include lighting system controls on a one-hour maximum timer, a phone or intercom communication link to the fitness center control desk, and a phone or intercom communication link to the Installation emergency dispatch. Dugouts (Optional). If approved by the Contacts in Chapter 1, "Service Contacts", provide dugouts for the visitor and home teams. Each dugout to be 8 ft. (2.4 m) deep by 20 ft. (6.1 m) wide with a minimum 4 in. (100 mm) thick broom finished concrete slab floor; surrounded by a 6 ft. (1.8 m) tall vinyl coated chain link fence beginning 25 ft. (7.6 m) along the base line from home plate. The fencing must have a 4 ft. (1.2 m) wide opening at the end farthest from home plate. Fencing to be 9 gauge (prior to vinyl coating) galvanized steel, vinyl coated, double knuckle top and bottom with top and bottom rail. The concrete slab floor must extend 4 in. (100 mm) beyond the face of the chain link fencing and be 4 in. (100 mm) above adjacent grade. Provide a single slope standing seam metal roof with 8 ft. (2.4 m) clear to underside of structure inside of the dugout. The roof must start behind/outside of the fence to the field and extend a minimum of 1 ft (0.3 m) beyond the side and back fencing of the dugout. Color of vinyl coating and metal roof as specified by Installation.

This Page Intentionally Left Blank

APPENDIX A REFERENCES

AMATEUR SOFTBALL ASSOCIATION OF AMERICA

http://www.asasoftball.com/

AMERICAN COLLEGE OF SPORTS MEDICINE

http://www.acsm.org

ACSM Health/Fitness Facility Standards and Guidelines

ARCHITECTURAL WOODWORK INSTITUTE

http://www.awinet.org

AWI Quality Standards Illustrated

ASHRAE

https://www.ashrae.org/home/

ANSI/ASHRAE 62.1, Ventilation for Acceptable Indoor Air Quality

ASTM INTERNATIONAL

http://www.astm.org/index.html

ASTM E84, Standard Test Method for Surface Burning Characteristics of Building Materials

- ASTM E303, Standard Test Method for Measuring Surface Frictional Properties Using the British Pendulum Tester
- ASTM F1292, Standard Specification for Impact Attenuation of Surfacing Materials Within the Use Zone of Playground Equipment

CONSUMER PRODUCT SAFETY COMMISSION

http://www.cpsc.gov/

NATIONAL COLLEGIATE ATHLETIC ASSOCIATION

NCAA[®] Basketball Court Diagram <u>http://www.ncaa.org/sites/default/files/Full%20Court%20Diagram%20(Posted%207%3A</u> <u>18%3A13).pdf</u>

NATIONAL FEDERATION OF STATE HIGH SCHOOL ASSOCIATIONS (NFSHSA)

http://www.nfhs.org/Track/

Track, Field and Cross Country

NATIONAL FIRE PROTECTION ASSOCIATION (NFPA)

http://www.nfpa.org

NFPA 70, National Electric Code

NFPA 101, Life Safety Code

UNITED STATES ACCESS BOARD

ABA Accessibility Standards, http://www.access-board.gov/guidelines-and-standards/buildings-and-sites/about-theaba-standards/aba-standards

UNITED STATES DEPARTMENT OF DEFENSE, UNIFIED FACILITIES CRITERIA (UFC) PROGRAM

http://dod.wbdg.org

- UFC 1-200-01, General Building Requirements
- UFC 1-200-02, High Performance and Sustainable Building Requirements
- UFC 2-000-05N (P-80), Facility Planning Criteria for Navy/Marine Corps Shore Installations
- UFC 3-101-01, Architecture

UFC 3-201-01, Civil Engineering

- UFC 3-201-02, Landscape Architecture
- UFC 3-401-01, Mechanical Engineering
- UFC 3-410-01, Heating, Ventilating, and Air Conditioning Systems
- UFC 3-420-01, *Plumbing Systems*
- UFC 3-530-01, Design: Interior and Exterior Lighting and Controls

UFC 3-600-01, Fire Protection Engineering for Facilities

UFC 4-021-02, Electronic Security Systems

UFC 4-750-02N, Design: Outdoor Sports and Recreational Facilities

UNITED STATES DEPARTMENT OF THE NAVY

NAVFACINST 11010.45, Regional Planning Instruction: Regional Shore Infrastructure Planning,

http://www.lowimpactdevelopment.org/guest75/pub/Neil/army%20lid%20manual/Shared %20Reference%20Information%20LIDC/Navy%20LID%20Lantdiv%202008/Final%2 0cd/NAVFAC%20Instruction%2011010.45.pdf

Navy Fitness Program, Standards and Metrics http://www.navyfitness.org/fitness/fitness_standards_and_metrics/

OPNAVINST 11010.20G, Facilities Projects Manual http://doni.daps.dla.mil/Directives/11000%20Facilities%20and%20Land%20Manageme nt%20Ashore/11-00%20Facilities%20and%20Activities%20Ashore%20Support/11010.20G%20w%20 CH-1.pdf

UNITED STATES MARINE CORPS

MCO 1700.29, Semper Fit Fitness and Health Promotion Policy, http://www.med.navy.mil/sites/nmcphc/Documents/health-promotionwellness/MCO1700_29.pdf

UNITED STATES FLAG FOOTBALL ASSOCIATION

USFFA Rulebook, Introduction and Table of Contents, Page 4 of 5, Diagram of Eight Man Field

http://www.usffa.org/rulebook.htm

UNITED STATES SOCCER FEDERATION

Laws of the Game, Law 1 – The Field of Play, https://ussoccer.app.box.com/s/xx3byxggodgtl1h15865

USA RACQUETBALL ASSOCIATION

Standard Specifications for Racquetball Court Construction http://www.teamusa.org/USA-Racquetball/How-To-Play/Rules/Court-Specification

WHOLE BUILDING DESIGN GUIDE, NATIONAL INSTITUTE OF BUILDING SCIENCES

http://www.wbdg.org

This Page Intentionally Left Blank

APPENDIX B SPACE PROGRAM

B-1 SPACE PROGRAM STANDARDS.

The data in Figure B-1 is the basis for the Space Program Interactive Spreadsheet discussed in Chapter 2, "Space Program", and is provided here for reference only. Do not use this table to program a Fitness Center. The interactive spreadsheet combines this data in the correct manner and incorporates the necessary Service Exceptions—which may not be apparent from this Figure.

Figure B-1 Space Program Standards

	Space Allocation Standard				
Functional Component	m²	ft. ²	Standard	Description	
Fitness Spaces					
Lobby/Reception					
Entry Lobby	9.29	100	Vestibule/Lobby Module(s) (for 2-3 ppl)	Vesibule and/or space for 2 to 3 ppl to queue	
Control Counter	11.61	125	Counter Module(s)	Space for counter, space behind, space in front	
Equipment issue storage	16.26	175	Storage Module(s)	Equipment storage at/behind gear issue	
Vending	1.86	20	Vending Machine(s)	per vending machine	
Waiting/Display	8.36	90	Seating/Display Module(s) (for 4 ppl)	Space for seating for 4 ppl and display area	
Spectator peak-time circulation	27.87	300	Circulation Module(s)	Per one-side bleachers - driven by gym size	
Public restrooms/phones	0.00		Public Restroom(s)	Option - Driven by gym size	
Gymnasium					
Basketball/volleyball Court	826.07	8,892	One-court/200-seat Module(s)	NCAA Court + 10' safety + 200 seats (one side)	
Two Court Module	1630.95		Two-court/200-seat Module(s)	Two courts + 10' safety, 16' between cts, + 200 seats	
Arena-style Two-Court Module	1708.62	18,392	Arena-style Two-Court Module(s)	Provides space for arena-style seating for center, longitudinal ct.	
Additional Spectator seating	84.71	912	Additional 200-seat Module(s)	Four rows of seats (one ea. side) = 200 ppl.	
Basic storage/support	65.03	700	Storage Module(s)	Roughly 8% of base gym area	
Additional court storage	32.52	350	Additional storage module(s)	Storage space per additional court	
Jnit PT/Group Exercise					
Partitionable Room(s)	4.65	50	people at 4.6 m ² (50 ft. ²)/person	116.1 m2 (1,250 ft.2) (25 ppl) minimum size	
Storage/support	0.46	5	10% of partitionable room area	11.6 m2 (125 ft.2) minimum (10% of room area)	
Fitness Spaces					
Stretching	4.65	50	people at 4.6 m ² (50 ft. ²)/person	50 sf per person - min. 2 ppl	
Cardiovascular Equipment	4.65	50	items at 4.6 m ² (50 ft. ²)/item	50 sf per station	
Selectorized (machine) weights	4.65	50	items at 4.6 m ² (50 ft. ²)/item	50 sf per station	
Free/Plate-loaded weights	6.04	65	stations at 6.0 m ² (65 ft. ²)/stations	65 sf per station	
Finess Program Manager's Office	11.61	125	Office	Private office that may include fitness testing equipment	
Fitness Assessment Room	11.61	125	Office(s)	1 piece fitness equip for testing, computer desk, chairs, stretching	
Structured Activities	11.01	120		T proce inflood equip for teering, computer deax, chare, or elemin,	
Structured Activity Space	74.32	800	Flexible space Module(s)	Based on size of a single racquetball court	
Racquetball Courts	74.32	800	Racquetball Court(s)	Single court size. Minimum of two courts	
Spectator/officiating	18.58	200	Spectator/officiating Module(s)	Two rows of 10 seats for one ct. Max of two cts (400 sf)	
Structured activity storage	7.43	80	10% of Structured Activity Space	Based on Structured activity space (10% of room area)	
ocker Rooms	7.45	00	To to of off detailed Activity Space	Dased on Olidetured activity space (10% of footh area)	
Men's Locker Room					
	0.74	8	Lockers	Per slot (2 double lockers or 1 single locker)	
Locker/changing area	2.79	30	Showers		
Shower/drying area Toilet area	4.18	45	Water closets/lavatory modules	Per shower & integral drying area at 22 lockers/shower Per wc and lav. at 30 lockers per wc/lav	
	4.18	45	water closets/lavatory modules	Per we and lav. at 30 lockers per we/lav	
Woman's Locker Room	0.74	0	1 websee	Des det (O deside la dese es 1 einde la dese)	
Locker/changing area		8	Lockers	Per slot (2 double lockers or 1 single locker)	
Shower/drying area	2.79	30	Showers	Per shower & integral drying area at 22 lockers/shower	
Toilet area	4.18	45	Water closets/lavatory modules	per wc and lav. at 20 lockers per wc/lav	
Sauna, cool-down area			M/F (2) Saunas/cool-down area	small = 6 ppl, med = 8-9, lg = 12 ppl (+ cool down space)	
Support Areas					
Laundry	18.58	200	Laundry Room	Per one-washer/two-dryer room	
Equipment repair and receiving			Repair/receiving Room	Fixed receiving area + variable repair (10% of Fitness)	
Storage			Storage Room	Variable lockable storage room (5% of fitness)	
Additional Programmatic Storage			sf Additional Storage	To be filled-in by programmer and justified based on item stored.	
lealth Promotion Spaces - Marine	Corps O	nly (Req	uired or Optional)		
Program Managers' Offices	9.29	100	Office(s)	per office	
Program Managers' Offices Support Staff Workstations	9.29	64		per workstation	
Support Staff Workstations	58.53	630	Workstation(s) Classroom/Training Module(s)		
				per room	
Resource Room/Computer Lab	23.23	250	Resource/Computer Lab Module(s)	per room	
Storage/support	7.43	80	Storage/support Module(s)	per area	
Demonstration Kitchen	46.45	500	Kitchen Module(s)	per kitchen	
Administrative Spaces (required o	r optiona	l)			
Director's Office	11.15	120	Office	per office	
Program Managers' Offices	9.29	100	Office(s)	per office	
Support Staff Workstations	5.95	64	Workstation(s)	per office	
Copy/file/work/break Room	7.43	80	Workroom Module(s)	per room	
Classroom/Training Room	69.68	750	25-person for Small	1,500 SF Med/Lge & 2,250 SF for Xtra Lge/Jumbo	
	5.57	60			
Classroom/Training Storage	5.57	60	Storage Module(s)	per 25-person Training Room	
Classroom/Training Storage Optional or Service-specific Program			Storage Module(s)	per 23-person Training Room	
Classroom/Training Storage Optional or Service-specific Progr * Service-specific space.			(Storage Module(s)	per 25-person training Room	

Figure B-1 Space Program Standards (continued)

	Space Allocation Standard			
Functional Component	m ²	ft.2	Standard	Description
Indoor Track				
Indoor Track			need to include corners	
1/14th-mile Indoor Track	310.01	3,337	1/14th-mile, 2-lane Indoor Track	1/14th-mile, 2-lane Indoor Track (754 linear ft.)
1/12th-mile Indoor Track	523.03	5,630	1/12th-mile, 3-lane Indoor Track	1/12th-mile, 3-lane Indoor Track (1284 linear ft.)
1/11th-mile Indoor Track	556.75	5,993	1/11th-mile, 3-lane Indoor Track	1/11th-mile, 3-lane Indoor Track (1440 linear ft.)
1/8th-mile Indoor Track	989.11	10,647	1/8th-mile, 4-lane Indoor Track	1/8th-mile, 4-lane Indoor Track (2640 linear ft.)
Indoor track lobby	13.38	144	Indoor track lobby(ies)	Access point to lobby from stair/elevator
Additional Group Exercise Room	116.13	1,250	Additional Group Exercise Room	per room
Massage Room	11.15		Massage Room(s)	per room
Physical Therapy Training	11.61	125	Physical Therapy Training Room(s)	per room
Expanded Retail ¹	9.29	100	Expanded Retail Module(s)	per area
Expanded Juice Bar 1	13.94	150	Expanded Juice Bar Module(s)	per area
Expanded Juice Bar Seating	13.94	150	Two-table seating Module(s)	Two 4-top tables and seating area
Family Changing Room	10.22	110	Family Changing Room(s)	per shower, wc, lav, changing, and locker
Child Play Area/Parent Child Area *	74.32	800	Parent/child Module(s)	400 sf play area (at 35 sf/child), 400 sf equip (50 sf/equip)
Site Spaces				
Staff Parking	41.81	450	Paking Spaces	per space (including circulation)
Loading dock	8.36	90	Loading Dock	Per single-truck dock
Service Drive/trash	69.68	750	Service Drive Module	per area
Customer Parking	41.81	450	Parking Spaces	per space (including circulation)
Bicycle Rack Area	14.86	160	10-bike Rack(s)	per 10-bike Rack
Patio	2.32	25	Patio Module(s)	per patio

¹ If contract service, verify area with contractor.

B-2 SAMPLE INTERACTIVE SPREADSHEETS.

Figures B-2.1 and B-2.2 illustrate sample interactive spreadsheets completed for hypothetical Navy and Marine Corps facilities, respectively.

Figure B-2.1	Sample Interactive Worksheet for a Navy Fitness C	Center

	Sample Nav	vy Fitness Fa	acility Project		
Select Service Branch:		Navy			
Select size of facility: Navy size options are to the right. Che UFC Section 2.1 for population criteria	eck box next to appropriate size. Refer to	Check box next f Extra Small Small Medium Large Extra Large Jumbo	to appropriate facility size. For populations of <500 For populations of 501-3,000 For populations of 3,001-7,000 For populations of 7,001-14,000 For populations of 14,001-30,000 For populations over 30,000, enter 1 here:	1	
Based on data entered above, facility	v size basis is:	Jumbo	For populations of >30,000		
Confirm facility size basis is correct Many of the spaces below are dete appropriate options to determine th	rmined by the size and/or population of	Yes	d above. Where appropriate or necessary, modify o	each space or s	select the
Fitness Spaces			Default quantities	m²	ft. ²
Lobby/Reception					
Entry Lobby			6 Vestibule/Lobby Module(s) (for 2-3 ppl).	55.74	600
Control Counter			4 Counter Module(s).	46.45	500
Equipment issue storage			4 Storage Module(s).	65.03	700
Vending			1 Vending Machine(s).	1.86	20
Waiting/Display			5 Seating/Display Module(s) (for 4 ppl).	41.81	450
Spectator peak-time circulation	For this option, select yes or no:		3 Circulation Module(s).	83.61	900
Public restrooms/phones	For this option, select size of restroom:	2 male/ 3 female	2 male/ 3 female Public Restroom(s).	20.90	225

Fitness Facilities Space Program Worksheet

Page 1 of 5

Figure B-2.1 Sample Interactive Worksheet for a Navy Fitness Center

	Sample Navy Fitness F	acility Project		
Gymnasium		Default quantities	m²	ft.2
Basketball/volleyball Court		3 Two-court/200-seat Module(s).	4892.86	52,66
Additional Spectator seating	To change default, enter new quantity:	0 Additional 200-seat Module(s). 600 total seats.		
Basic storage/support		5 Storage Module(s).	325.15	3,50
Additional court storage				
Jnit PT/Group Exercise				
Partitionable Room(s)		75 people at 4.6 m2 (50 ft.2)/person.	348.38	3,75
Storage/support		10% of partitionable room area.	34.84	37
Fitness Spaces				
Stretching		12 people at 4.6 m2 (50 ft.2)/person.	55.74	60
Cardiovascular Equipment		150 items at 4.6 m2 (50 ft.2)/item.	696.75	7,50
Selectorized (machine) weights		54 items at 4.6 m2 (50 ft.2)/item.	250.83	2,70
Free/Plate-loaded weights		45 stations at 6.0 m2 (65 ft.2)/stations.	271.73	2,92
Finess Program Manager's Office				
Fitness Assessment Room		1 Office(s).	11.61	12
Structured Activities				
Structured Activity Space		3 Flexible space Module(s).	222.96	2,40
Racquetball Courts		8 Racquetball Court(s).	594.56	6,40
Spectator/officiating				
Structured activity storage		10% of Structured Activity Space.	22.30	24
Locker Rooms				
Space criteria for men's and women's locke spreadsheet because they are determined	er, shower, and toilet areas are provided at the end of the			
spreadsheet because they are determined				
Sauna, cool-down area	To change default, select new:	Large M/F (2) Saunas/cool-down area.	26.76	28
Steam Room, cool-down area	To change default, select new:	Large M/F (2) Steam Rooms/cool-down area.	30.66	33
Hot Tub	To change default, select new: Medium	Medium Unisex Hot Tub.	11.71	12

Fitness Facilities Space Program Worksheet

Page 2 of 5

Figure B-2.1 Sample Interactive Worksheet for a Navy Fitness Center

	Sample Nav	vy Fitness Facili	ty Project		
Fitness Spaces (continued)			Default quantities	m²	ft. ²
<u>Support Areas</u> Laundry Equipment repair and receiving Storage Additional Programmatic Storage	For this option, enter required sf:	200	5/10 machine combo Laundry Room. Repair/receiving Room. Storage Room. 200 sf Additional Storage.	44.59 141.44 63.75 18.58	480 1,523 686 200
Core HAWC Spaces Lobby/Reception Director's Office Program Managers' Offices Support Staff Workstations Classrooms/Training rooms Resource Room/Computer Lab Storage/support Ergometry and Fitness Testing * Wellness Assessment *					
Administrative Spaces (required Director's Office Program Managers' Offices Support Staff Workstations Copy/file/work/break Room Classroom/Training Room Classroom/Training Storage	or optional)		1 Office. 1 Office(s). 5 Workstation(s). 3 Workroom Module(s). 5 15-person Classroom/Training Module(s). 5 Storage Module(s).	11.15 9.29 29.73 22.30 195.09 27.87	120 100 320 240 2,100 300

Fitness Facilities Space Program Worksheet	

Page 3 of 5

FC 4-740-02N 1 April 2014

Figure B-2.1 Sample Interactive Worksheet for a Navy Fitness Center

	Sample Navy	/ Fitness Fa	cility Project		
Optional or Service-specifi	c Program Spaces	_	Default quantities	m²	ft. ²
Indoor Track					
Indoor Track	To change default, select new:		1/8th-mile, 4-lane Indoor Track	989.11	10,647
	scribed to the right), choose the size of track desing to reflect the new choice. To return to the de				
Indoor track lobby	To change default, enter new quantity:		2 Indoor track lobby(ies).	26.76	288
Additional Group Exercise Room					
Massage Room	For this option, select yes or no:	Yes	1 Massage Room(s).	11.15	120
Physical Therapy Training	For this option, select yes or no:	No			
Expanded Retail 1	For this option, select yes or no:	No			
Expanded Juice Bar 1	For this option, select yes or no:	Yes	1 Expanded Juice Bar Module(s).	13.94	150
Expanded Juice Bar Seating	For this option, enter required modules:	2	2 Two-table seating Module(s).	27.87	300
Family Changing Room	Does this facility include a pool (yes/no)?	Yes	5 Family Changing Room(s).	51.10	550
Male DV Locker Room *					
Female DV Locker Room *					
Child Play Area/Parent Child Area	a *		1 Parent/child Module(s).	74.32	800
HAWC Demonstration Kitchen					
HAWC Relaxation Room *					
Locker Rooms					
The following Locker Room spaces	are based on total building occupancy, which is a	Iriven by the			
selctions made on this spreadsheet					
Navy allocates the locker area a	at a 60% Male and 40% Female split.		To change this default split, select new:		
Men's Locker Room				384.14	4,135
Locker/changing area	To change default, select new:		508 Lockers in 335 slots.	L	
Navy designates 2 spaces (slo	ts) for every 3 lockers (66%). This is 1 full-sized & o change this default, select new configuration.				
Shower/drying area			23 Showers.		
Toilet area			17 Water closets/lavatory modules.		
Fitness Facilities Space Progra	m Worksheet	Page 4 of 5	Use with UFC 4	-740-06, Fitness	Facilities

Figure B-2.1 Sample Interactive Worksheet for a Navy Fitness Center

Woman's Locker Room Locker/changing area To change default, select new: 338 Lockers in 223 slots. 15 Showers. Building Totals 17 Water closets/lavatory modules. Building Totals 10,533.0 Is this facility more than one story (yes/no)? Yes Net-to-gross Factor @ 0.28 2,949.2 TOTAL GROSS BUILDING 13,482.2 Site Spaces Default quantities m² Staff Parking 15 Paking Spaces. 627.08 Loading dock 1 Loading Dock. 1 Soud Spaces. Stormer Parking 500 Parking Spaces. 20902.50 Bicycle Rack Area 20902.50 Patio 210-bike Rack(s). 29.73		Sample Nav	vy Fitness Facility Project		
Subtotal - Total Net Building Area 10,533.0 Is this facility more than one story (yes/no)? Yes Net-to-gross Factor @ 0.28 2,949.2 TOTAL GROSS BUILDING 13,482.2 Site Spaces Default quantities m² Staff Parking 15 Paking Spaces. 627.08 Loading dock 1 Loading Dock. 8.36 Service Drive/trash 1 Service Drive Module. 69.68 Customer Parking 500 Parking Spaces. 20902.50 Bicycle Rack Area 2 10-bike Rack(s). 29.73	Locker/changing area Shower/drying area	To change default, select new:	15 Showers.	278.61	2,999
Is this facility more than one story (yes/no)? Yes Net-to-gross Factor @ 0.28 2,949.2 TOTAL GROSS BUILDING 13,482.2 Site Spaces Default quantities m² Staff Parking 15 Paking Spaces. 627.08 Loading dock 1 Loading Dock. 8.36 Service Drive/trash 1 Service Drive Module. 69.68 Customer Parking 500 Parking Spaces. 20902.50 Bicycle Rack Area 2 10-bike Rack(s). 29.73	ilding Totals				
Total GROSS BUILDING 13,482.2 Site Spaces Default quantities m ² Staff Parking 15 Paking Spaces. 627.08 Loading dock 1 Loading Dock. 8.36 Service Drive/trash 1 Service Drive Module. 69.68 Customer Parking 500 Parking Spaces. 20902.50 Bicycle Rack Area 2 10-bike Rack(s). 29.73			Subtotal - Total Net Building Area	10,533.0	113,380
Site Spaces Default quantities m ² Staff Parking 15 Paking Spaces. 627.08 Loading dock 1 Loading Dock. 8.36 Service Drive/trash 1 Service Drive Module. 69.68 Customer Parking 500 Parking Spaces. 20902.50 Bicycle Rack Area 2 10-bike Rack(s). 29.73		Is this facility more than one story (yes/no)?	Yes Net-to-gross Factor @ 0.28	2,949.2	31,746
Staff Parking 15 Paking Spaces. 627.08 Loading dock 1 Loading Dock. 8.36 Service Drive/trash 1 Service Drive Module. 69.68 Customer Parking 500 Parking Spaces. 20902.50 Bicycle Rack Area 2 10-bike Rack(s). 29.73			TOTAL GROSS BUILDING	13,482.2	145,126
Loading dock1 Loading Dock.8.36Service Drive/trash1 Service Drive Module.69.68Customer Parking500 Parking Spaces.20902.50Bicycle Rack Area2 10-bike Rack(s).29.73	e Spaces		Default quantities	m²	ft. ²
Service Drive/trash1 Service Drive Module.69.68Customer Parking500 Parking Spaces.20902.50Bicycle Rack Area2 10-bike Rack(s).29.73	taff Parking		15 Paking Spaces.	627.08	6,750
Customer Parking500 Parking Spaces.20902.50Bicycle Rack Area2 10-bike Rack(s).29.73	oading dock		1 Loading Dock.	8.36	90
Bicycle Rack Area 2 10-bike Rack(s). 29.73	ervice Drive/trash		1 Service Drive Module.		750
	•				225,000
			2 10-bike Rack(s).	29.73	320
TOTAL GROSS SITE SUPPORT 21,637.4			TOTAL GROSS SITE SUPPORT	21,637.4	232,910
TOTAL GROSS FACILITY (BUILDING + SITE SUPPORT) 35,119.6			TOTAL GROSS FACILITY (BUILDING + SITE SUPPORT)	35,119.6	378,036

Fitness Facilities Space Program Worksheet

Use with UFC 4-740-06, Fitness Facilities

Page 5 of 5

	Sample Marine	Corps Fitne	ss Facility Project		
Select Service Branch:		Marine Corps	L		
	ight. Check box next to appropriate size. ulation size in the space provided. Refer opulation criteria.	<u>Check box nexi</u> Extra Small Small Medium Large Extra Large	to appropriate facility size. For populations of <500 For populations of 501-3,000 For populations of 3,001-7,000 For populations of 7,001-14,000 For populations of 14,001+ Enter actual total population:	8,500	
Based on data entered above, facilit	y size basis is:	Large	For populations of 7,001-14,000		
		Total Installa	tion population is	8,500	
Confirm facility size basis is correct	(yes or no):	Yes			
Many of the spaces below are dete appropriate options to determine t		criteria confirme	d above. Where appropriate or necessary, modify a	each space or s	elect the
Fitness Spaces			Default quantities	m²	ft. ²
Lobby/Reception					
Entry Lobby			4 Vestibule/Lobby Module(s) (for 2-3 ppl).	37.16	400
Control Counter			4 Counter Module(s).	46.45	500
Equipment issue storage			4 Storage Module(s).	65.03	700
Vending			6 Vending Machine(s).	11.15	120
Waiting/Display			6 Seating/Display Module(s) (for 4 ppl).	50.17	540
Spectator peak-time circulation	For this option, select yes or no:				
Public restrooms/phones	For this option, select size of restroom:	1 male/ 1 female	e 1 male/ 1 female Public Restroom(s).	8.92	96

Fitness Facilities Space Program Worksheet

Page 1 of 5

	Sample Marine Corps Fitness Facility Project		
Gymnasium	Default quantit	ies m ²	ft. ²
Basketball/volleyball Court Select the Basketball/volleyball Co	Select size: Arena-style 1 Arena-style Two-Court Module ourt size. The selected size will be described to the right. 1	e(s) 1708.62	18,39
Additional Spectator seating Basic storage/support Additional court storage	To change default, enter new quantity: 0 Additional 200-seat Module(s). 1200 total sea	ats.	
Init PT/Group Exercise			
Partitionable Room(s)	To change default, enter new quantity of ppl: 140 people at 4.6 m2 (50 ft.2)/pers	on. 650.30	7,00
Storage/support	10% of partitionable room ar		7(
itness Spaces			
Stretching	5 people at 4.6 m2 (50 ft.2)/pers	on. 23.23	2
Cardiovascular Equipment	For Medium and larger facilities, this number includes area for cardio, selectorized, and free weigh		13,4
Selectorized (machine) weights			,.
Free/Plate-loaded weights	See abo		
Finess Program Manager's Offic		VO.	
Fitness Assessment Room	4 Office	(s). 46.45	5
Structured Activities			
Structured Activity Space	3 Flexible space Module	(s). 222.96	2,4
Racquetball Courts	4 Racquetball Court		3,2
Spectator/officiating		(5). 297.20	5,2
Structured activity storage	10% of Structured Activity Spa	ce. 22.30	2
_ocker Rooms			
Space criteria for men's and women	n's locker, shower, and toilet areas are provided at the end of the rmined by selections made throughout.		
Sauna and cool-down area	To change default, select new:		
Steam Room and cool-down are			
Hot Tub	To change default, select new:		
	To sharing solutin, solutinom.		

Fitness Facilities Space Program Worksheet

Page 2 of 5

Sample Marine Corps Fitness Facility Project					
Fitness Spaces (continued)			Default quantities	m²	ft. ²
Support Areas					
Laundry	To change default, select new:	2/4 machine	2/4 machine combo Laundry Room.	21.37	230
Equipment repair and receiving			Repair/receiving Room.	141.51	1,523
Storage			Storage Room.	63.79	687
Additional Programmatic Storage	For this option, enter required sf:	100	100 sf Additional Storage.	9.29	100
Core HAWC Spaces					
Lobby/Reception					
Director's Office					
Program Managers' Offices			1 Office(s).	9.29	100
Support Staff Workstations			1 Workstation(s).	5.95	64
Classrooms/Training rooms			2 Classroom/Training Module(s).	117.05	1,260
Resource Room/Computer Lab			1 Resource/Computer Lab Module(s).	23.23	250
Storage/support			1 Storage/support Module(s).	7.43	80
Ergometry and Fitness Testing *					
Wellness Assessment *					
Administrative Spaces (required	or optional)				
Director's Office			1 Office.	11.15	120
Program Managers' Offices			2 Office(s).	18.58	200
Support Staff Workstations			8 Workstation(s).	47.56	512
Copy/file/work/break Room			2 Workroom Module(s).	14.86	160
Classroom/Training Room					
Classroom/Training Storage					

Fitness Facilities Space Program Worksheet

Page 3 of 5

FC 4-740-02N 1 April 2014

Figure B-2.2 Sample Interactive Worksheet for a Marine Corps Fitness Center

Sample Marine Corps Fitness Facility Project					
Optional or Service-specific Pr	ogram Spaces		Default quantities	m²	ft. ²
Indoor Track					
Indoor Track	To change default, select new:				
-	ed to the right), choose the size of track de to reflect the new choice. To return to the				
Indoor track lobby	To change default, enter new quantity:				
Additional Group Exercise Room					
Massage Room	For this option, select yes or no:	No			
Physical Therapy Training	For this option, select yes or no:	No			
Expanded Retail 1	For this option, select yes or no:	No			
Expanded Juice Bar 1	For this option, select yes or no:	No			
Expanded Juice Bar Seating					
Family Changing Room	For this option, select yes or no:	No			
Male DV Locker Room *					
Female DV Locker Room *					
Child Play Area/Parent Child Area *	For this option, select yes or no:	Yes	0.5 Parent/child Module(s).	37.16	400
HAWC Demonstration Kitchen			1 Kitchen Module(s).	46.45	500
HAWC Relaxation Room *					
Locker Rooms					
The following Locker Room spaces are I	based on total building occupancy, which is	s driven by the			
selctions made on this spreadsheet.	o 1 D				
Marine Corps allocates the locker a	rea at a 80% Male and 20% Female sp	lit.	To change this default split, select new:		
marine corps anotates the locker a	rea at a boys male and zown childle sp				
Men's Locker Room				337.69	3,635
Locker/changing area	To change default, select new:		447 Lockers in 295 slots.		_,
	(slots) for every 3 lockers (66%). This is 1	full-sized & 2 half-			
	To change this default, select new configur				
Women's Locker/changing area.					
Shower/drying area			20 Showers.		
Toilet area			15 Water closets/lavatory modules.		
			,		
Fitness Facilities Space Program W	orksheet	Page 4 of 5	Use with UFC 4	-740-06, Fitnes	s Facilities
C					

To change default, select new:		112 Lockers in 74 slots. 5 Showers. 6 Water closets/lavatory modules.	94.01	1,012
		Subtotal - Total Net Building Area	5,512.1	59,334
Is this facility more than one story (yes/no)?	No	Net-to-gross Factor @ 0.2	1,102.4	11,867
		TOTAL GROSS BUILDING	6,614.5	71,200
		Default quantities	m²	ft. ²
		12 Paking Spaces.	501.66	5,400
For this option, select yes or no:	Yes	1 Loading Dock.	8.36	90
		1 Service Drive Module.	69.68	750
		160 Parking Spaces.		72,000
		3 10-bike Rack(s).	44.59	480
For this option, select yes or no:	No			
		TOTAL GROSS SITE SUPPORT	7,313.1	78,720
C	TOTAL	GROSS FACILITY (BUILDING + SITE SUPPORT)	13,927.6	149,920
	Is this facility more than one story (yes/no)?	Is this facility more than one story (yes/no)? No For this option, select yes or no: Yes For this option, select yes or no: No	5 Showers. 6 Water closets/lavatory modules. Subtotal - Total Net Building Area Is this facility more than one story (yes/no)? No Net-to-gross Factor @ 0.2 TOTAL GROSS BUILDING Default quantities 12 Paking Spaces. 1 Loading Dock. 1 Service Drive Module. 160 Parking Spaces. 3 10-bike Rack(s).	S Showers. 6 Water closets/lavatory modules. Subtotal - Total Net Building Area 1s this facility more than one story (yes/no)? No Net-to-gross Factor @ 0.2 1,102.4 TOTAL GROSS BUILDING 6,614.5 Pefault quantities m ² 12 Paking Spaces. 12 Paking Spaces. 14 Derive Module. 69.68 150 Parking Spaces. 160 Parking Spaces. 3 10-bike Rack(s). 44.59 For this option, select yes or no: No TOTAL GROSS SITE SUPPORT

Fitness Facilities Space Program Worksheet

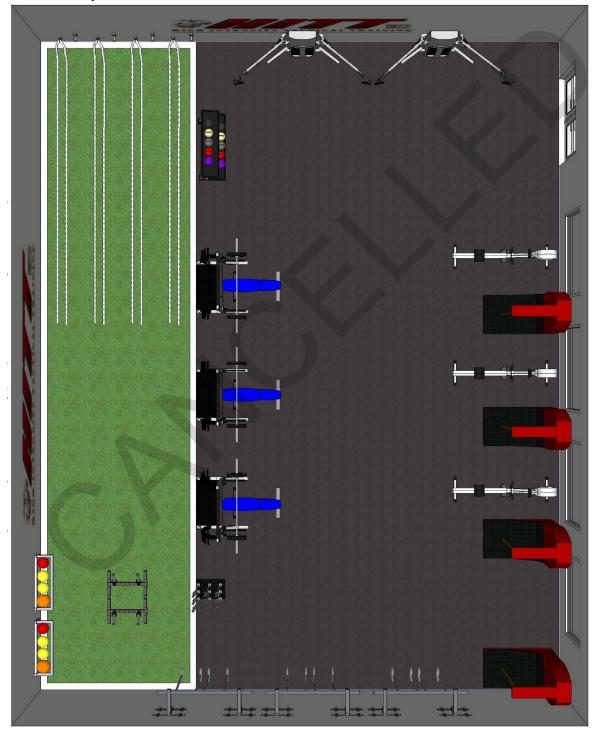
Page 5 of 5

This Page Intentionally Left Blank

APPENDIX C HITT CENTER

C-1 HITT CENTER LAYOUT.

The following floor plan presents a sample layout for a 2,000 sq. ft. (185.8 sq. m) High Intensity Tactical Training (HITT) Center. These are facilities required only by the **Marine Corps**.



C-2 HITT CENTER EQUIPMENT LIST.

The following is a sample equipment list for a 2,000 sq. ft. (186 sq. m) HITT Center:

Equipment	Item #	Vendor	# Needed
Stretchband-Small (32" [800 mm])	6428SP	Perform Better	8
MB Stretchband-Medium (38" [950 mm])	6428MP	Perform Better	8
MB Stretchband-Large (43" [1075 mm])	6428LP	Perform Better	8
Stretch Out Strap	9251P	Perform Better	15
First Place Competitor Hurdle	6921P	Perform Better	6
Dynamax Accelerator II	5043P	Perform Better	4
Dynamax Stout	I 5044P	Perform Better	4
Dynamax Stout II	5045P	Perform Better	4
Dynamax Hefty I	5046P	Perform Better	4
Dynamax Hefty II	5047P	Perform Better	4
Dynamax Burly	5048P	Perform Better	4
Dynamax Rack	5059P	Perform Better	3
Sled Dawg Elite	2068P	Perform Better	8
Agility Ladder	3561P	Perform Better	8
Saucer Cones - set of 12	6526P	Perform Better	6
Saucer Cone Carrier	6528P	Perform Better	3
Bullet Belt Deluxe Pack	7649P	Perform Better	12
Plyosafe G2 Set – Black	5622P	Perform Better	1
Vertimax	2823P	Perform Better	2
Training Rope Anchor	3018P	Perform Better	2
Training Rope Holder	3019P	Perform Better	4
30' (9.1 m) Training Rope (1.5" [37 mm])	3226BP	Perform Better	2
30' (9.1 m) Training Rope (2.0" [50 mm])	3229P	Perform Better	2
First Place Medbells - 10 lb. (4.5 kg)	2442	Perform Better	4
First Place Medbells - 12 lb. (5.4 kg)	2443	Perform Better	4
First Place Medbells - 15 lb. (6.8 kg)	2444	Perform Better	4
First Place Medbells - 18 lb. (8.2 kg)	2445	Perform Better	4
First Place Medbells - 20 lb. (9.0 kg)	2446	Perform Better	4
First Place Medbells - 25 lb. (11.3 kg)	2447	Perform Better	4
First Place Medbells - 30 lb. (13.5 kg)	2448	Perform Better	4
First Place Medbells - 35 lb. (15.9 kg)	449	Perform Better	4
First Place Kettlebell Rack	P-2693	Perform Better	2
Lifting Chain - 30 lb. (13.5 kg)	1825P	Perform Better	2
Lifting Chain - 45 lb. (20.4 kg)	1826P	Perform Better	2
Lifting Chain - 60 lb. (27.2 kg)	1827P	Perform Better	2
TRX Suspension Trainer	2030P	Perform Better	4
Wall Chin-Up Bar	5738P	Perform Better	4
Bravo Functional Trainer	8810	Cybex	2
The Trainer	6650	Perform Better	2
ECT	7701	Perform Better	2
Ultimate Sandbag	9081S	Perform Better	2
Ultimate Sandbag	90813 9082S		2
Ultimate Sandbag	90825 9083S	Perform Better Perform Better	4
Wall Mount Rack	3680S		3
		Perform Better	12
Bulldog Collar 5' (1.5 m) Olympic Training Bar	50398	Power Systems	
	6745 3024-3241	Power Systems	4 4
Pure Strength Olympic Bar		Power Systems	2
Glute/Ham Developer	46118	Power Systems	2
9' (2.7 m) Big Iron Half Rack	19000	Cybex	
Locking Bench	19100	Cybex	2
York Bumper Grip Plates (5 lbs [2.3 kg])	2905-5	Power Systems	8
York Bumper Grip Plates (10 lbs [4.5 kg])	2905-5	Power Systems	8
York Bumper Grip Plates (25 lbs [11.3 kg])	2905-5	Power Systems	8
York Bumper Grip Plates (35 lbs [15.9 kg])	2905-5	Power Systems	8

FC 4-740-02N 1 April 2014

York Bumper Grip Plates (45 lbs [20.4 kg])	2905-5	Power Systems	8
Smart Hurdle 3	3120	Power Systems	12
Arc Trainer	750A	Cybex	2

121

This Page Intentionally Left Blank

APPENDIX D GLOSSARY

ACRONYMS & ABBREVIATIONS

A	Amp(s)
ABA	Architectural Barriers Act
ABAAS	ABA Accessibility Standards
ACSM	American College of Sports Medicine
ACT	Acoustic Ceiling Tile
AED	Automatic External Defibrillator
AFF	Above finished floor
ANSI	American National Standards Institute
ASHRAE	American Society of Heating, Refrigeration, and Air-Conditioning Engineers
ASTM	American Society of Testing and Materials
AT	Anti-terrorism
ATFP	Anti-terrorism Force Protection
AV	Audiovisual
AWI	Architectural Woodwork Institute
BFR	Basic Facility Requirement
С	Celsius
CATV	Cable Television
CCTV	Closed Circuit Television
CD	Compact disk
CFM	Cubic feet per minute
cm	Centimeter(s)
CMU	Concrete masonry unit
CNIC	Commander, Navy Installations Command

CONUS	Continental United States
CPSC	Consumer Product Safety Commission
deg.	degree
DIN	Deutsches Institut für Normung eV (German Institute for Standardization; similar to U.S. ANSI)
DoD	Department of Defense
ESS	Electronic Security System
F	Fahrenheit
FC	Footcandles or Facilities Criteria
FDS	Functional Data Sheets
FF&E	Furnishings, Fixtures and Equipment
ft	feet or foot
GFCI	Ground fault circuit interrupt
GPM	Gallons per minute
HDPE	High Density Polyethylene
HIC	Head injury criterion
нітт	High Intensity Tactical Training
HNFA	Host Nation Funded Construction Agreements
HQ	Headquarters
HQMC	Headquarters, Marine Corps
Ht	Height
HVAC	Heating, Ventilating and Air Conditioning
HVLS	High-Volume, Low-Speed
ID	Identification
IESNA	Illuminating Engineering Society of North America
In	inch(es)

FC 4-740-02N 1 April 2014

Line of Sight
meter
Marine Corps
Marine Corps Order
millimeter
Minimum
Maximum
Marine Corps Community Services
Morale, Welfare and Recreation
Non-appropriated Funds
Naval Facilities Engineering Command
Naval Facilities Engineering Command Instruction
National Collegiate Athletic Association
Navy Exchange
National Fire Protection Association
National Federation of State High School Associations
Outside the Continental United States
Office of the Chief of Naval Operations
Office of the Chief of Naval Operations Instruction
Public Address
Point of Sale
Physical Training or Physical Therapy
Polyvinyl chloride
Requirement(s)
Relative Humidity

SF	square feet
SM	square meter
sq.	Square
STC	Sound Transmission Coefficient
ТОС	Total Ownership Costs
TV	Television
UFC	Unified Facilities Criteria
UH	Unaccompanied Housing
U.S.	United States
USFFA	United States Flag Football Association
USRA	United States of America Racquetball Association
USSF	United States Soccer Federation
UV	Ultraviolet
V	Volt(s)
VCT	Vinyl composition tile
VGA	Video Graphics Array

APPENDIX E AUSTERE FITNESS CENTERS

E-1 PURPOSE.

The purpose of this appendix is to provide implementation requirements for the austere construction established by Commander, Navy Installations Command (CNIC). These requirements were developed to address construction of support facilities in CNIC designated operating environments.

E-2 DEFINITION AND SCOPE.

An austere facility is defined as a structure designed and constructed with minimal infrastructure, footprint area and finishes, incorporating applicable building codes and facility criteria to assure adherence to all health, accessibility and life safety standards and regulations required to fulfill the mission, including Anti-Terrorism Force Protection appropriate to each site.

- Austere construction is intended for support facilities, such as unaccompanied housing (UH), administration, galleys and fitness facilities.
- Austere facilities should be built with the least total ownership costs (TOC) possible, including purchase, maintenance and use of consistently available alternative local goods.

E-3 APPLICABILITY.

This appendix applies to **Navy** Fitness Center facilities that are designated as austere by CNIC. This appendix modifies requirements which are provided in the main body of the specific Unified Facility Criteria (UFC and FC) guidance.

E-4 MODIFICATIONS.

The following are modifications to FC 4-740-02N, *Navy and Marine Corps Fitness Centers* when designated austere:

CHAPTER 2 PLANNING AND LAYOUT

2-2 PROGRAM AREAS.

2-2.1 Fitness Program, Administrative Areas, and Building Support.

Delete paragraph and replace with the following:

Table E-1 lists the core and optional areas for the fitness program, administrative areas, and building support. This table identifies functional areas; when programming a facility consider other areas such as circulation/corridors, exterior wall cavities, and Mechanical/Electrical/Communication rooms to determine gross areas of the building – see UFC 3-101-01, *Architecture*, for methods to calculate gross building area.

Austere Functional Program Area	Description/Service Requirements
Entry/Reception	
Entry	Entry space in front of control counter and vestibule. Space includes a public telephone.
Control counter/equipment issue storage	Sign-in and small gear issue. Provides visual control via line of sight (LOS) to, at minimum, the entry, free weights, and locker room entrance. Visual control over other key areas must be accommodated via LOS and/or CCTV. Provides area to hold gear for issue (i.e., towels, balls).
Public toilets	Restrooms used primarily by patrons and staff if Locker Room Toilets are not provided.
Janitor's closet	Space used by custodial staff, with mop sink and storage space.
Administrative	
Administrative/Support Staff	Office for Director, Program Manager and/or support staff. Workstations.
Classroom/Conference room	Optional program space ; may be combined with Administrative space
Copy/work room	Optional program space ; may be combined with Administrative space. Copier, layout space, storage area.
Gymnasium	
Basketball/volleyball court(s)	Optional; as approved by CNIC
Storage/support	Optional; as approved by CNIC
Unit PT/Group Exercise	
Group exercise room	One large subdivideable room with partition (for classes and/or unit/command fitness training).
Storage/support	Storage area with access to Unit PT/group exercise room.
Fitness Spaces	
Stretching/warm-up/cool-down Free/plate-loaded weights Selectorized (machine) weights Cardiovascular (cardio) equipment	Usually one open space
Locker Rooms	
Men's Locker Room	
Locker/dressing area	
Toilet area	Concrete male/female facilities . Each lealing rear
Shower area	Separate male/female facilities. Each locker room is divided into the three sub areas indicated.
Women's Locker Room	
Locker/dressing area	
Toilet area	
Shower area	
Support Areas	
Laundry	For towels and uniforms.

Table E-1 Austere Functional Program Areas

2-4 SPACE PROGRAM.

2-4.2 Interactive Planning Spreadsheet.

Delete paragraph and replace with the following:

Refer to UFC 2-000-05N (P-80), *Facility Planning Criteria for Navy/Marine Corps Shore Installations* for space planning spreadsheets for austere fitness facilities.

2-5 LOCATION DETERMINANTS.

2-5.1 Access.

Delete paragraph and replace with the following:

Locate the fitness center to be visible and easily accessible to a diverse representation of the users. Consider sites that are located along the pedestrian paths to the existing or proposed barracks/dormitories, existing or proposed MWR/NEX facilities, and/or the dining facility. To accommodate patron access, consider the relationships to existing or proposed vehicular and pedestrian circulation patterns, bike trails, and bus stops.

2-5.3 Cost.

Delete paragraph and replace with the following:

Design these facilities with consideration of a time frame appropriate to austere facilities, regionally appropriate acquisition of equipment, BOS access difficulties, logistic difficulties.

2-7 SPACE ASSESSMENT.

Delete paragraph and replace with the following:

See the Austere Functional Data Sheets in Appendix E - Chapter 4 for additional information on the space types and their relationships to each other.

CHAPTER 3 GENERAL DESIGN CRITERIA

3-4 ARCHITECTURE.

Delete paragraph and replace with the following:

Refer to UFC 3-101-01, *Architecture* for direction to the appropriate core criteria for architectural details and finish concerning:

- Exterior Finishes, vapor retarders, thermal insulation, and air infiltration.
- Roof systems. Design and detail roof systems to resist maximum wind for the area.

• Austere construction requires durable materials and finishes throughout.

In addition to UFC 3-101-01, *Architecture*, the following requirements are specific to austere Fitness Centers.

3-4.1.2 Exterior Finishes.

Add the following:

Exterior surfaces requiring paint must use a minimum of one prime coat and two finish coats.

3-4.2 Interior Design.

Delete paragraph.

3-4.2.1 Interior Construction.

Add the following:

Ability to repair, refinish and reconfigure are important in austere construction. Austere projects use of light-frame construction for interior wall construction is preferred. Concrete / masonry is optional; minimize load bearing walls where appropriate.

Construct cabinets to American Woodworking Institute (AWI) Custom grade with heavyduty hardware.

3-4.2.2 Finishes.

Add the following:

Refer to Table E-2 for austere interior finishes. For additional information on finishes in specific areas, see the Functional Data Sheets in Appendix E Chapter 4.

Ceilings are to be exposed and painted, including all exposed plumbing mechanical fire stops and electrical conduit, unless it is more cost effective to provide a finished ceiling.

	Recommended Finishes			
General Space	Floor	Base	Walls	Ceiling
Entry/Vestibule	CONCS/WM	RB	Р	Р
Control Counter/ equipment issue storage	CONCS	RB	Р	Р
Public Toilets	CONCS or PT	RB	P or CT	Р
Janitors Closet	CONCS	RB	Р	Р
Administrative Office	CONCS	RB	Р	Р
Classroom/Conference Room	CONCS	RB	Р	Р
Copy/work Room	CONCS	RB	Р	Р
Basketball/volleyball courts	RSF	RB	Р	Р
Group exercise room	RSF	RB	Р	Р
Fitness Spaces	RSF	RB	Р	Р
Locker Rooms	PT	CT	Р	Р
Toilets	PT	СТ	P/CT wet walls	Р
Showers	PT	СТ	CT full height	Р
Laundry	CONCS	RB or CT	P or CT	Р
Stairwells	CONCS	RB	Р	Р

Table E-2 Austere Interior Finishes

Key:

CONCS – Sealed Concrete CT – Ceramic Tile P – Paint PT – Porcelain Tile RB – Rubber Base RSF – Resilient Sports Flooring WM - Walk-off Mat (Surface)

3-4.3 Acoustics.

Delete paragraph.

3-5 SERVICES

3-5.1 Plumbing

Add the following:

Avoid plumbing chases whenever possible by placing plumbing in wall cavities. Fixture clearances should be appropriately sized for the intended occupants and use low-flow Water Sense requirements where feasible.

- Provide hot and cold water to laundry facilities.
- Provide easily accessible shutoff valves at all fixtures.
- Water Closets must be commercial quality. Use low consumption type only if appropriate for the austere location. It is recommended that areas with low water pressure use power-flush type water closets. Use elongated, one-piece construction with a closed front seat and a lid. Provide fixtures in neutral color.
- Provide flush-valve toilets, dual-flush manual type, and overhead rain fall type shower heads that meet low flow requirements.
- Provide hose bibbs on one exterior wall of each building and near rooftop mechanical units; frost-free as dictated by climatic conditions. Provide floor drains in all janitor closets and laundry rooms, if applicable.
- Use the following fixtures as standards: washerless faucets at lavatories with single lever faucets. Provide showerheads with maximum 2.2 gpm (0.14 l/sec) flow rate. Locate showerheads a minimum of 75 in. (1875 mm) above the shower base.

3-6 FURNISHINGS AND EQUIPMENT.

Add the following:

FF&E procurement packages must be designed by the same design agent as the facility to ensure complete coordination. Final approval of FF&E specifications will be determined by the design team to include guidance/input received from the respective NAVFAC Interior Designers. Use of turn-key approach to FF&E procurement within military construction projects is directed to the greatest extent possible and practical. This will ensure a coherent FF&E package and the most practical use of funding.

Specified furnishings must be as minimal as possible to meet the required mission of the facility. Durability, flexibility and sustainability must be the major prerequisites for all products provided. Special attention must be given to the geographic location and extreme weather conditions of the facility to provide the most practical solutions to endure the situation. Surge capabilities must be considered as required by the specific location and facility requirements.

3-7 SITE DESIGN AND ORGANIZATION.

Delete paragraph and replace with the following:

Apply austere decision making processes to assess, modify and incorporate location, antiterrorism circulation and lighting plans appropriate to local conditions.

3-7.1 Landscaping.

Delete paragraph.

3-7.2 Parking and Access Drives

Delete paragraph and replace with the following:

Apply austere decision making to assess, modify and incorporate requirements such as pedestrian circulation, bus access, service vehicle parking, and lighting plans appropriately to local conditions and to limit parking as much as possible while still meeting the facility mission. Review the security study and incorporate its requirements into the design. Ensure existing and proposed parking is in compliance with antiterrorism requirements. In austere facilities parking for residents, visitors, staff, and service personnel should be extremely minimal and only to the mission. Maintenance parking for service functions does not necessarily require dedicated space. Use the expected frequency of maintenance vehicles to determine whether dedicated parking is needed. Locate service access and parking to avoid disturbing residents.

3-7.3 Service Drive.

Add the following:

Limit (or eliminate) use of screen walls.

CHAPTER 4 SPECIFIC DESIGN CRITERIA

4-1 INTRODUCTION.

Delete paragraphs and replace with the following:

This chapter identifies the specific design needs for each functional area outlined in the space program. Tables E-3 through E-17 provide this data in a standard Functional Data Sheet format.

The interior construction specialties, equipment and furnishings criteria provided in these tables are broken down as follows:

- Casework/Built-in Equipment. This includes anything physically attached or plumbed to the building such as counters, cabinets, casework, toilet accessories, window treatments, laundry machines, and retractable overhead screens.
- Furnishings, Fixtures, and Equipment (FF&E). This includes contractorfurnished, contractor-installed loose items such as desks, tables, chairs, bookshelves, and televisions (if mounted, TV mount would be built-in).
- User-provided FF&E. This includes all government-furnished, government-installed items, which are typically limited to office equipment such as computers, printers, copiers, and projectors (if mounted, projector mount would be built-in).

Description/ Usage	The entry serves as the primary entrance to the facility for patrons. The space should have minimal footprint.
Ceiling Ht.	10 ft. (3.05 m) minimum.
Finishes	 Walls. Utilize a durable and scrubbable eggshell or satin finish, whichever has higher gloss, for painted surfaces. Floor. Sealed concrete, moisture and slip-resistant. Provide a surface walk-off mat/area at the entrance door. Provide rubber base. Ceiling. Exposed painted structure.
Plumbing	Provide electric water cooler(s) in proximity of public toilets/locker rooms.
HVAC	Provide a system per Chapter 3, "HVAC".
Fire Protection	Provide system per Chapter 3, "Fire Protection and Life Safety".
Power	Provide outlets per Chapter 3, "Electrical".
Lighting	Provide system per Chapter 3, "Electrical". Consider task lighting.
Communication	 CCTV. Provide at least one outlet, or as needed to cover the entrance. CATV/Internal Video. Consider a CATV outlet. PA/Audio. Provide a speaker. Telephone. Provide one line. Data. Provide an outlet. Security. None required.
Acoustics	No provisions required.
Casework/ Built-in Equipment	None.
Furnishings Fixtures & Equip. (FF&E)	Furniture must be durable, easy to clean, and moisture-resistant, if provided. Provide a means to display Installation and staff information.
User-provided Equipment	Provide CCTV cameras per the outlet count.
Special Req.	Provide an airlock at the main entrance. Exterior doors must have continuous or heavy-duty hinges. Provide a grated snow-trap for northern tier bases. Signage.
For use during project execution by the appropriate Service agency	
Occupancy	Staff. Customers.
Min. net m ² (ft ²)	

Table E-4 Austere Control Counter/Equipment Issue/Storage.

_ • · ·	
Description/ Usage Ceiling Ht.	The control counter is often referred to as the front desk or reception desk. It's the focal point of information exchange within the building and is the check-in location for patrons. Patrons must not be able to access other facility spaces without passing the control desk and checking in. Do not use check-in/counting methods that restrict rapid access/egress to/from the facility, such as a turnstile. Equipment such as towels and balls will be issued from the control desk. It must provide for direct supervision of the facility and greeting, informing, and directing patrons to their particular activity area. Additionally, the control desk serves as the focal point for safety and emergency situations. The staff access to the counter must permit access to the free weight and treadmill areas for emergency response. 9 ft. (2.74 m) minimum.
Finishes	Walls. Utilize a durable and scrubbable eggshell or satin finish, whichever has higher
	gloss, for painted surfaces.
	Floor. Sealed concrete, moisture and slip-resistant finish. Provide rubber base.
	Ceiling. Exposed painted structure.
Plumbing	None required.
HVAC	Provide a system per Chapter 3, "HVAC". Provide an emergency shut-off control per AT requirements.
Fire Protection	Provide system per Chapter 3, "Fire Protection and Life Safety".
Power	Provide power for all equipment per Chapter 3, "Electrical". Perform a power requirement survey as power requirements are extremely site- and locale-specific.
Lighting	Provide system per Chapter 3, "Electrical". Provide 30 ft. candles (300 Lux) of general ambient lighting. Provide fixed 50 ft. candles (500 Lux) task lighting at the control counter.
Communication	CCTV. All monitors must be viewable from this area.
	 CATV/Internal Video. None required. PA/Audio. Provide PA and audio system controls at the control counter for room-by-room and "all call" communication. Provide intercom capability as directed by installation. Provide a speaker. Telephone. Provide at least two general purpose phone lines Data. Data outlets must be provided for every piece of equipment identified as requiring data, plus a 25% spare capacity for flexibility. Pieces of equipment include, but are not limited to, computers, copier/printer/fax, and ID check system. Security. None
Acoustics	No provisions required.
Casework/ Built-in Equipment	Provide a 24-in- (600-mm-) deep counter with built-in base cabinets. Provide file drawers and storage drawers with a minimum of two lockable drawers for each POS. The counter must be dual height for standing transactions, seated office functions, and ABA customer service. Note that ABA-height counter must have knee-hole space on both sides of the counter. The counter must be a durable solid surface material such as concrete or solid surfacing material—laminate is not permitted. Provide a towel return drop opening in the counter top with space for a laundry cart below, if required by operations. Modesty panels and apron must be of durable materials. Consider supports such as steel angle braces for counters with knee-hole space. Consider providing wall cabinets. Storage must accommodate towels and small athletic equipment such as balls. Consider if clean towels will be provided by a service or if they will be in laundry carts and provide storage space accordingly. Provide PA controls. Consider providing an automatic external defibrillator (AED).

Furnishings Fixtures & Equip. (FF&E)	Chairs and stools.
User-provided Equipment	Desktop computer for administrative functions, CCTV monitors, and printers.
Special Req.	Attendants at the control desk must have direct line-of-sight visual control over the following, at minimum: the entry, free weight area, treadmill section of the cardiovascular area, and locker room entrance. Visual control over other key areas must be accommodated via LOS and/or CCTV and are identified in the individual functional data sheets.
F	For use during project execution by the appropriate Service agency
Occupancy	Staff. Customers.
Min. net m ² (ft ²)	

Table E-4 Austere Control Counter/Equipment Issue/Storage.

Table E-5 Austere F	Public Toilets
---------------------	----------------

Description/	These toilet rooms are used primarily by patrons and staff if no locker and shower
Usage	rooms are provided. They must be adjacent to the lobby and gymnasium. Provide
	unisex or separate male and female restrooms.
Min. Ceiling Ht.	9 ft. (2.74 m) minimum.
Finishes	Walls. Semi-gloss enamel painted, mold-resistant gypsum or ceramic tile wainscot.
	Floor. Sealed concrete or non-slip porcelain tile with dark-colored epoxy grout. Slope
	tile to drain.
	Ceiling. Exposed painted structure.
Plumbing	Provide water closets, urinals, and lavatories based on the applicable code for the
	calculated occupancy of the gymnasium. Provide wash-out stall urinals, recess-
	mounted so that top of lip is level with adjacent finished floor. Provide flush-valve wall-
	mounted water closets. Provide a floor drain.
HVAC	Provide a system per Chapter 3, "HVAC". Provide exhaust in accordance with ANSI/ASHRAE 62.1 requirements.
Fire Protection	Provide system per Chapter 3, "Fire Protection and Life Safety".
Power	Provide outlets per Chapter 3, "Electrical".
Lighting	Provide system per Chapter 3, "Electrical".
Communication	CCTV. None required.
Communication	CATV/Internal Video. None required.
	PA/Audio. Provide a speaker.
	Telephone. None required.
	Data. None required.
	Security. None required.
Acoustics	No special provisions required.
Casework/	Solid-surface countertop with either undermount or integral sink. For single-occupancy
Built-in	toilets, wall-hung lavatories without countertop are allowed.
Equipment	Solid plastic (HDPE) toilet and urinal partitions. Toilet accessories: toilet paper
	dispensers, paper towel dispenser, trash receptacle, robe hooks, grab bars, sanitary
	napkin disposal (female water closet stalls), seat cover dispensers, and soap
	dispensers. Mirror.
Furnishings	Ninoi. None.
Fixtures &	
Equip. (FF&E)	
User-provided	None.
Equipment	
Special Req.	
F	or use during project execution by the appropriate Service agency
Occupancy	Staff.
	Customers.
Min. net m ² (ft ²)	

Description/	This appear is far use of sustailal staff and includes man sink and stars as a set for
Description/ Usage	This space is for use of custodial staff and includes mop sink and storage space for cleaning equipment and supplies.
Min. Ceiling Ht.	9 ft. (2.74 m) minimum.
Finishes	Walls. Semi-gloss enamel painted, mold-resistant gypsum wallboard.
FILISHES	Floor. Sealed concrete.
Dhumhing	Ceiling. Not required, but where provided must be moisture-resistant and cleanable.
Plumbing	Provide a floor drain. Provide a mop sink and keyed hose bibb.
HVAC	Provide a system per Chapter 3, "HVAC".
Fire Protection	Provide system per Chapter 3, "Fire Protection and Life Safety".
Power	Provide outlets per Chapter 3, "Electrical".
Lighting	Provide system per Chapter 3, "Electrical".
Communication	CCTV. None required.
	CATV/Internal Video. None required.
	PA/Audio. None required.
	Telephone. None required.
	Data. None required.
	Security. None required.
Acoustics	No special provisions required.
Casework/	Provide shelving.
Built-in	
Equipment	
Furnishings	If required by installation, provide lockable cabinets for cleaning supplies.
Fixtures &	
Equip. (FF&E)	
User-provided Equipment	
Special Reg.	Locate in proximity of other areas with plumbing. This closet includes a floor mop sink
Special Req.	with hot and cold water and a hose connection, a floor drain, and storage for pails,
	mops, vacuums, and related cleaning supplies and equipment. Include a lockable door
	(which can be opened from the inside). Provide space for lockable cabinets for
	cleaning supplies, as required by installation. Provide exhaust ventilation directly to
	the outside.
F	or use during project execution by the appropriate Service agency
Occupancy	Staff.
	Customers.
Min. net m ² (ft ²)	
. ,	

 Table E-6
 Austere Janitor's Closet

Usage s	he administrative office provides space for the Director, Program Manager(s) and/or upport staff. This space may also be used for conference and copy room functions or staff.
Ceiling Ht. 9	ft. (2.74 m) minimum.
g F	Valls.Utilize a durable and scrubbable eggshell or satin finish, whichever has higherloss, for painted gypsum wall board.cloor.Sealed concrete with rubber base.Ceiling.Exposed painted structure.
Plumbing N	lone required.
HVAC P	Provide a system per Chapter 3, "HVAC".
Fire Protection P	Provide system per Chapter 3, "Fire Protection and Life Safety".
	Provide outlets per Chapter 3, "Electrical". Ensure an adequate number of circuits to ower all equipment.
Lighting P	Provide system per Chapter 3, "Electrical".
C P "? T D	 CTV. Provide monitoring capability when directed by the installation. CATV/Internal Video: One outlet required for office. PA/Audio: Provide a speaker. Provide controls in the office with room-by-room and all call" communication. Provide intercom capability as directed by installation. Telephone. Provide one line per staff plus one additional line for fax and copier. Data. Provide one outlet per staff plus one outlet for each printer, copier, scanner, etc. Gecurity. None required.
Acoustics N	lo provisions required.
Casework/ N Built-in Equipment	lone.
Fixtures & fo	Vorkstations—provide furniture for 64 ft. ² (6 m ²) workstation: desk chair and side chair or open offices. Consider task lighting and adequate space for filing and overhead torage.
User-provided C Equipment	Computers and other office equipment.
Requirements fit	Provide an interior window with blinds to accommodate visual supervision over the tness area and the control counter, where possible. Provide a vision panel, minimum 5 sq. ft. (0.46 sq. m.), in the door
For	use during project execution by the appropriate Service agency
	Staff. Customers.
Min. net m ² (ft ²)	

Table E-7 Austere Administrative Office

Table E-8	Austere	Classrooms
-----------	---------	------------

Description/ Usage	This OPTIONAL space is used for conducting meetings and training. This function may be incorporated into the Administrative Office area. When provided as a separate space, program for 25 persons at 750 SF (69.7 SM)
Ceiling Ht.	9 ft. (2.74 m) minimum.
Finishes	 Walls. Utilize a durable and scrubbable eggshell or satin finish, whichever has higher gloss, for painted gypsum wallboard. Floor. Sealed concrete with rubber base. Ceiling. Exposed painted structure.
Plumbing	No special provisions required.
HVAC	Provide a system per Chapter 3, "HVAC".
Fire Protection	Provide system per Chapter 3, "Fire Protection and Life Safety".
Power	Provide outlets per Chapter 3, "Electrical" and additional outlets necessary to operate portable and dedicated equipment.
Lighting	Provide system per Chapter 3, "Electrical".
Communication	 CCTV. Provide outlets as required for coverage. CATV/Internal Video. Provide one outlet. PA/Audio. Provide a speaker. Telephone. Provide one line. Data. Provide a minimum of one outlet. Security. None required.
Acoustics	No provisions required.
Casework/ Built-in Equipment	None.
Furnishings Fixtures & Equipment (FF&E)	Provide tables, chairs, and an AV cart, as required
User-provided Equipment	Provide CCTV cameras per the outlet count.
Special Requirements	Provide a vision panel, minimum 5 sq. ft. (0.46 sq. m.), in the door If space is provided
F	For use during project execution by the appropriate Service agency
Occupancy	Staff. Customers.
Min. net m ² (ft ²)	

Table E-9	Austere	Copy/Work	Room
-----------	---------	-----------	------

Description/	This OPTIONAL space is used as a staff workroom for copying, meetings, breaks, and
Usage	lunches and may be incorporated into the Administrative Office area.
Ceiling Ht.	9 ft. (2.74 m) minimum.
Finishes	Walls. Utilize a durable and scrubbable eggshell or satin finish, whichever has higher gloss, for painted gypsum wall board.
	Floor. Sealed concrete with rubber base.
D I I I	Ceiling. Exposed painted structure.
Plumbing	
HVAC	Provide a system per Chapter 3, "HVAC".
Fire Protection	Provide system per Chapter 3, "Fire Protection and Life Safety".
Power	Provide outlets per Chapter 3, "Electrical". Provide one additional outlet at counter height for convenience, if casework is provided. Provide additional outlets necessary to operate dedicated equipment.
Lighting	Provide system per Chapter 3, "Electrical".
Communication	 CCTV. None required. CATV/Internal Video. Consider providing one outlet. PA/Audio. Provide a speaker. Telephone. Provide one line. Data. Provide outlets as required for equipment. Security. None required.
Acoustics	No provisions required.
Casework/ Built-in Equipment	Solid-surface countertops, if casework is provided.
Furnishings Fixtures & Equipment (FF&E)	Table, chairs, microwave, coffee machine, and refrigerator, as required.
User-provided Equipment	Copier, fax machine, printers, and other office equipment as required.
Special Requirements	Provide a vision panel, minimum 5 sq. ft. (0.46 sq. m.), in the door, if space is provided
F	or use during project execution by the appropriate Service agency
Occupancy	Staff. Customers.
Min. net m ² (ft ²)	

Table E-10	Austere Gymnasium/Basketball/Voll	eyball Courts
------------	-----------------------------------	---------------

Description/	OPTIONAL space as approved by CNIC. Consider providing a covered outdoor
Usage	basketball/volleyball court. Court size must meet NCAA standards.
Ceiling Ht.	28 ft. (8.53 m) clear height to lowest overhead element.
Finishes	 Walls. Provide durable wall system up to 12 ft. (3.66 m) height, such as concrete masonry units (CMU) or concrete with heavy-duty epoxy. Above 12 ft. (3.66 m), use semi-gloss enamel. Floor. Synthetic multipurpose, resilient, athletic flooring. Flooring must meet "DIN" standards for the specified function per ACSM's <i>Health and Fitness Facility Standards and Guidelines</i>; however, where primary space use is basketball, minimum ball rebound must be 93%. Ceiling. Exposed, painted structure.
Plumbing	No plumbing fixtures in the gymnasium. Ensure access to nearby electric water coolers.
HVAC	Provide a system per Chapter 3, "HVAC". For ventilation rates, use rates for "Gym, stadium (play area)" from ANSI/ASHRAE 62.1. Use demand controlled ventilation or heat/enthalpy recovery when cost effective. Temperature operating range is 68 degrees F (20 degrees C) minimum, 78 degrees F (26 degrees C) maximum. Provide durable air grill covers and do not place air grills in line with basketball nets. Locate ductwork to avoid trapping balls.
Fire Protection	Provide system per Chapter 3, "Fire Protection and Life Safety". Provide protection for sprinkler heads, exit signs, manual pull stations, and other exposed components; minimize equipment that protrudes into activity space or safety zones near activity spaces, or install component equipment minimum 8 ft. (2.4 m) above finished floor (AFF) for safety considerations.
Power	Provide outlets per Chapter 3, "Electrical". Provide power for the scoreboard; shot clocks; and a high, wall-mounted clock. Provide power requirements for other functions such as retractable backboards, divider curtain. Locate power outlets along sidelines at center court.
Lighting	Provide system per Chapter 3, "Electrical". Metal halide or fluorescent high bay with high output lamps. Provide lighting levels for basketball in accordance with IESNA Class III adjustable up to Class II. Provide perimeter compact fluorescents multi-level switched for non-sport activities. Provide keyed light switches. Provide fixtures with wire cages or appropriate shatterproof luminaire. Do not locate fixtures directly above basketball backboards. Do not install high-pressure sodium lighting.
Communication	 CCTV. Provide at least one outlet in each divided space. CATV/Internal Video. None required, unless specified by installation. PA/Audio. Provide speakers with proper spacing. Telephone. Provide one line with internal two-way communication. Data. Provide data outlets in recessed floor boxes routed to scoreboard, centered under the anticipated scoring table location, but outside the court boundaries. Security. None required.
Acoustics	No provisions required.

Built-in co Equipment on Pr Ma Er Pr Pr Pr ba Pr ba	ovide retractable basketball nets/backboards at two per half court or six per full urt. Tournament courts only require 2 goals. Breakaway rims must be installed all goals. ovide volleyball built-in flush floor insert sleeves in each court. otor-operated, vertical-acting (roll-up), divider curtain with manual override. issure the motor is easily accessible for maintenance. ovide an electronic scoreboard that is visible to officials, players and spectators. ovide game lines on flooring for full- and half-court basketball and volleyball. ovide 6 ft. (1.83 m) high attached safety padding with bottom edge on top of floor se on all walls that can be impacted by a player. ovide one pair of 30-second timing clocks for the main court.
	e volleyball stanchions, net, standard protective pads, net antenna, as required.
	e wrestling mat, exercise mat, protective floor coverings with portable rolling
,	seating, scoring table, and chairs as required by installation.
User-provided CCTV Equipment	cameras per the outlet count.
(0. en mi • Pr be Pr un ard • Cc Cc de • Pr • Mi mi ter • Dc ba • Er Als	erior entrance doors into the gym must have vision panels, minimum 5 sq. ft. 46 sq. m.) each, and ensure visual access from the control counter to the gym trance. Where line of sight is not possible, CCTV monitoring of gym entrance ust be provided. ovide minimum 10 ft. (3.05 m) of unobstructed floor space as a safety zone tween the outer edge of the playing area and any feature or obstruction. ovide minimum 12 ft. (3.7 m) side to side and 18 ft. (5.5 m) end to end of obstructed floor space as a safety zone between the outer edge of the playing ea and any adjacent court playing area. onsider moisture control and prevention of condensation on floor surface. onsider under-floor ventilation requirements, under-slab vapor barrier, estimated w point occurrence, local water table, and local soil conditions. ovide exterior double doors with removable latch post for equipment access. tigate glare on the play and spectator areas. Any glass panels must be a nimum of 18 ft. (5.49 m) above finished floor and 0.5 in. (13 mm) thick, mpered, laminated safety glass. o not locate windows, doors, or other obstructions within 7 ft. (2.14 m) of all ckboard centerlines.
	during project execution by the appropriate Service agency
Spe	ners. ticipants. ectators.
Min. net m ² (ft ²)	

Description/ Usage	OPTIONAL space as approved by CNIC.
Ceiling Ht.	10 ft. (3.05 m) minimum.
Finishes	Walls. Utilize a durable and scrubbable eggshell or satin finish, whichever has higher gloss, for painted CMU or painted gypsum wall board.Floor. Sealed concrete with rubber base.
	Ceiling. None required.
Plumbing	None required.
HVAC	Provide a system per Chapter 3, "HVAC". In addition, provide 65 degrees F (18 degrees C) minimum, 85 degrees F (29 degrees C) maximum.
Fire Protection	Provide system per Chapter 3, "Fire Protection and Life Safety".
Power	Provide outlets per Chapter 3, "Electrical".
Lighting	Provide system per Chapter 3, "Electrical". Provide 20 ft. candles (200 Lux). Provide fixtures with wire cages or appropriate shatterproof luminaire.
Communication	CCTV. None required. CATV/Internal Video. None required. PA/Audio. None required. Telephone. None required. Data. None required. Security. None required.
Acoustics	No special provisions required.
Casework/	None.
Built-in Equipment	None.
Furnishings Fixtures & Equip. (FF&E)	Shelving and storage cabinets as required.
User-provided Equipment	None.
Special Req.	None.
F	or use during project execution by the appropriate Service agency
Occupancy	Staff. Customers.

Table E-11 Austere Gymnasium Storage/Support

Description/	This is typically one large room that is partitionable and can be used for large unit
Usage	physical training or for multiple smaller classes that require only minimal equipment. Activities/classes include aerobics, martial arts, yoga, etc.
Ceiling Ht.	10 ft. (3.05 m) minimum clear to lowest overhead feature.
Finishes	Walls. Utilize a durable and scrubbable eggshell or satin finish, whichever has higher gloss, for painted CMU. Painted, double-layer high impact gypsum board on studs is also acceptable.
	Floor. Synthetic multipurpose, resilient, athletic flooring. Flooring must meet "DIN" standards for the specified function per ACSM's <i>Health and Fitness Facility Standards and Guidelines</i> .
	Ceiling. Exposed painted structure.
Plumbing	None required. Provide access to electric water coolers.
HVAC	Provide a system per Chapter 3, "HVAC". For ventilation rates, use rates for "Health club/aerobics room" from ANSI/ASHRAE 62.1. Use demand controlled ventilation or heat/enthalpy recovery when cost effective. Temperature operating range is 68 degrees F (20 degrees C) minimum, 74 degrees F (23 degrees C) maximum.
Fire Protection	Provide system per Chapter 3, "Fire Protection and Life Safety".
Power	Provide outlets per Chapter 3, "Electrical". Provide power at TV mounting locations and for sound system.
Lighting	Provide system per Chapter 3, "Electrical". Provide 30 ft. candles (300 Lux) minimum at the floor. To address safety concerns, coordinate lighting design with equipment layout and ensure that equipment users, particularly those using horizontal benches, are not exposed to glare of direct/down lighting. Provide protection for all fixtures when appropriate for specific activity.
Communication	 CCTV. Provide at least one outlet in each divided space. CATV/Internal Video. Provide outlets for monitors coordinated with their location. PA/Audio. Provide speakers with proper spacing. Telephone. Provide one line with internal two-way communication. Data. Provide data outlets in the walls or in recessed floor boxes. Security. None required.
Acoustics	No provisions required.
Casework/ Built-in Equipment	Provide one acoustical operable partition. Partition must be recessed into an alcove. Provide 6 ft. (1.83 m) tall mirrors on at least two walls at a minimum of 18 in. (450 mm) above the floor. If required, provide infrastructure and speakers for sound system for each divided
	space. Provide wall- or ceiling-mounted TV brackets in each divided space as required. Consider providing personal effects storage, such as cubbies, for customers in the room. Consider providing an AED.
Furnishings Fixtures & Equip. (FF&E)	TVs. Provide other fitness equipment as needed: indoor cycling equipment, stair steps, exercise balls, small dumbbells, etc. If required, provide sound system with MP3 and auxiliary input capability.
User-provided Equipment	CCTV cameras per the outlet count.
Special Req.	Provide vision panel in the door, minimum 5 sq. ft. (0.46 sq. m.). Design the rooms to be rectangular to allow for flexibility in use. Consider providing storage room with a direct adjacency to store items such as mats, stair steps, wall padding, and other fitness equipment as required.

For use during project execution by the appropriate Service agency		
Occupancy	Staff.	
	Customers.	
Min. net m ² (ft ²)		

Table E-12 Austere Unit PT/Group Exercise Room

Table E-13 Austere Fitness Area

Description/ Usage	This area is typically the focal point of the facility. The area is divided into four sections: stretching/warm-up/cool-down, free/plate-loaded weights, selectorized (machine) equipment, and cardiovascular equipment. The stretching/warm-up/cool-down area is open space within the larger room. It can also serve as transition areas between the other sections. The cardiovascular equipment area can be located in one or multiple areas throughout the facility. The free/plate-loaded weights area includes dumbbells, plate racks and plate-loaded equipment, and benches. The selectorized (machine) equipment consists of pin-selected weight equipment. The cardiovascular equipment consists of items such as treadmills, stationary bikes, stair climbers, etc.
Ceiling Ht.	12 ft. (3.66 m) minimum to the lowest element. 14 ft. (4.27 m) is preferred.
Finishes	Walls. Utilize a durable and scrubbable eggshell or satin finish, whichever has higher gloss, for painted CMU. Provide high-impact wall guards up to 18 in. (450 mm) above finished floor in the free weight area.Floor. Use permanently adhered resilient athletic flooring consisting of dual duometer
	layers of natural and synthetic rubbers, calendared and vulcanized together. The top layer is a non-porous, slip resistant, textured surface; the bottom layer is a cushioned performance layer. In the stretching/warm-up/cool-down spaces, use ¼ in. (6 mm) thickness; in Cardio, Selectorized machine weights, and Free Weight Areas use 3/8 in. (9-10 mm) thickness.
	Impact and athletic flooring system cannot be accommodated by interlocking flooring tiles or movable furnishings such as mats.
	Ceiling. Exposed, painted structure.
Plumbing	Provide a minimum of two electric water coolers.
HVAC	Provide a system per Chapter 3, "HVAC". For ventilation rates, use rates for "Health club/weight rooms" from ANSI/ASHRAE 62.1. Use demand controlled ventilation or heat/enthalpy recovery when cost effective. Temperature operating range is 68 degrees F (20 degrees C) minimum, 74 degrees F (23 degrees C) maximum. Provide high-volume, low-speed ceiling fans, with wall-mounted controls.
Fire Protection	Provide system per Chapter 3, "Fire Protection and Life Safety".
Power	Provide outlets per Chapter 3, Electrical". Free weight area: Provide outlets for wall- or ceiling-mounted television monitors. Selectorized equipment area: If a fitness tracking system will be provided, coordinate equipment outlets with the specific equipment selected. Provide flush-floor outlets for commercial-grade equipment in a grid pattern sized appropriately for equipment spacing and to accommodate fitness tracking systems. Provide outlets for
C	wall- or ceiling-mounted television monitors. Cardiovascular equipment area: Coordinate equipment outlets with the specific equipment selected. Provide flush-floor outlets for commercial-grade equipment in a grid pattern sized appropriately for equipment spacing and to accommodate fitness tracking systems. Provide dedicated circuits for all treadmills. Coordinate television monitor outlet locations with CATV outlet locations and the equipment selected: If cardiovascular equipment incorporates monitors, ensure outlets are located appropriately, and provide outlets for wall- or ceiling-mounted television monitors as necessary to ensure adequate viewing angles for all equipment.
Lighting	Provide system per Chapter 3, "Electrical". Provide 30 ft. candles (300 Lux) uniform lighting. To address safety concerns, coordinate lighting design with equipment layout

Table E-13 Austere Fitness Area

Communication	 CCTV. Provide outlets as needed for coverage. CATV/Internal Video. Provide outlets for wall or ceiling mounted television monitors throughout the fitness area. Mount at proper viewing height for cardiovascular exercise machines in that area, height as selected by fitness area designer. The quantity and location of the CATV outlets must be determined by the sports fitness facility designer and the Installation fitness program manager and must be coordinated with the equipment layout. Consider FM sound broadcast of video monitors. PA/Audio. Provide PA speakers as needed. Provide a separate audio system with speakers as needed for full coverage. Consider separate volume control and separate channels for individual activity areas. Telephone. None required. Data. Provide data outlets in recessed floor boxes in the cardiovascular and selectorized equipment areas and entertainment systems. Data to equipment for fitness tracking is optional. Security. None required.
Acoustics	No provisions required.
Casework/ Built-in Equipment	Provide 6 ft. (1.83 m) tall mirrors on at least two walls at a minimum of 18 in. (450 mm) above the floor. One of the two walls must be in the free weight area.
Furnishings Fixtures & Equip. (FF&E)	Fitness equipment must be commercial grade. Sample equipment lists for each area (cardiovascular, free weights, and selectorized) are provided in the Service documents listed in Chapter 3, "Furnishings and Equipment". Exercise mats, wall clocks, and trash containers. Provide self-serve equipment cleaning supply stations throughout that include disinfectant spray bottles and disposable or reusable towels (may be user provided). Provide AEDs in accordance with Service guidance.
User-provided Equipment	CCTV cameras per the outlet count.
Special Req.	If this space is provided on the second floor, ensure that the access is sized to accommodate the fitness equipment. The foundation/floor in this space must be designed to accommodate all live and dead loads associated with the equipment. Consider storage either within the room or with a direct adjacency to store items such as mats, spare equipment, punching bags, and other sports equipment. If doors are provided, include vision panels, minimum 5 sq. ft. (0.46 sq. m) each.
F	For use during project execution by the appropriate Service agency
Occupancy	Staff. Customers.
Min. net m ² (ft ²)	

Table E-14 Austere Men's and Women's Lockers/Dressing

Description/ Usage	Separate men's and women's locker/dressing rooms will be used by those participating in fitness/sports activities for changing, dressing, and securing personal effects. It is
	open and directly adjacent to the toilet/shower facilities. As such, moisture and humidity must be addressed in the locker/dressing rooms. Distribution of lockers for
	each gender are determined on a case-by-case basis.
Ceiling Ht.	10 ft. (3.05 m) minimum.
Finishes	Walls. Epoxy or semi-gloss enamel painted CMU or mold-resistant gypsum wallboard.
	Floor. Non-slip porcelain tile with dark-colored epoxy grout. Slope tile to drain
	Ceiling. Exposed painted structure.
Plumbing	Provide and locate floor drains as required to ensure proper drainage and no standing water on the floor (this is particularly important in facilities that include a pool). Consider providing an electric water cooler.
HVAC	Provide a HVAC system per Chapter 3, "HVAC" requirements. In addition, provide 70 degrees F (21 degrees C) minimum, 78 degrees F (26 degrees C) maximum. Provide for air flow from the dry side of this space (opposite the adjacent toilet/shower wet side) to the exhaust intakes in the wet area. Provide exhaust in accordance with ANSI/ASHRAE 62.1 requirements for "Locker Rooms" per hour. Use heat/enthalpy recovery when cost effective. Provide multi-speed ceiling fans with wall-mounted controls. Make-up air through lockers is combination of ventilation requirements for showers and toilets.
Fire Protection	Provide system per Chapter 3, "Fire Protection and Life Safety".
Power	Provide outlets per Chapter 3, "Electrical". Provide counter-height outlets at the vanity area. Provide power to the hair dryers identified in the built-in equipment.
Lighting	Provide system per Chapter 3, "Electrical". Lighting fixtures must have translucent, damp location, nonbreakable, protective covers. Minimize shadowing at face of lockers.
Communication	 CCTV. None required. CATV/Internal Video. Consider providing CATV outlets for wall or ceiling mounts. PA/Audio. Provide PA speakers as needed for full coverage. Consider providing speakers for the separate audio system. Provide an emergency call/alarm. Telephone. None required. Data. None required. Security. None required.
Acoustics	No special provisions required.
Casework/ Built-in Equipment	Provide solid plastic (HDPE) lockers and benches. Lockers must be a minimum of 15- in. wide by 24-in. deep (375 mm by 450 mm). Typically provide a mix of full- and half- sized Z-shaped lockers. However, consider the location's climate when determining the ratio of half- to full-sized lockers: Colder climates will require a higher percentage (or 100%) of full-sized lockers to accommodate bulkier cold weather gear. Steel lockers are not permitted. Provide minimum 16-in. (400-mm) wide integral (usually part of the locker system) benches. Mount lockers at a level above the floor to ensure operating hardware is easily reachable.
	Provide a full-height wall mirror.
Funciabinara	Consider providing a scale and a wall clock. Consider providing televisions.
Furnishings Fixtures & Equip. (FF&E)	
	Consider providing a blood pressure monitor.

For use during project execution by the appropriate Service agency		
Occupancy	Staff.	
	Customers.	
Min. net m ² (ft ²		

Table E-14 Austere Men's and Women's Lockers/Dressing

Table E-15 Austere M	Men's and	Women's Toilets
----------------------	-----------	-----------------

Description/ Usage	Separate men's and women's toilet facilities are open and directly adjacent to the corresponding gender's locker/dressing and shower areas.
Ceiling Ht.	9 ft. (2.74 m) minimum.
Finishes	 Walls. Ceramic tile wainscot with dark-colored epoxy grout on cementitious backer units at wet walls/fixture areas. Epoxy or semi-gloss painted, mold-resistant gypsum wallboard elsewhere. Floor. Non-slip porcelain tile with dark-colored epoxy grout. Slope tile to drain. Ceiling. Exposed painted structure.
Plumbing	Provide lavatories, urinals and water closets in quantities as appropriate for participant count and features included (multiple basketball courts, etc). Provide wash-out stall urinals, recess- mounted so that top of lip is level with adjacent finished floor. Provide flush-valve wall-mounted water closets. Provide proper drainage (i.e., floor drains and/or perimeter trench drains).
HVAC	Provide system per Chapter 3, "HVAC". In addition, provide 70 degrees F (21 degrees C) minimum, 78 degrees F (26 degrees C) maximum. Provide for air flow from the dry side (adjacent locker/dressing area) to the exhaust intakes in the wet (toilet/shower) area. Provide exhaust in accordance with ANSI/ASHRAE 62.1 requirements for "Toilets-Public".
Fire Protection	Provide system per Chapter 3, "Fire Protection and Life Safety".
Power	Provide outlets per Chapter 3, "Electrical". Provide GFCI outlets at lavatory at counter height.
Lighting	Provide system per Chapter 3, "Electrical". Lighting fixtures must have translucent, damp location, nonbreakable, protective covers with shatterproof lens. Provide lighting directly over lavatories and grooming counters and minimize reflection glare in the mirrors in the overall lighting design.
Communication	CCTV. None required. CATV/Internal Video. None required. PA/Audio. Provide a speaker. Provide an emergency call/alarm. Telephone. None required. Data. None required. Security. None required.
Acoustics	No special provisions required.
Casework/ Built-in Equipment	Solid-surface countertop supported at both ends and with the front edge supported by galvanized angle reinforcing. The sink may be either undermount or integral with the counter. Solid plastic (HDPE) toilet and urinal partitions secured at floor and ceiling. Toilet accessories: toilet paper dispensers, paper towel dispenser, trash receptacle, robe and towel hooks, grab bars, feminine hygiene receptacles in women's water closets, seat cover dispensers, and soap dispensers at lavatories. Provide wall-mounted shelves and full-width mirror at the lavatories. Provide a full-length mirror.
Furnishings Fixtures & Equip. (FF&E)	
User-provided Equipment	
Special Req.	Design entrances to prevent direct views into this area.
	For use during project execution by the appropriate Service agency
Occupancy	Staff. Customers.
Min. net m ² (ft ²)	

Table E-16 Austere Men's and Women's Showers.

Description	These concrete male and famale areas are directly ediscent to (and may be area to)
Description/ Usage	These separate male and female areas are directly adjacent to (and may be open to) the corresponding gender's locker/dressing and toilet areas and include private shower stalls. If the facility includes a pool, the pool entry/exit must be adjacent to this area. Shower compartment construction options include constructed separation walls, field-
	assembled pre-manufactured shower partitions and pre-manufactured solid surface shower compartments.
Ceiling Ht.	9 ft. (2.74 m) minimum.
Finishes	Walls. Full height ceramic tile with dark-colored epoxy grout on cementitious backer
	units.
	Floor. Non-slip porcelain tile with dark-colored epoxy grout. Slope tile to drain.
	Ceiling. Exposed painted structure.
Plumbing	Provide minimum 36-in- (900-mm-) wide private shower stalls for men and women.
. iaina ng	Provide a minimum of one floor drain at each shower stall and additional drains as
	needed to ensure proper drainage.
HVAC	Provide a system per Chapter 3, "HVAC". In addition, provide 70 degrees F (21
	degrees C) minimum, 78 degrees F (26 degrees C) maximum. Provide minimum
	exhaust in accordance with ANSI/ASHRAE 62.1 requirements for "Locker/dressing
	rooms". Provide for air flow from the dry side (adjacent locker/dressing area) to the
	exhaust intakes in the wet (shower) area. If constructed separation walls are used
	from floor to ceiling, locate stainless steel exhaust outlets in the ceiling of each space.
	Locate exhaust outlets in high and low locations within the room but outside of shower area – pull 2/3 of air from high location and 1/3 from low location.
Fire Protection	Provide system per Chapter 3, "Fire Protection and Life Safety".
Power	Provide outlets per Chapter 3, "Electrical".
Lighting	Provide system per Chapter 3, "Electrical". Provide 10 ft. candles (100 Lux) of general
gg	ambient lighting. Provide recessed fixtures with sealed lenses, rated for wet applications.
Communication	CCTV. None required.
	CATV/Internal Video. None required.
	PA/Audio. Provide a speaker. Provide an emergency call/alarm.
	Telephone. None required.
	Data. None required.
	Security. None required.
Acoustics	No special provisions required.
Casework/	Solid plastic (HDPE) shower partitions secured at floor and ceiling. Consider
Built-in	permanent walls between showers; see Finishes for wall finish.
Equipment	If the facility includes a pool, provide swim mats or tiles that are textured, anti-slip, self-
	draining and raise the walking surface above standing water.
Furnishings	
Fixtures &	
Equip. (FF&E) User-provided	
Equipment	
Special Req.	Design the space such as to not allow direct views from the public areas into the
epoolai itoqi	shower room areas.
For use durina p	roject execution by the appropriate Service agency
Occupancy	Staff.
	Customers.
Min. net m^2 (ft ²)	

Table E-17 Austere Laundry.

Description/	The laundry accommodates cleaning and drying of towels and uniforms. Some
Usage	Installations contract out towel laundry; however, there is still a requirement to provide
Cougo	laundry for uniforms. Locate adjacent to the control counter. It is preferred that the
	location be on an outside wall.
Ceiling Ht.	9 ft. (2.74 m) minimum.
Finishes	Walls. Utilize a durable and scrubbable eggshell or satin finish, whichever has higher
	gloss, for painted CMU or mold-resistant gypsum wallboard. Consider the impacts
	from carts and the movement of equipment-provide durable finishes, rub rails, and
	metal/high-impact plastic corner guards.
	Floor. Sealed concrete with rubber base.
	Ceiling. None or epoxy painted mold-resistant gypsum wallboard.
Plumbing	Provide hot and cold water and drain connections to each washer (or washer extractor)
-	and one laundry sink. Provide floor drains.
	Provide connections to an ice machine and utility sink, if provided and provide a
	separate floor drain.
HVAC	Provide a system per Chapter 3, "HVAC". Provide ventilation in accordance with
	ANSI/ASHRAE 62.1 requirements for "Laundry Rooms, Central" per hour. Provide
	separate vents to the outside for the dryers (or tumblers).
Fire Protection	Provide system per Chapter 3, "Fire Protection and Life Safety". Note requirement for
	one-hour rated construction and 45-minute-rated door with self-closer.
Power	Provide outlets per Chapter 3, "Electrical". Provide a dedicated circuit for each washer
	(or washer extractor) and for each dryer (or dryer tumbler). If hard-wired (non-plug
	connected), provide wall-mounted safety disconnect switch within sight of the
	equipment it controls.
Lighting	Provide system per Chapter 3, "Electrical". Provide 50 ft. candles (500 Lux) of general
0	ambient lighting.
Communication	CCTV. None required. CATV/Internal Video. None required.
	PA/Audio. Provide one speaker.
	Telephone. None required.
	Data. None required.
	Security. None required.
Acoustics	No provisions required.
Casework/	Large, high capacity commercial washers and dryers.
Built-in	
Equipment	
Furnishings	Provide storage shelves for laundry supplies.
Fixtures &	Laundry carts.
Equip. (FF&E)	New years
User-provided Equipment	None.
Special Req.	Provide easy access to rear of dryers (or tumblers) to allow maintenance and cleaning
opoolai Noqi	of vents (see HVAC).
	Provide space for storage of laundry carts.
	Coordinate door openings and dimensions with room layout and equipment sizes, e.g.,
	laundry carts, washers/extractors, dryers/tumblers, and ice machines.
For use during p	roject execution by the appropriate Service agency
Occupancy	Staff.
Min. net m ² (ft ²)	
. /	

CHAPTER 5 ACTIVITY FIELDS

5-1 INTRODUCTION AND PLANNING ISSUES.

Add the following:

The requirements for the activity fields in an austere environment are not addressed in this appendix however need to be considered and dealt with appropriately.